

A TOOLKIT FOR THE PERINATAL CARE OF WOMEN WITH SUBSTANCE USE DISORDERS

Developed with support from the March of Dimes Foundation, the New Hampshire Charitable Foundation, the Department of Obstetrics and Gynecology at Dartmouth Hitchcock Medical Center, and from the Dartmouth Collaboratory for Implementation Science



The following guidelines are intended only as a general educational resource for hospitals and clinicians, and are not intended to reflect or establish a standard of care or to replace individual clinician judgment and medical decision making for specific healthcare environments and patient situations.

This toolkit was initially developed in 2017 by a multidisciplinary group of obstetric, pediatric, neonatal, and addiction treatment clinicians, initially to assist front-line perinatal care providers improve the quality and safety of care provided to pregnant women with opioid use disorders in northern New England. Funding for toolkit development and testing was generously provided by the New England Chapter of the March of Dimes. Over the past several years the focus has changed from perinatal opioid use to polysubstance use, and content has been added including sections on methamphetamine, alcohol and tobacco.

This toolkit builds upon the work of many dedicated professionals across the northern New England region. It is designed to facilitate implementation of evidence-based practice, to optimize the care of this vulnerable population. Toolkit content is aligned with recent national guidelines published by the Alliance for Innovation in Maternal Health (AIM) Patient Safety Bundle for the Obstetric Care of Women with Opioid Use Disorder (2018), and the SAMHSA Clinical Guidance for the Perinatal Care of Women with Opioid Use Disorder (2018) Our aim is to accelerate the application, spread and sustainability of these guidelines, promote an evidence-based and contextually sensitive approach, and improve outcomes for both mothers and babies. We hope that its content will prove useful to you!

Feedback, questions, and suggestions are welcome and may be directed to the following individuals:

Daisy Goodman, CNM, DNP, MPH Project Coordinator Department of OB/GYN

DHMC

Phone: (603) 643-9300

daisy.j.goodman@hitchcock.org

Victoria A. Flanagan, RN, MS Director of Operations, NNEPQIN Perinatal Outreach Educator DHMC

Phone: (603) 653-6896

victoria.a.flanagan@hitchcock.org

Timothy J. Fisher, MD, MHCDS Medical Director, NNEPQIN Department of OB/GYN DHMC

timothy.j.fisher@hitchcock.org

- 1. Screening and Assessment
 - 1. Screening, Brief Intervention, and Referral to Treatment (SBIRT)
 - 2. Screening for Social Determinants of Health
 - 3. Screening for and Responding to Disclosure of Intimate Partner Violence
 - 4. Screening for Co-Occurring Psychiatric Disorders

2. Tools by Substance

- 1. Opioids
- 2. Marijuana
- 3. Alcohol
- 4. Tobacco
- 5. Stimulants
- 6. Polysubstance Use
- 7. Synthetic Cathinones ("Bath Salts")

3. Tools to Support Patient Needs

- 1. Breastfeeding
- 2. Infectious Diseases
- 3. Plans of Safe Care
- 4. Postpartum Care

4. Best Practice Implementation & Quality Improvement

- 1. Assessing the Quality of Care
- 2. Implementation Support for Perinatal SUD Care Management
- 3. Perinatal Substance Use Disorder Projects and Programs
- 4. Perinatal Opioid Use Learning Collaborative-Data Collection Materials

5. Other Learning Opportunities for Providers

- 1. <u>Perinatal Substance Exposure Task Force of the NH Governor's Commission on Alcohol and Other</u>
 Drugs
- 2. Center for Addiction Recovery in Pregnancy and Parenting and Provider to Provider Q&A service

6. Additional References



SECTION 1: SCREENING AND ASSESSMENT

Section 1: Screening and Assessment

The Northern New England Perinatal Quality Improvement Network (NNEPQIN) promotes the recommendations of organizations like the World Health Organization, the American College of Obstetricians and Gynecologists, the American Society of Addiction Medicine, and the American College of Nurse Midwives to screen all pregnant patients for use of alcohol, Choo, R. E., Huestis, M. A., Schroeder, J. R., Shin, A. S., & Jones, H. E. (2004). Neonatal abstinence syndrome in methadone-exposed infants is altered by level of prenatal tobacco exposure. Drug and alcohol dependence, 75(3), 253-260., and other substances at entry to maternity care, during the third trimester and at delivery. Screening should be conducted using a validated instrument, and a screening, brief intervention, and referral for treatment (SBIRT) framework. This section provides an overview of the SBIRT framework along with examples of validated screening tools and other helpful templates.

In addition, this section references resources to screen for other social determinants, including intimate partner violence. Identifying other needs and linking pregnant patients with substance use disorder (SUD) to available resources can enhance overall care and improve outcomes.

- 1. <u>Screening, Brief Intervention, and Referral to Treatment (SBIRT)</u>
 - 1.1. <u>Provider Materials</u>
 - 1.1.1. <u>Brief Negotiated Interview (BNI) During Pregnancy</u>
 - 1.1.2. <u>Coding and Billing for Substance-Related Services</u>
 - 1.1.3. NH SBIRT Implementation Playbook for Perinatal Providers
 - 1.1.4. <u>Boston University BNI and Example Screening Tool</u>
 - 1.1.5. BNI Training Video
 - 1.1.6. <u>American Society of Addiction Medicine (ASAM) Levels of Care</u>
 - 1.1.7. <u>Consent to Share Information with Treatment Providers</u>
 - 1.2. Patient Materials
 - 1.2.1. Sample Patient Orientation Letter
 - 1.2.2. State and Local Treatment Resources Template
- 2. Screening for Social Determinants of Health
 - 2.1. Provider Materials
 - 2.1.1. PRAPARE
 - 2.1.2. Screening Technical Assistance and Resource (STAR) Center Toolkits
- 3. Screening for and Responding to Disclosure of Intimate Partner Violence
 - 3.1. <u>Provider Materials</u>
 - 3.1.1. Partner Violence Screen (PVS)
 - 3.1.2. Woman Abuse Screening Tool (WAST)
 - 3.1.3. ICD Diagnosis Codes
 - 3.1.4. <u>Mental Health and Substance Use Coercion Surveys-Report from the National Center on Domestic Violence, Trauma & Mental Health and the National Domestic Violence Hotline</u>
 - 3.1.5. <u>CDC Intimate Partner Violence and Sexual Violence Victimization Assessment Instruments for Use in Healthcare Settings</u>
 - 3.1.6. IPVHealth.Org
- 4. Screening for Co-Occurring Psychiatric Disorders
 - 4.1. Provider Materials
 - 4.1.1. Massachusetts Child Psychiatry Access Project (MCPAP) Toolkit
 - 4.1.2. Learning Collaborative Session- Treatment of Co-Occurring Mental Health Disorders
 - 4.1.3. MGH Women's Mental Health Program
 - 4.1.4. <u>MotherToBaby</u>
 - 4.1.5. Primary Care Posttraumatic Stress Disorder (PTSD) Screener

- 4.1.6. PHQ-9 Patient Depression Questionnaire
- 4.1.7. GAD-7 Generalized Anxiety Disorder 7-Item Scale
- 4.1.8. Center for Epidemiologic Studies Depression Scale (CES-D)

4.2. Patient Materials

- 4.2.1. Postpartum Depression and Anxiety Handout
- 4.2.2. <u>Information on Postpartum Depression</u>
- 4.2.3. <u>Postpartum Support International</u>
- 4.2.4. Mental Health Self-Care Guides for Reproductive Mental Disorders

Screening, Brief Intervention, and Referral to Treatment (SBIRT)

Note: This section is designed to be used as a companion to the <u>NNEPQIN guideline</u>: Screening for Alcohol, Tobacco & Drug Use During Pregnancy

Prevention, identification, and reduction of alcohol, tobacco, and drug use during pregnancy and the postpartum period are critical to support the health and wellbeing of women and their infants. Universal screening for drug and alcohol use is an essential first step in identifying women with harmful substance use or use disorders, and linking them with services at the appropriate level of care. (World Health Organization [WHO], 2014; Patrick and Schiff, 2017; American College of Obstetricians and Gynecologists [ACOG], 2017; American Society of Addiction Medicine [ASAM], 2016; American College of Nurse Midwives [ASCNM], 2004). Screening should always include illicit drug, tobacco, and alcohol use.

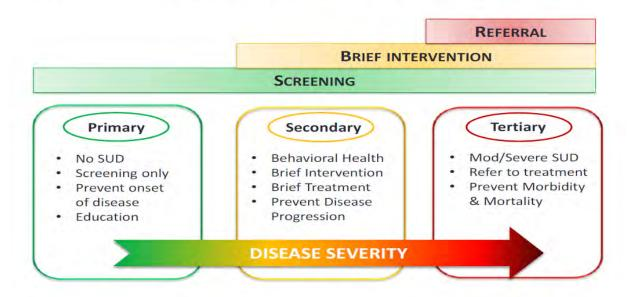
Perinatal substance use exists across all sociodemographic groups. (National Survey on Drug Use and Health, 2015) NNEPQIN recommends a population based approach, in which all pregnant women are screened at entry to maternity care and again in the third trimester and at delivery. It is the responsibility of all maternity care providers to ensure that women who are at increased risk for perinatal substance use have access to follow up assessment, intervention, and are linked to services. A number of screening tools have been validated for use during pregnancy:

- Substance Use Risk Profile
- Alcohol Use Disorders Identification Test-Concise (AUDIT-C)
- Car, Relax, Alone, Forget, Friends, Trouble (CRAFFT for women under age 26)
- Alcohol, Smoking and Substance Involvement Screening Test (ASSIST)
- Parents, Partner, Past, and Present (4 Ps) Plus

(Bush, et al, 1998; Chang, et al 2011; Chasnoff, et al, 2005; Hotham, et al, 2013; Yonkers, et al, 2011)

NNEPQIN along with other national organizations recommends universal screening for drug and alcohol use at the initiation of prenatal care, using validated instrument(s) and a screening, brief intervention, referral for treatment (SBIRT) framework (Guidelines for Screening for Alcohol, Tobacco, and Drug Use During Pregnancy, 2017). The aim of population based screening is to identify women engaged in harmful use of drugs or alcohol, to provide support, arrange follow up, and make appropriate referrals as indicated by the level of need. The SBIRT approach is specifically recommended in <u>Clinical Guidance for the Treatment of Pregnant and Parenting Women with Opioid Use Disorder and their Infants</u> (SAMHSA, 2018).

Universal screening and layered follow-up in the maternity care context



SBIRT PROCESS: SCREENING

- All pregnant women should be screened using a validated instrument.
- All pregnant women should be informed about the health system's policy on prenatal drug, tobacco, and alcohol use at the first prenatal encounter, as part of their orientation to the practice (see example patient letter 1.2.1 under Patient Resources)
- Screening for substance use should be conducted while a woman is alone or accompanied only by young children
- Creating space for confidential screening allows providers to ask questions about other sensitive topics such as their reproductive health history, and to safely screen women for domestic violence
 - If a woman cannot be confidentially screened, screening should be deferred
- Timing of screening
 - Screening should be done at initiation of prenatal care, and repeated in the third trimester
 - Screening should also be repeated on admission for delivery
- A number of substance use screening tools have been validated for use during pregnancy. The best tool is the one which is easy to use in a given context
- A positive screen does not equate to a diagnosis of a substance use disorder, but rather to the need for further exploration about risk of substance exposure during pregnancy

SBIRT PROCESS: BRIEF INTERVENTION

A positive screen indicates the presence of at-risk substance use at some point, but does not necessarily identify current substance use or risk to the mother or fetus. For example, a woman might screen positive for moderate alcohol use prior to pregnancy, but has since discontinued drinking. However, a positive screen should always be followed up with a discussion about current and anticipated future risk.

- Pregnant women who screen positive for prenatal drug or alcohol use should meet with an obstetric provider for brief intervention and a discussion about follow up. When indicated, a referral should be made to the appropriate level of care (see decision tree, below).
- If a woman has discontinued substance use due to pregnancy, brief advice is indicated to congratulate her, and to advise against returning to risky use during pregnancy and after the baby is born.
- In providing a brief intervention, providers should strive to use evidence based approaches such as the Brief Negotiated Interview described below, but do not require extensive training in Motivational Interviewing skills.

- The obstetric provider performing the brief intervention will provide information to a woman about and document discussion regarding:
 - o Potential harm of identified substance(s) to the fetus and newborn
 - Discuss specific risks of identified substances used with breastfeeding and parenting (e.g., sleepiness increasing risk for unsafe sleep, Sudden Infant Death Syndrome (SIDS), not able to attend fully to baby's needs)
 - o Explore indication for and acceptance of follow up care, including referral to Behavioral Health or Addiction Medicine specialist
 - Review institutional policy regarding urine toxicology testing during pregnancy and upon admission for labor
 - o Review institutional policy regarding collection of urine, umbilical cord, and/or meconium for drug of abuse screening for the newborn
 - o Advise patient regarding Federal and State requirements for mandated reporting and development of a Plan of Safe Care for newborns who have been exposed to substances
 - o Offer referral to case management/social worker if available at institution

SBIRT PROCESS: REFERRAL TO TREATMENT

Intensity of use, availability of treatment options, and conflicting responsibilities and preferences are critical factors in determining the appropriate level of care for a pregnant woman in need of treatment for substance use disorders. Most women are highly motivated to seek treatment during pregnancy, and a shared decision making approach is essential to ensure that the treatment plan developed is feasible and acceptable. Maternity care practices should maintain a list of substance use treatment providers who accept a variety of insurance types. A simple algorithm (below) outlines key steps in this discussion. Follow up assessments are listed in Section 1 of this toolkit. Readers are encouraged to review <u>Factsheet 2</u> of <u>Clinical Guidance for the Treatment of Pregnant and Parenting Women with Opioid Use Disorder and their Infants</u> (SAMHSA, 2018, pp25-33) for supporting evidence and clinical considerations relevant to this discussion.

Treatment for substance use disorders are available at different levels of intensity and duration. Access to treatment specific for pregnant women varies widely by region. Some programs do not have specific programming for pregnant women, and many do not allow children to accompany their mothers.

Medication Assisted Treatment (MAT)

Medications used to help with withdrawal symptoms, cravings and to prevent the use of alcohol, tobacco, opioids, and other drugs. These medications may be prescribed in combination with counseling services.

Detoxification*

Outpatient: Symptoms of withdrawal may be managed in an outpatient setting if an individuals' withdrawal symptoms are not life threatening and supports are available to help manage their symptoms without the need of a supervised setting. Withdrawal symptoms are managed by medical staff with medications prescribed as needed.

Residential (non-hospital): Symptoms of withdrawal may be managed in a residential, non-hospital setting if an individuals' withdrawal symptoms are not life threatening but a supervised setting is needed to control their access to alcohol and other drugs. Individuals must be cleared medically to seek care in a residential setting due to medical staff not being available on site. Staff may hold prescribed medication and observe self-administration.

Inpatient: Symptoms of withdrawal may be managed in an inpatient, hospital setting if an individuals' withdrawal symptoms require 24 hour inpatient care. Medical staff monitor withdrawal symptoms and medications are used to manage symptoms.

*Source: New Hampshire Bureau of Drug and Alcohol Services

Intensive outpatient programs (IOP)

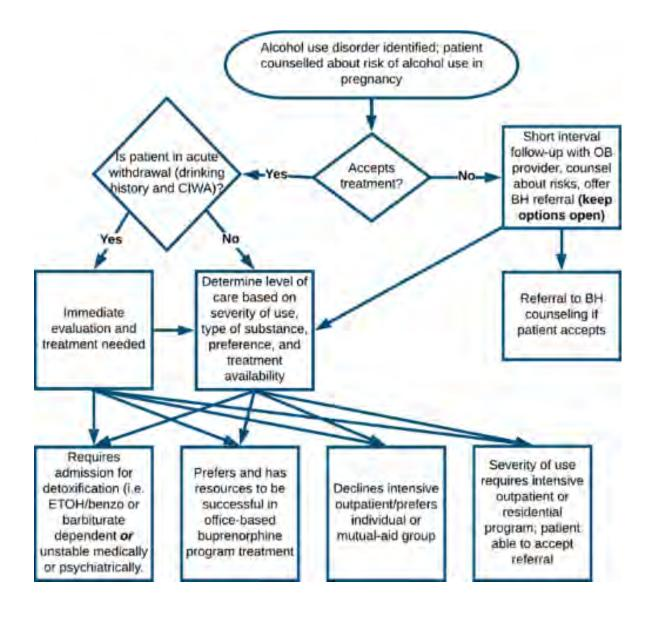
This service may involve structured individual, group, and family counseling, education, case management, and psychiatric services. Services for adults are provided at least nine hours per week and services for adolescents are provided at least six hours per week.

Residential Services

Onsite full-time programs for individuals who are unable to achieve their goals in their current environment. Services may involve structured individual, group, and family counseling, education, case management, and psychiatric services. The length of the program is based on the needs of the individual.

Algorithm for determining appropriate level of substance use care

(BH= Behavioral Health clinician; COWS: Clinical Opioid Withdrawal Scale; CIWA: Clinical Institute Withdrawal Scale for Alcohol)



DEVELOPING AN SBIRT PROCESS IN THE MATERNITY CARE CONTEXT

SBIRT implementation requires modification of existing clinic workflows. Each context is different. Incorporating SBIRT into the existing intake process for new obstetrics (OB) patients, which includes screening for other medical risks is recommended.

Brief description of a typical SBIRT implementation process

1. <u>SBIRT Preparation:</u>

- Review institutional policies and update as needed to include use of the SBIRT framework for prenatal patients
- Develop a plan for modifying workflow to incorporate screening
- Train appropriate staff for screening process
- Train appropriate staff in brief intervention techniques
- Identify follow up plan and key personnel when screening is positive
- Create a list of resources to support women in need of referrals for substance use
- Identify billing requirements and opportunities
- Develop patient information script or written materials about substance use screening and institutional policies on substance use

2. <u>Implementation:</u>

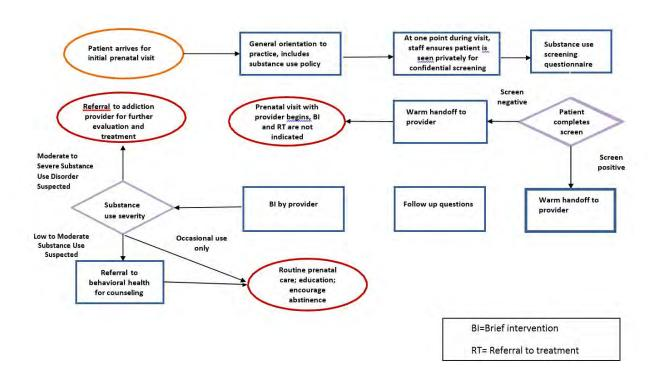
- Implement workflow modification to include confidential screening and response
- Provide information about institutional substance use policy as part of new patient orientation
- Screen using a validated questionnaire on paper, or the electronic equivalent
- Ensure a warm handoff occurs from staff performing screening to staff who will address positive screening results
- Implement Brief Negotiated Interview [BNI] algorithm following positive screening
- Develop a follow up plan when screening is positive
- Make referrals if needed
- Plan follow up at next visit

In the example below, screening is performed by a member of the nursing staff, and brief intervention is performed by an Advanced Practice Registered Nurse (APRN) or physician when indicated. This practice has identified both a target addiction treatment program and a behavioral health provider as resources for patients who need help with substance use. These resources may be available inside the practice or may need to be developed externally. Before implementing SBIRT it is essential to have a plan for referral to treatment when needed.

Guidance regarding follow up assessment after a pregnant woman discloses an opioid use disorder is discussed in <u>Factsheet 1</u> of the SAMHSA <u>Clinical Guidance</u> document (SAMHSA, 2018, pp 17-24)

An example of a clinic screening process using a validated questionnaire is depicted below. Additional resources for implementing SBIRT into clinical practice workflows is available from the Department of Family Medicine at Oregon Health Sciences University: http://www.sbirtoregon.org/sbirt-workflow/

Process Map for SBIRT at Initial OB Visit



1.1.1. BRIEF NEGOTIATED INTERVIEW (BNI) DURING PREGNANCY: MODIFIED FROM THE BNI-ART INSTITUTE BY CAITLIN BARTHELMES, MPH (USED WITH PERMISSION)

Brief Negotiated Interview (BNI) during pregnancy: Modified from the BNI-ART Institute by Caitlin Barthelmes, MPH (*Used with permission*)

1) BUILD RAPPORT & BRING IT UP	One health issue we discuss with all pregnant patients is alcohol and drug use. Having an honest conversation about these behaviors helps us provide you and your baby the best possible care. You don't have to answer any questions if you feel uncomfortable. Would it be okay to talk for a minute about alcohol/drugs?
2) Pros and Cons	People use alcohol and drugs for lots of reasons: Help me understand, through your eyes, what do you like about using [X]? What do you like less about using [X]? So, on the one hand [PROS], and on the other hand [CONS].
3) Information & FEEDBACK Elicit Provide Elicit	I have some information on risks of drinking and drug use during pregnancy. Would you mind if I shared them with you? (Refer to appropriate handouts/ cards as needed) There is no known amount of alcohol that is safe to drink during pregnancy or when trying to get pregnant. Drinking anything containing alcohol during pregnancy can cause Fetal Alcohol Spectrum Disorders ("FASDs"), which include physical problems, intellectual and behavioral disabilities. Use of drugs during pregnancy can also increase the risk for other pregnancy complications and health problems for your baby and behavioral and developmental problems in childhood. Use of drugs and alcohol while breastfeeding can also have negative effects on your baby. What are your thoughts on any of that?
4) READINESS RULER Reinforce positives Ask about lower #	This Readiness Ruler is like the Pain Scale we use in the hospital. On a scale from 1-10, with 1 being not ready at all and 10 being completely ready, how ready are you to make any kind of changes in your [X] use? You marked That's great. That means you are % ready to make a change. Why did you choose that number and not a lower one like a 1 or a 2?
5) ACTION PLAN Affirm ideas Write down steps	What are some steps you could take to reduce the things you don't like about using [X]? What ideas do you have to keep you and your baby healthy and safe? Those are great ideas! Is it okay for me to write down your plan, your own prescription for change, to keep with you as a reminder? What should I write down on here?
Offer appropriate resources. Thank patient	I have some additional resources that people sometimes find helpful; would you like to hear about them? Introduce the XXX team at Offer a warm handoff if possible. Offer handouts or brochures as appropriate. Thank you for talking with me today.

www.nnepqin.org/clinical-guidelines/

1.1.2. CODING AND BILLING FOR SUBSTANCE-RELATED SERVICES

SBIRT services are reimbursable under the Affordable Care Act. Routine screening using a validated screening tool can be billed as a preventative service. Screening followed by Brief Intervention is billed using the time-based codes described below.

1. SBIRT

- Routine screening without brief intervention: can be performed periodically, must reference use of a validated screening tool.
- Billing code: 96160
- If brief intervention is required, may bill for screening and brief intervention as "additional E&M (evaluation and management) code"
 - o if > 15 minute = 99408
 - o if > 30 minutes = 99409
- Must be face to face
- Include sufficient documentation to support time spent; reference the patient's willingness to change, and describe the plan formulated during the discussion
- Specify minutes of counseling provided

2. Tobacco Counseling


- Bill as "additional E&M code"
 - o If 3-10 minutes = 99406
 - o If > 10 minutes = 99407
- Must be face to face
- Include sufficient documentation to support time spent; reference the patient's willingness to change, and describe the plan formulated during the discussion
- Include tobacco-related diagnosis for visit (for example):
 - o Tobacco Use Disorder: F17.2

3. Billing for counseling related to substance use issues for obstetric patients

- Counseling must account for > 50% of total visit time
 - o D-H requires the number of minutes of counseling be specified
- Substance-related diagnosis must be included for visit (for example):
 - o Tobacco Use Disorder: F17.2
 - o Marijuana Use: F12.9
 - o Opioid Use Disorder: F11.2
- If occurring in context of routine OB care, may bill as "additional E&M code"
 - o If total visit lasted 10-14 minutes = 99212
 - o If total visit lasted 15-24 minutes = 99213
 - o If total visit lasted >=25 minutes = 99214

1.1.3 NH SBIRT IMPLEMENTATION PLAYBOOK FOR PROVIDERS

Provides a compendium of actions and/or strategies to support implementation of SBIRT in obstetric settings. The Playbook is organized by actions/strategies called "Plays" as they are meant to be put into action at the right time, in the right place, and in the right sequence of SBIRT implementation based on the unique context of each organization and site.



https://sbirtnh.org/wp-content/uploads/2019/02/ perinatal-playbookFINALdig-2.pdf

1.1.4. BOSTON UNIVERSITY BNI AND EXAMPLE SCREENING TOOL

The Brief Negotiated Interview (BNI) developed by the Boston University School of Public Health is a simple approach designed to help providers quickly explore a patient's motivation to change behavior, while eliciting action steps from the patient.



https://www.integration.samhsa.gov/clinicalpractice/sbirt/Briefnegotiated interview and active referral to treatm ent.pdf

1.1.5. BNI TRAINING VIDEO

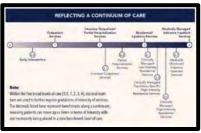
A virtual training, including examples of brief interventions for marijuana, alcohol, and opioid use during pregnancy (Acquavita, S.P. & Barker, A. (2017). Online Module to train healthcare providers in SBIRT with pregnant women [included with permission]).



http://cahsmedia2.uc.edu/host/PregnancyModule/story.html

1.1.6. AMERICAN SOCIETY OF ADDICTION MEDICINE (ASAM) LEVELS OF CARE

Additional information about the levels of care for the treatment of substance use disorders.



http://asamcontinuum.org/knowledgebase/ what-are-the-asam-levels-of-care/

1.1.7. CONSENT TO SHARE INFORMATION WITH TREATMENT PROVIDERS

Once a substance use disorder has been diagnosed and a patient is referred for treatment, consent to share information between members of the care team is essential. Additional federal rules protect the privacy and confidentiality of substance use treatment records. A summary of these rules and sample consent forms may be accessed from the Providers Clinical Support System (https://pcssnow.org/) and the American Osteopathic Academy of Addiction Medicine.



https://aoaam.org/resources/Documents/Clinical Tools/Sample Consent for release o.pdf

1.2. Patient Materials

1.2.1. SAMPLE PATIENT ORIENTATION LETTER

Congratulations!

Our team looks forward to supporting you through your pregnancy.

An important part of prenatal care is identifying any risks that might exist for you, your pregnancy, or your baby after birth. These might include medical conditions such as diabetes, asthma, depression, or other issues that make it hard to take care of yourself.

Substance use is one concern that could affect the care of you and your baby. Therefore, we ask all of our patients about the use of tobacco, alcohol, or drugs at the first prenatal visit and again in the third trimester.

Facts about substance use during pregnancy:

- Smoking cigarettes and other forms of tobacco may keep oxygen from flowing through the placenta, causing low birth weight and preterm birth
- Alcohol may cause birth defects and problems with brain development, known as "fetal alcohol spectrum disorders"
- Some drugs cause miscarriage, bleeding, or preterm labor
- Other drugs, especially opioids like heroin or oxycodone cause symptoms of withdrawal in newborn babies
- Marijuana may cause problems with learning and depression as children get older
- Drug and alcohol use may affect your ability to care for your newborn baby

Federal law requires healthcare providers to report to child protective services when a baby is born affected by drug or alcohol use. Please let us know if you have questions or concerns about any information shared here. If you are a smoker and have been unable to quit, please let us know if you would like a nicotine replacement while you are at our tobacco free campus. We are here to help.

Thank you for choosing to partner with us and including us in your pregnancy journey.

[Your Ob/Gyn Team]

1.2.2. STATE AND LOCAL TREATMENT RESOURCES TEMPLATE

(Name of Provider)

(Address)

(Contact phone number)

STATE TREATMENT RESOURCES

NH Treatment Locator: www.nhtreatment.org

VT Treatment Locator: http://www.healthvermont.gov/adap/treatment/opioids/index.aspx

ME Treatment Locator: http://www.maine.gov/dhhs/samhs/help/index.shtml

2-1-1 - 211 is New Hampshire's statewide, comprehensive, information and referral service. New Hampshire residents need **only dial 211** to be connected, at no cost, with trained Information and Referral Specialists who can provide them with the health and human service information they need to get help, give help or discover options.

NH Doorway - https://thedoorway.nh.gov/home - New Hampshire has 9 "Doorways" across the state through which people can ask for help for substance use- whether that be treatment, recovery, or local resources.

Plan of Safe Care (POSC) Materials (ask your provider if a POSC is right for you):

POSC (English), POSC (Spanish)

POSC Brochure (English), POSC Brochure (Spanish)

Note: A warm handoff is key when connecting patients to services. Providers should make referrals to the services and supports the patient may want and provide contact information. This may include medications for the treatment of opioid or alcohol use disorder, SUD treatment services, etc.

Below is a blank template that providers can fill out with local resources for the patient.

LOCAL TREATMENT PROVIDERS:

Office-based Buprenorphine Treatment Programs:		
Program Name:		
Contact:		
Program Name:		
Contact:		
Program Name		
Contact:		
Recovery Centers/Recovery Coaches:		
Program Name:		
Contact:		

Licensed Alcohol and Drug Counselors (LADC) Program Name: Contact: **Narcotics Anonymous:** Contact: Methadone Maintenance programs Program Name: Contact: Program Name: Contact:

Intensive Outpatient Program Program Name: Contact: Program Name: Contact: Residential Treatment Program (Program Accepts Pregnant Women) Program Name:

Contact:

2. Screening for Social Determinants of Health

"Health workers providing care for women with substance use disorders during pregnancy need to understand the complexity of the woman's social, mental and physical problems in order to provide appropriate advice and support throughout pregnancy and the postpartum period."

(World Health Organization, 2014)

The World Health Organization recommends that all pregnant women with opioid use disorders receive a full assessment for psychosocial needs which may create barriers to care. Ideally, this should be performed by a clinical social worker or other care management specialist. However, many practices do not have access to case management or other support services. A validated screening instrument for social determinants of health can be administered by any member of the care team; it is recommended in this context to help identify patient needs.

A statement by the American College of Obstetricians and Gynecologists, calling for integrating screening for social determinants of health in routine women's health care, can be accessed at: https://www.acog.org/Clinical-Guidance-and-Publications/Committee-Opinions/Committee-on-Health-Care-for-Underserved-Women/Importance-of-Social-Determinants-of-Health-and-Cultural-Awareness-in-the-Delivery-of-Reproductive

2.1. Provider Materials

2.1.1. PRAPARE

This toolkit was developed and is owned by the National Association of Community Health Centers (NACHC) in partnership with the Association of Asian Pacific Community Health Organization (AAPCHO), the Oregon Primary Care Association (OPCA), and the Institute for Alternative Futures (IAF). PRAPARE can be downloaded and used without charge.

Additional background on the <u>development</u> and <u>validation</u> of PRAPARE, as well as information on incorporating the tool in a variety of electronic health records systems is available from: http://nachc.org/research-and-data/prapare/ (PRAPARE is protected by copyright)



http://nachc.org/wpcontent/uploads/2016/09/PRAPARE One Pager Sept 2016.pdf

2.1.2. SCREENING TECHNICAL ASSISTANCE AND RESOURCE (STAR) CENTER TOOLKITS

The American Academy of Pediatrics' Screening Technical Assistance and Resource (STAR) Center offers various toolkits for screening for Social Determinants of Health. These resources are available without charge from:



https://www.aap.org/en-us/advocacy-andpolicy/aap-healthinitiatives/Screening/Pages/default.aspx

3. Screening for and Responding to Disclosure of Intimate Partner Violence

WHAT IS INTIMATE PARTNER VIOLENCE?

Intimate partner violence (IPV) is a preventable public health problem that affects millions of people regardless of age, economic status, race, religion, ethnicity, sexual orientation, or educational background. IPV is defined as a pattern of assaultive and coercive behaviors that may include inflicted physical injury, psychological abuse, sexual assault, progressive isolation, stalking, depravation of personal needs, intimidation, and threats. These behaviors are perpetrated by someone who is, was, or wishes to be involved in an intimate or dating relationship with an adult or adolescent, and are aimed at establishing control by one partner over the other.

Reproductive and sexual coercion and IPV are health issues that disproportionately affect women, although they affect people of all genders. Women are at significantly higher risk than men of experiencing IPV, of sustaining serious injuries, and being killed by an intimate partner. Human trafficking and substance use coercion are closely associated.

- Approximately 1 in 4 women have been physically and/or sexually assaulted by a current or former partner.
- Nearly half (45.9%) of women experiencing physical abuse in a relationship also disclose forced sex by their intimate partner. In a nationally representative sample, and 1 in 4 women reported lifetime coerced sex.
- Among women reporting coerced sex, more than one-third were 15 years old or younger at the time of their first coerced sexual experience.
- Childhood sexual trauma is strongly associated with adult substance use in women.

WHY DOES THIS BELONG IN HEALTHCARE?

IPV has serious implications for health and wellbeing of its survivors:

- Leading cause of female homicides and injury-related deaths during pregnancy
- Accounts for a significant proportion of injuries and emergency room visits for women
- May lead to lifelong consequences, including emotional trauma, lasting physical impairment, chronic health problems, and death.
- Women who have been victimized by an intimate partner and children raised in violent households are more likely to experience a wide array of physical and mental health conditions including headaches, gastrointestinal problems, depression, anxiety, sleep problems, post-traumatic stress disorder (PTSD), and substance use disorders.

There is a substantial body of research describing the dynamics and effects of IPV on health. Abusive and controlling behaviors range from sexual assault and forced sex, to more hidden forms of victimization that interfere with a partner's choices about sexual activities, contraception, safer sex practices, and pregnancy. IPV is often a barrier to accessing reproductive health care.

SCREENING FOR IPV:

- All women should be screened for interpersonal violence before, during, and after pregnancy.
 Although optimal timing of screening has not been determined, repeated screening is recommended.
- Creating space for confidential screening allows providers to safely ask questions about IPV and other sensitive topics such as reproductive health history, infectious disease history.
- When a woman cannot be confidentially screened, screening should be deferred

IF A PATIENT SCREENS POSITIVE, WHAT SHOULD I DO?

It is important to validate the patient's experience and to thank them for sharing this very personal information with you. Some helpful, scripted responses are included below. If a person declines an offer of resources, that's okay. It's important to validate their experience and to meet them where they are today.

- "I am glad you told me. We see many patients here with similar situations, and there are services in the area that can be of help. Can I give you some more information?"
- "Would you be interested in talking further about this with one of us [social worker, behavioral health clinician, domestic violence advocate] today?"

Always offer referral: Domestic violence advocacy programs are available 24/7. During clinic hours, they may be available to come to the clinic for a warm referral if the patient has time, so it's good to offer this whenever possible. This can also be planned for a future date as it may be safer for a person to come to a medical appointment than to make other arrangements.

If a person does not have time or is not sure about accepting a referral, provide them with local and/or national contact information. It's important that every clinic has this information readily available.

National Domestic Violence Hotline

1-800-799-SAFE (1-800-799-7233) (TTY) 1-800-787-3224

www.thehotline.org

For patients who screen negative: It's important to know why screening for IPV is necessary. Normalizing the discussion of IPV and providing reassurance that the practice is a safe place to disclose may encourage survivors who are afraid to disclose in the future. It may also help them counsel a friend or family member who is in an abusive relationship. Normalizing these conversations is valuable.

DOCUMENTATION FOLLOWING A POSITIVE SCREEN:

Provider notes, especially with objective findings related to trauma may be helpful evidence
in custody or divorce proceedings. However, including a diagnosis of adult physical abuse or
other documentation in your note can increase risk if the abusive partner has access to your
patient's electronic medical records.

3.1.1. PARTNER VIOLENCE SCREEN (PVS)

The 3 question PVS is a short screening tool for interpersonal violence that may be used as a follow up tool to screen a pregnant or parenting MIHP beneficiary. It may not be used in place of the Maternal Risk Identifier (MRI) or Infant Risk Identifier (IRI) which ask additional questions.

- 1. Have you been hit, kicked, punched, or otherwise hurt by someone within the past year? If so, by whom?
- 2. Do you feel safe in your current relationship?
- 3. Is there a partner from a previous relationship who is making you feel unsafe now?

Davis JW, Parks SN, Kaups KL, Bennink LD, Bilello JF. (2003). Victims of domestic violence on the trauma service: Unrecognized and underreported. Journal of Trauma, 54, 352-55.

If a woman answers the PVS screen affirmatively. Please pull the POC2 for Abuse/Violence.

3.1.2. WOMAN ABUSE SCREENING TOOL* (WAST)

1.	In general, how would you describe your relationship? □ a lot of tension □ some tension □ no tension
2.	Do you and your partner work out arguments with: ☐ great difficulty ☐ some difficulty ☐ no difficulty
3.	Do arguments ever result in you feeling down or bad about yourself? ☐ often ☐ sometimes ☐ never
4.	Do arguments ever result in hitting, kicking or pushing? ☐ often ☐ sometimes ☐ never
5.	Do you ever feel frightened by what your partner says or does? ☐ often ☐ sometimes ☐ never
6.	Has your partner ever abused you physically? □ often □ sometimes □ never
7.	Has your partner ever abused you emotionally? ☐ often ☐ sometimes ☐ never
8.	Has your partner ever abused you sexually? □ often □ sometimes □ never
	rce: Brown, J., Lent, B., Schmidt, G., & Sas, S. (2000). Application of the Woman Abuse Screening Tool (WAST) and WAST-short in family practice setting. <i>Journal of Family Practice, 49,</i> 896-903.

*Note this tool is validated

3.1.3. ICD DIAGNOSIS CODES


- 2018 ICD-10-CM Diagnosis Code T74.11XA: Adult physical abuse, confirmed, initial encounter
- 2018 ICD-10-CM Diagnosis Code Z91.410: Personal history of adult physical and sexual abuse
 - Some EHR systems have the option of hiding documentation to protect highly confidential information, this is recommended if available.

3.1.4. MENTAL HEALTH AND SUBSTANCE USE COERCION SURVEYS-REPORT FROM THE NATIONAL CENTER ON DOMESTIC VIOLENCE, TRAUMA & MENTAL HEALTH AND THE NATIONAL DOMESTIC VIOLENCE HOTLINE



http://www.nationalcenterdvtraumamh.org/wpcontent/uploads/2014/10/NCDVTMH_NDVH_ MHSUCoercionSurveyReport 2014-2.pdf

3.1.5. CDC INTIMATE PARTNER VIOLENCE AND SEXUAL VIOLENCE VICTIMIZATION ASSESSMENT INSTRUMENTS FOR USE IN HEALTHCARE SETTINGS



https://www.cdc.gov/violenceprevention/ pdf/ipv/ipvandsvscreening.pdf

3.1.6. IPVHEALTH.ORG

Contains various resources on IPV for healthcare providers from the National Resource Center on Domestic Violence



www.ipvhealth.org

4. Screening for Co-Occurring Psychiatric Conditions

All pregnant women with substance use disorders should be screened for depression and anxiety at the first and subsequent prenatal visits. Screening should be done with empathy, using validated screening instruments. Positive screens should be followed up by a healthcare provider to ensure that women receive follow-up care and, if needed, referral to behavioral health clinicians or psychiatry.

Healthcare professionals are encouraged to screen women for depression and anxiety and assist women to obtain further evaluation and/or treatment. Ideally all women with substance use disorders should receive a psychiatric evaluation to ensure that untreated psychiatric needs are met. However, access to behavioral health and psychiatry is often limited; therefore, initial screening and consultation can be accomplished in the obstetric or primary care setting. Healthcare providers should be sensitive to the prevalence of trauma history among women with substance use disorders, and care should be informed by the assumption that any woman is likely to have experienced sexual and/or physical violence in her lifetime.


Screening instruments for depression and anxiety which are valid for use during pregnancy and postpartum include the Patient Health Questionnaire (PHQ-9), the Center for Epidemiologic Studies Depression Scale (CES-D), the Edinburgh Postnatal Depression Scale (EPDS), and the Generalized Anxiety Disorders Scale (GAD-7). If post-traumatic stress disorder (PTSD) is suspected, the Abbreviated PCL-C is a brief, validated screening tool which can be used in the primary care setting (SAMHSA, 2017). The Mood Disorders Questionnaire (MDQ) is a brief screening tool to help clinicians differentiate symptoms of depression from bipolar affective disorder. Links to these non-proprietary screening tools are included below.

Maternity care providers who are comfortable treating uncomplicated depression, anxiety, and PTSD during pregnancy and postpartum should be aware of potential drug-drug interactions between methadone and antidepressant medications (SSRIs or tricyclics) (SAMHSA, 2018). Benzodiazepines are not indicated for the long term treatment of anxiety or PTSD symptoms, are associated with a neonatal benzodiazepine withdrawal syndrome, and may cause life-threatening respiratory depression for mothers when combined with opioids. Exposure to SSRIs for the treatment of co-occurring depression and anxiety disorders in addition to treatment with buprenorphine or methadone may increase symptoms of NAS/NOWs. However, not treating mental health disorders during pregnancy and postpartum can have serious consequences for both mother and baby, and therefore benefits often outweigh risks. Supporting evidence and clinical considerations regarding these decisions can be found in <u>Factsheet 5</u> of SAMHSA'S <u>Clinical Guidance for Treating Pregnant and Parenting Women with Opioid Use Disorder and their Infants</u> (SAMHSA, 2018, pp 42-44).

4.1.1 MASSACHUSETTS CHILD PSYCHIATRY ACCESS PROJECT (MCPAP) TOOLKIT

MCPAP provides a publicly available toolkit for assessment and management of uncomplicated perinatal mood disorders. Resources include:

- Scoring and follow up for Edinburgh Postnatal Depression Scale
- Key Clinical Considerations When Assessing the Mental Health of Pregnant and Postpartum Women
- Complications during Pregnancy and the Postpartum Period

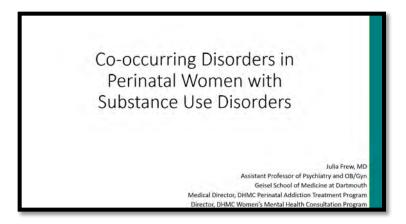


https://www.mcpapformoms.org/Docs/Adult%20Toolkit.pdf

4.1.2 LEARNING COLLABORATIVE SESSION ON TREATMENT OF CO-OCCURRING MENTAL HEALTH DISORDERS

Dr. Julia Frew, Assistant Professor, Geisel School of Medicine and Medical Director of the Dartmouth-Hitchcock Perinatal Addiction Treatment Program

May 11, 2017



https://dhvideo.webex.com/dhvideo/ldr.php?RCID= 41ad25307bbc0b6a3333885938808c22

4.1.3 MGH WOMEN'S MENTAL HEALTH PROGRAM



https://womensmentalhealth.org/


4.1.4 MOTHERTOBABY

Organization of Teratology Information Specialists. Useful info on psychiatric medications in pregnancy, including patient handouts



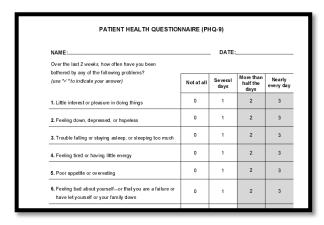
https://mothertobaby.org/

4.1.5 PRIMARY CARE POSTTRAUMATIC STRESS DISORDER (PTSD) SCREENER




https://www.integration.samhsa.gov/clinicalpractice/PC-PTSD.pdf

4.1.6 PHQ-9 PATIENT DEPRESSION QUESTIONNAIRE




https://www.uspreventiveservicestaskforce.org/Home/ GetFileByID/218

4.1.7 GAD-7 GENERALIZED ANXIETY DISORDER 7-ITEM SCALE



https://www.integration.samhsa.gov/clinical-practice/GAD708.19.08Cartwright.pdf

4.1.8 CENTER FOR EPIDEMIOLOGIC STUDIES DEPRESSION SCALE (CES-D)




http://www.chcr.brown.edu/pcoc/cesdscale.pdf

4.2 Patient Materials

4.2.1 POSTPARTUM DEPRESSION AND ANXIETY HANDOUT

American College of Nurse Midwives. Postpartum Depression. J Midwifery and Women's Health 2014; 58; 6



https://onlinelibrary.wiley.com/doi/epdf/ 10.1111/jmwh.12949

4.2.2 INFORMATION ON POSTPARTUM DEPRESSION

American College of Obstetricians and Gynecologists



https://www.acog.org/Patients/FAQs/ Postpartum-Depression

4.2.3 POSTPARTUM SUPPORT INTERNATIONAL



www.postpartum.net

4.2.4 MENTAL HEALTH SELF-CARE GUIDES FOR REPRODUCTIVE MENTAL DISORDERS

Cognitive Behavior Therapy



https://reproductivementalhealth.ca/ resources/self-care-guides



SECTION 2: TOOLS BY SUBSTANCE

Section 2: Tools by Substance

Treatment of a pregnant patient with a substance use disorder must be specialized to the substance(s) that the patient is misusing. This section provides information about perinatal SUD care by substance.

1. Opioids

- 1.1. Provider Materials
 - 1.1.1. AIM Perinatal Opioid Bundle
 - 1.1.2. Opioid Use Disorder Clinical Pathway
 - 1.1.3. Checklist Chart Template
 - 1.1.4. Facilitating Access to Naloxone and Sample Prescription
 - 1.1.5. Neonatal Abstinence Syndrome (NAS)
 - 1.1.6. Medication Assisted Treatment for Opioid Use Disorder Pocket Guide
- 1.2. Patient Materials
 - 1.2.1. Sample Letter #1 to Patient about NAS
 - 1.2.2. Sample Letter #2 to Patient about NAS
 - 1.2.3. NAS Pamphlet-Caring for your Newborn
 - 1.2.4. Opioid use and pregnancy
 - 1.2.5. Opioid use, labor, and childbirth
 - 1.2.6. Neonatal Abstinence link for parents from March of Dimes

2. Marijuana

- 2.1. Provider Materials
 - 2.1.1. Current Research from the National Institute on Drug Abuse
- 2.2. Patient Materials
 - 2.2.1. Risks of Marijuana Use during Pregnancy and Breastfeeding
 - 2.2.2. Today is For Me Campaign
 - 2.2.3. Cannabis/Marijuana and pregnancy

3. Alcohol

- 3.1. Provider Materials
 - 3.1.1. Addressing Fetal Alcohol Spectrum Disorders (FASD)
 - 3.1.2. National Organization on Fetal Alcohol Syndrome(NOFAS)
 - 3.1.3. Public Awareness Fact Sheet on FAS from NOFAS
 - 3.1.4. The Arc: Fetal Alcohol Spectrum Disorders Prevention Project
 - 3.1.5. <u>Substance Abuse and Mental Health Services Administration: Treatment Improvement Protocols</u>
 - 3.1.6. Evidence-based "Choices" curriculum for FASD prevention
- 3.2. Patient Materials
 - 3.2.1. Today is For Me
 - 3.2.2. Centers for Disease Control information and infographics
 - 3.2.3. March of Dimes
 - 3.2.4. National Organization on Fetal Alcohol Syndrome
 - 3.2.5. The Arc: Fetal Alcohol Spectrum Disorders Prevention Project

4. Tobacco

- 4.1. Provider Materials
 - 4.1.1. Quick Reference for tobacco counseling from Centers for Disease Control
 - 4.1.2. New Hampshire QUITWORKS
 - 4.1.3. Vermont 802quits
 - 4.1.4. Strategies for treating tobacco use for patients with other addictive disorders
 - 4.1.5. Information on prenatal tobacco risk
 - 4.1.6. No-cost virtual provider training on best practice for smoking cessation
- 4.2. Patient Materials
 - 4.2.1. Information on prenatal tobacco risk
 - 4.2.2. New Hampshire QUITnow
 - 4.2.3. Vermont 802quits
 - 4.2.4. EPA Smoke-Free Homes Community Action Toolkit
 - 4.2.5. EPA "smoke free home pledge" for families
 - 4.2.6. Patient education fact sheet from American College of Nurse Midwives (ACNM)
 - 4.2.7. Smoking during pregnancy fact sheet from March of Dimes
- 5. <u>Methamphetamines and Other Stimulants</u>
 - 5.1.1. Provider Materials
 - 5.1.2. Patient Materials
- 6. Polysubstance Use
 - 6.1. Patient Materials
 - 6.1.1. March of Dimes
- 7. Synthetic Cathinones ("Bath Salts")
 - 7.1. <u>Provider Materials</u>
 - 7.1.1. National Institute on Drug Abuse
 - 7.2. Patient Materials
 - 7.2.1. A Drug Called "Bath Salts" Brochure

1. Opioids

SCREENING AND DIAGNOSIS OF OPIOID USE DISORDER

Please see Section 1- Screening and Assessment for more detailed information about the screening process

1) CRITERIA FOR A PRESUMED DIAGNOSIS OF OPIOID USE DISORDER (OUD)

- Definition of Opioid Use Disorder: "A problematic pattern of opioid use leading to clinically significant impairment or distress, as manifested by at least two of the following, occurring within a 12-month period." (DSM-V)
- The following criteria are used to diagnose Opioid Use Disorder:

DSM-V DIAGNOSTIC CRITERIA	PRESENT/DATE	COMMENTS
Opioids are often taken in larger amounts or over a longer period than was intended.		
2. There is a persistent desire or unsuccessful efforts to cut down or control opioid use.		
3. A great deal of time is spent in activities		
necessary to obtain the opioid, use the opioid, or recover from its effects.		
4. Craving, or a strong desire or urge to use opioids.		
5. Recurrent opioid use resulting in a failure to fulfill major role obligations at work, school, or home.		
6. Continued opioid use despite having persistent or recurrent social or interpersonal problems caused or exacerbated by the effects of opioids.		
7. Important social, occupational, or recreational activities are given up or reduced because of opioid use.		
8. Recurrent opioid use in situations in which it is physically hazardous.		
9. Continued opioid use despite knowledge of having a persistent or recurrent physical or psychological problem that is likely to have been caused or exacerbated by the substance.		
10. Tolerance, as defined by either of the following:		
 a. A need for markedly increased amounts of opioids to achieve intoxication or desired effect. b. A markedly diminished effect with continued use of the same amount. 		
(This may also be true for those taking prescribed opioids, in which case this should not be considered diagnostic of opioid use disorder)		
11. Withdrawal, as manifested by either of the following: a. The characteristic opioid withdrawal		
syndrome (refer to Criteria A and B of the criteria set for opioid withdrawal).		
b. Opioids (or a closely related substance) are taken to relieve or avoid withdrawal symptoms (see above - this may also hold true for those taking prescribed opioids).		

The severity of Opioid Use Disorder can be estimated from this table, using the levels described below:

- Mild: Presence of 2-3 symptoms
- Moderate: Presence of 4-5 symptoms
- Severe: Presence of 6 or more symptoms

The clinical opioid withdrawal scale (COWS) may be used to measure severity of symptoms in patients who present in acute withdrawal from opioids. A copy of the COWS checklist can be downloaded here: https://www.drugabuse.gov/sites/default/files/files/files/ClinicalOpiateWithdrawalScale.pdf

2) Levels of care for the treatment of Opioid Use Disorders (OUD)

Pharmacotherapy for OUD is strongly recommended during pregnancy, due to high rates of relapse and poor outcomes when pharmacotherapy is not used (SAMHSA, 2018).

However, the decision to enter treatment for opioid use disorder is not an easy one for pregnant and parenting women, due to stigma and other potential consequences of disclosure. The 2018 SAMHSA *Clinical Guidance* states that "Pregnant women should receive counseling and education on the medical and social consequences of pharmacotherapy for OUD," noting that "owing to differing state, county, and local laws and regulations, there is no universal approach to assessing the social and legal consequences of legitimate pharmacotherapy for OUD or other substance use during pregnancy" (SAMHSA, 2018, p. 17). Providers counseling women about options should be knowledgeable about the regulatory environment in which their patients live.

SUPPORTING EVIDENCE AND EXPERT CLINICAL GUIDANCE FOR INITIATING AND MANAGING PHARMACOTHERAPY FOR OUD DURING PREGNANCY CAN BE FOUND IN FACTSHEETS 2-4 OF CLINICAL GUIDANCE FOR TREATMENT OF PREGNANT AND PARENTING WOMEN WITH OPIOID USE DISORDER AND THEIR INFANTS (SAMHSA, 2018, PP 25-41).

Treatment for opioid use disorders during pregnancy may occur at several levels of intensity and duration described below. Access to pregnancy-specific treatment varies widely by region. Some programs may not accept pregnant women, and many do not allow children to accompany their mothers.

Detoxification*

Outpatient: Symptoms of withdrawal may be managed in an outpatient setting if an individuals' withdrawal symptoms are not life threatening and supports are available to help manage their symptoms without the need of a supervised setting. Withdrawal symptoms are managed by medical staff with medications prescribed as needed.

Residential (non-hospital): Symptoms of withdrawal may be managed in a residential, non-hospital setting if an individuals' withdrawal symptoms are not life threatening but a supervised setting is needed to control their access to alcohol and other drugs. Individuals must be cleared medically to seek care in a residential setting due to medical staff not being available on site. Staff may hold prescribed medication and observe self-administration.

Inpatient: Symptoms of withdrawal may be managed in an inpatient, hospital setting if an individuals' withdrawal symptoms require 24 hour inpatient care. Medical staff monitor withdrawal symptoms and medications are used to manage symptoms.

*Source: New Hampshire Bureau of Drug and Alcohol Services

Medication Assisted Treatment

FDA approved medications for opioid use disorder are buprenorphine/naloxone, buprenorphine monotherapy, and extended-release injectable naltrexone. Physicians can complete training to be eligible for a waiver to prescribe buprenorphine for this purpose. Changes in Federal legislation also allows Nurse Practitioners, Physicians Assistants, Clinical Nurse Specialists, Certified Registered Nurse Anesthetists, and Certified Nurse Midwives to obtain a buprenorphine waiver.

Opioid Treatment Programs

Combines behavioral treatment with daily observed treatment with methadone. In the United States, methadone can only be provided for the treatment of addiction at Opioid Treatment Programs certified by the Substance Abuse and Mental Health Services Administration.

Intensive outpatient programs (IOP)

This service may involve structured individual, group, and family counseling, education, case management, and psychiatric services. Services for adults are provided at least nine hours per week and services for adolescents are provided at least six hours per week

Residential Services

Onsite full-time programs for individuals who are unable to achieve their goals in their current environment. Services may involve structured individual, group, and family counseling, education, case management, and psychiatric services. The length of the program is based on the needs of the individual.

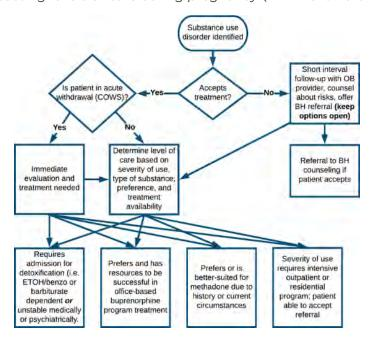
Additional information about levels of treatment for opioid use disorders may be obtained from:

- http://asamcontinuum.org/knowledgebase/what-are-the-asam-levels-of-care/
- https://www.samhsa.gov/medication-assisted-treatment/treatment/methadone
- https://www.samhsa.gov/medication-assisted-treatment/treatment/buprenorphine

Choosing the right level of care

The severity of a woman's use, availability of treatment, resources, and a woman's conflicting responsibilities and preferences are all factors which will determine the appropriate level of care for a pregnant woman in need of treatment for opioid use disorder. A shared decision making approach will improve the likelihood that the treatment plan will be acceptable to a woman (Friedrichs, et al, 2015; SAMHSA, 2018; WHO, 2014). Providers should be sensitive to the prevalence of trauma history among women with substance use disorders, which may influence what feels safe for a woman (Poole and Greaves, 2012). Most women are highly motivated to seek treatment during pregnancy (Boyd and Marcellus, 2009). The following simple algorithm outlines several key steps in this discussion.

Figure 1. Algorithm for discussing levels of care during pregnancy (BH= Behavioral Health clinician)



Consent to share information with Treatment Providers

Once OUD has been diagnosed and a patient referred or treatment started, consent to share information between members of the care team is essential. Additional federal rules protect the privacy and confidentiality of substance use treatment records.

A summary of these rules and a sample consent form may be accessed from PCSS-MAT and the American Osteopathic Academy of Addiction Medicine

https://aoaam.org/resources/Documents/Clinical%20Tools/Sample Consent for release o.pdf

Please see Additional References section for literature.

1.1. Provider Materials

1.1.1. AIM PERINATAL OPIOID BUNDLE



https://safehealthcareforeverywoman.org/wp-content/uploads/2017/11/Obstetric-Care-for-OUD-Bundle.pdf

The Alliance for Innovation in Maternal Health (AIM) is a coalition of over 30 organizations working toward reducing preventable maternal mortality and severe morbidity across the U.S. AIM is funded through the federal Health Resources and Services Administration and facilitated by the American College of Obstetricians and Gynecologists (ACOG). AIM 's multidisciplinary groups of national experts compile best practices around maternal health conditions and strategies for their implementation to form maternal safety bundles. Metrics for the AIM bundles assist facilities in the process of data driven quality improvement.

In 2017, AIM published the bundle "Obstetric care for women with opioid use disorder" followed by the development of web-based resources including clinical pathways. NNEPQIN has been a leading contributor to this AIM bundle, and we are proud to be an early adopter of the following AIM clinical pathway which is included in it.

1.1.2 OPIOID USE DISORDER CLINICAL PATHWAY

The OUD Clinical Pathway was developed by the Alliance for Innovation in Maternal Health (AIM) through a national multidisciplinary consensus process. The following pathway is intended to provide a guide for clinicians seeking to operationalize best practice in the care of pregnant people with substance use disorders.

ANTEPARTUM CARE (OUTPATIENT)

UPON ENTRY INTO CARE AND IDENTIFICATION OF SUBSTANCE USE IN PREGNANCY (SNUGGLE ME CHECKLISTS)

- Assess for signs and symptoms of acute withdrawal (Ohio MOMS F.1-F.9)
 - Early: agitation, anxiety, muscle aches, increased tearing, insomnia, runny nose, sweating, yawning
 - o Late: abdominal cramping, diarrhea, dilated pupils, goose flesh, nausea, vomiting
- Refer immediately to one of the following for treatment and/or stabilization depending on acuity:
 - o Emergency Room
 - o Obstetric ER/Triage
 - o Inpatient treatment center
- Screen for co-morbid psychiatric conditions
 - o If positive refer to Behavioral Health, unless this will be provided by treatment program

- Screen for co-morbid domestic violence
 - o If positive refer to domestic violence advocacy service
- Complete a detailed medical, surgical, obstetric, and prenatal history
- Provide a thorough physical examination
- Assess for other immediate psychosocial needs
- Obtain recommended lab testing in addition to routine prenatal labs (NNEPQIN checklist)
 - o HIV
 - o HepBsAg, anti-HBcore, HBsAb
 - Consider immunization as indicated
 - o HCV antibody
 - If positive draw HCV PCR, LFTs
 - o Serum creatinine
 - o Consider gamma-glutamyl transferase (GGT) if active alcohol use suspected
 - o Assess risk factors for tuberculosis and screen if indicated
 - o Urine toxicology with woman's consent.
 - Synthetic opioids (e.g., buprenorphine, fentanyl, oxycodone) may not be detected with standard drug test and may require more specific testing. Consult with individual lab
 - o Baseline EKG before starting methadone
- Perform dating ultrasound upon entry to care
- Determine appropriate level of care and arrange referrals to treatment when indicated and accepted by woman (Wright et al. Figure 1)
 - o Assess Risk (Ohio MOMS F.1-F.9)
 - o Refer for medically supervised inpatient detox if alcohol or benzo dependent
 - o If psychiatric or medical instability, refer for appropriate emergency psychiatric or medical care services.
- Give the woman information re. treatment provider/center contact (SAMHSA treatment directory)
- If woman is currently in a treatment program:
 - Obtain appropriate CFR42 Part 2 consent to communicate with treatment provider (<u>Legal Action Center sample consents</u>)
 - o Coordinate care with mental health/treatment provider or center
 - Women receiving treatment for chronic pain should have drug agreement in place with treatment provider
- Provide a "warm" handoff to treatment provider whenever possible
- Counsel woman on recommended substance use management, risks to pregnancy, fetus, infant and explore treatment options
 - o Recommended treatment for OUD during pregnancy is MAT with buprenorphine or methadone; explore options and arrange appropriate referrals.
 - o Recommended management of alcohol use during pregnancy is complete abstinence; explore options and arrange appropriate referrals as needed.
 - o Recommended management of marijuana use during pregnancy is abstinence; explore options.
- Counsel woman regarding risks of tobacco use and offer smoking cessation strategies
- Counsel woman on maternal/fetal/neonatal risks of polysubstance use (SAMHSA Factsheet #6)
- Check the woman's record in state Prescription Monitoring Program
- Be aware of pharmacologic interactions with Buprenorphine/Methadone (McCance-Katz et al, Table 2)

- Discuss Narcan rescue and offer prescription (Narcan toolkit)
- Assess need for bowel regimen for constipation
- Assess need for anti-emetics and antacids for hyperemesis/reflux
 - o Note: avoid Zofran for women on methadone to avoid prolonged QTc interval
- Consultation and Referral considerations may include, but are not limited to:
 - Social Work
 - o Case Management
 - o Maternal Fetal Medicine if medically complex
 - o Cardiology with prior history of pericarditis
 - o Infectious Disease if HIV positive
 - o Infectious Disease or Gastroenterology if HCV/HVB
 - o Dental
 - Dietary
- Schedule short interval follow up for prenatal care

FOLLOW-UP CARE

- Reassess and treat for opioid side effects
- Assess for changes in psychosocial and medical needs
- Ask about cravings, on-prescribed drug and alcohol use at every visit
- Provide continued tobacco cessation counseling and treatment for patient who smokes
- Periodically review PDMP for patient prescription history
- Repeat urine toxicology with consent when indicated
- More specific tests may need to be ordered to identify methadone, buprenorphine, fentanyl, other synthetics or alcohol metabolites. Consult individual lab for guidance.
- Document treatment coordination

SECOND AND THIRD TRIMESTER CARE

- Schedule and/or provide second trimester anatomy scan
- Schedule and/or provide third trimester growth scan
 - o Monitor growth with serial assessments as indicated
- Antenatal testing only if clinically indicated; e.g., IUGR. (Reddy et al, Box 1)
 - o If antenatal testing performed, reduce false positive NST and/or BPP by performing at least 4-6 hours after last treatment dose
- Repeat HIV, HCV, RPR, GC/CT in third trimester
 - o Repeat HBsAg if initial testing negative
- Verify and update MAT medication/dose/status with treatment provider/center prior to birth
 - Advise woman to bring buprenorphine to hospital admission for safe storage and dose verification
 - Discuss pain management options for labor and birth and assist woman in development of plan
 - Consider Anesthesiology consult for the woman with high anxiety, difficult IV access, or other co- existing medical issues pertinent to anesthesia
- Educate woman and support persons importance maternal participation in newborn care/safety, NAS/NOWS, breastfeeding
 - o Maternal participation in newborn care (Mommies Toolkit)
 - Options for Rooming in
 - Maternal participation in Eat, Sleep, Console (ESC tool)
 - Encourage skin-to-skin and breastfeeding (SAMHSA factsheet #11)
- Provide Patient/family education to include:
 - Hospital policies (SAMHSA Factsheet #7)

- NAS/NOWS assessment/management/length of stay
- Breastfeeding
- Maternal/newborn toxicology and reporting requirements
- Signs and symptoms of potential pregnancy complications
 - Preterm labor
 - Preterm premature rupture of membranes
 - o Importance of prenatal care
 - o Plan for fetal surveillance
 - o NAS/NOWS assessment/management/length of stay
 - o Maternal/newborn toxicology and reporting
 - o Parenting classes
- Consider prenatal consult appointment with pediatrician/neonatologist at delivering institution
- If delivering hospital is unable to care for infant with NAS/NOWS, discuss antenatal transfer of care versus neonatal transfer after delivery if treatment necessary
- Provide contraceptive counseling (SAMHSA Factsheet #7)
 - o If tubal ligation desired, sign federally required consent for Medicaid patients
 - o Offer post-placental IUD insertion or implant prior to discharge, if available at institution.

GENERAL CONSIDERATIONS OF METHADONE MAT IN PREGNANCY

- For women on methadone MAT prior to pregnancy, continue current dosing.
 - o May need increased dose in 3rd trimester to increase plasma volume.
- Patient/family education (MAT in pregnancy patient education)
 - o Risk and benefits of methadone treatment in pregnancy
 - o Daily visit requirement at treatment center
 - Insurance coverage and/or cost
 - o Incidence of NAS 50-66%
 - o Possible effects of newborn head circumference and white matter tracts
 - o Conflicting long-term studies on outcomes in children exposed in utero
- Initiation of methadone:
 - Start at 10-20 mg and titrate to eliminate withdrawal symptoms without producing intoxication.

GENERAL CONSIDERATIONS OF BUPRENORPHINE MAT IN PREGNANCY IF ON SUBOXONE PRIOR TO PREGNANCY CAN CONSIDER CONTINUING SUBOXONE DURING PREGNANCY

- In order to maintain plasma concentrations above 1ng/mL to prevent withdrawal symptoms, consider frequent dosing (3-4 times per day) (Caritis, S.N. et al)
- Patient/family education
 - o Risk and benefits of buprenorphine treatment in pregnancy
 - o Insurance coverage and/or cost
 - o Higher dropout rate than methadone (33% v. 18%) (MOTHER trial)
 - o Higher relapse rate
 - o Limited providers with prescription training and authority
 - o Use with caution with antiretrovirals, antiseizure, dexamethasone, and SSRI medications
- Initiation of buprenorphine:
 - o Note: Little data on appropriate way to initiate dosing during pregnancy
 - o Must be in moderate withdrawal
 - o Must be at least 12 hours since last dose of short-acting opioid
 - o Start with 2-4 mg and titrate for relief of withdrawal symptoms
- Consider possible "graduation" to monthly prescription as indicated

INPATIENT OBSTETRIC CARE

IF INITIAL CONTACT IS IN OBSTETRIC ED/TRIAGE OR L&D

- Refer to above "Upon entry into care and identification of substance use in pregnancy"
- Ohio Moms OB.5-OB.8
- NNEPQIN checklist
- Initiate clinical pathway for acute opiate withdrawal or elective induction to MAT
 - o ASAM buprenorphine course
 - ASAM Induction Protocol
 - ASAM Sample Inpatient Nursing Protocol
 - o <u>Miami Valley Protocol example</u>
- Consider acute withdrawal in the differential diagnosis of woman with intractable, nausea, vomiting, or abdominal pain
- Assess for signs and symptoms of placental abruption

ADMISSION FOR LABOR AND BIRTH

- When possible, confirm MAT medication and dose with addiction provider
 - o Note: Inpatient provider may legally prescribe buprenorphine and methadone to maintain the woman's treatment dose during hospitalization
- Continue buprenorphine/methadone at usual dosing (SAMHSA Factsheet #8)
 - Consider dividing total daily dose into every 6-8 hour dosing for maximal analgesic effects (ACOG Committee Opinion 711)
- Prescribe nicotine replacement as indicated
- Labs
 - o Routine labs for labor and birth
 - o Repeat HIV/Hepatitis screening if not repeated in third trimester
 - Urine drug test with consent
- Notify pediatric provider of admission for delivery and determine need for neonatal team at birth
- Consults
 - o Neonatology consult if not previously done
 - o Social work/Care management
 - o Anesthesiology
 - o Lactation
 - o If illicit substance use first disclosed at time of birth, consider consultation with addiction specialist or phone consultation with addiction specialist/center, or MFM.
- Offer immediate postpartum long-acting contraception as provided by facility (ACOG Committee Opinion #670)
- Involve the woman, social work, and pediatrics/neonatology to establish a <u>Plan of Safe Care</u>. (ACOG <u>District II Slides 31-32</u>)

PERIPARTUM PAIN MANAGEMENT (OHIO MOMS PAIN MANAGEMENT PROTOCOL)

- General Considerations: (Zhou Pain Management Presentation)
 - o Maintenance medication does not treat pain
 - o Women using MAT or with history of long term opioid exposure may require higher and more frequent dosing of narcotic medications for intrapartum and postpartum pain
 - Opioid dependent women have increased sensitivity to painful stimuli (hyperalgesia)
 - Opioids dependent women experience tolerance to opioid treatment for analgesia
 - Higher doses of full opioid agonists will be required to displace buprenorphine and provide analgesia

- Pharmacologic interactions
 - o Avoid partial agonist/antagonists in treating pain (i.e., nalbuphine or butorphanol)
- Neuraxial analgesia is preferred for cesarean birth or other procedures
 - o If general anesthesia is necessary, be aware of increased risk of airway compromise or drug interactions with concomitant use of stimulants

INTRAPARTUM (EXECUTIVE SUMMARY ON OPIOID USE IN PREGNANCY BOX 2)

- Educate L&D and postpartum staff on opioid pharmacology and appropriate pain control
- Provide continuous labor support during active labor
 - o 1:1 staffing
 - o Consider Doula services if available
- Avoid fetal scalp electrodes in women with HIV or HCV
- Recommend early labor neuraxial anesthesia with continuous dosing to provide pain relief for labor and birth
 - o Epidural analgesia using opioids (e.g. fentanyl) in usual labor doses may not be effective in opioid dependent patients.
 - o May be necessary to use higher doses of local anesthetics or nonopioid adjuvants such as clonidine
 - o If neuraxial anesthesia is not feasible or available, consider the following:
 - Nitrous oxide
 - Short acting opioids
 - Do not use nalbuphine or butorphanol for analgesia or pruritis as these can precipitate withdrawal
 - If withdrawal inadvertently precipitated, withdrawal symptoms can be reversed with full agonists or for those in treatment with buprenorphine a 2-4 mg dose (confirm with current ASAM buprenorphine recommendations/ course slides)

POSTPARTUM CARE (REDDY ET AL)

- Vaginal birth pain management
 - o Consider scheduled doses of NSAIDs and acetaminophen rather than prn dosing
 - Avoid acetaminophen with evidence of liver impairment
- Cesarean birth pain management may include the following:
 - o Intrathecal or epidural opioids for postpartum pain control
 - May not be fully effective requiring other options
 - Higher concentrations of local anesthetics or non-opioid adjuvants (e.g., clonidine) in epidural solutions
 - Consider PCA for additional coverage if needed but use PCA by demand only and patient monitored carefully for respiratory depression
 - o Intraoperative ketorolac when appropriate
 - o Scheduled Nonsteroidal anti-inflammatory drugs and acetaminophen
 - Avoid acetaminophen with evidence of liver impairment
 - Alternative pain management includes gabapentin, transversus abdominis plane (TAP) blocks, and IV Tylenol but further data needed
- When opioids used for complicated vaginal or cesarean birth:
 - o Monitor closely for over sedation.
 - If somnolent, decrease pain medication dose or consult the addiction treatment provider to adjust dose of MAT
 - o Provide close follow-up
 - o Prescribe limited quantities
 - o Taper rapidly transitioning for non-opioid options
 - o Consider avoiding triggering opioids with "high likeability" (e.g., oxycodone) and instead use oral morphine or hydrocodone.

POSTPARTUM SUPPORT

- If the woman desires to breast feed, provide lactation consultation and breast feeding support (SAMHSA Factsheet #11)
- Provide patient and family education to include:
 - o Caring for NAS babies <u>(Stronger Together video)</u> (NNEPQIN strongly urges patient education on the Eat, Sleep, Console Model, contact NNEPQIN for more information)
 - o Signs and symptoms of newborn withdrawal
 - o Comfort care measures
 - o Maternal care needs
 - o Signs and symptoms of postpartum depression
 - o When to notify a provider (obstetric and newborn)
- If on methadone, monitor for increased somnolence and contact treatment provider if dose decrease appears necessary.

DISCHARGE PLANNING (SAMHSA FACTSHEET #15)

- Avoid postpartum discontinuation of treatment due to increased relapse rates for SUD after delivery (NNEPQIN strongly urges the prescription of naloxone at discharge, please see the Opioids section of NNEPQIN toolkit)
- Coordinate hospital discharge with addiction treatment provider/center and release planned so treatment can continue after discharge without interruption
- Provide contraception counseling and determine contraception plan
 - o Offer option to receive postpartum LARC if not already provided
- Develop Plan of Safe Care
 - o Engage woman, care coordination, and pediatric/neonatal team to define plan of safe care.
- Determine discharge pain management plan
 - o Maximize NSAIDs and nonpharmacologic measures
 - o If opioids are required at discharge, prescribe only the quantity likely to be used
- Ensure that plan for postpartum MAT is in place
- Schedule for more frequent postpartum visits with first postpartum visit within 1-2 weeks.
- Safe storage of medications

POSTPARTUM CARE (OUTPATIENT)

CLOSE POSTPARTUM FOLLOW-UP WITH FREQUENT VISITS

- Rescreen and brief intervention for return to substance use (SAMHSA Factsheet #16)
- Provide postpartum depression screening
- Monitor for relapse
- Screen for intimate partner violence at 6 weeks and whenever indicated
- Provide smoking cessation reinforcement or continued cessation counseling as indicated.
- Consider providing support services for longer than the traditional 6-week postpartum period
- Assess resource needs at each visit and coordinate with case worker/social service providers
- Assist the woman in scheduling appointments for infectious disease management as indicated
- Facilitate transition for recovery-friendly primary care provider if not previously established
- If breast feeding, provide support
- Provide contraception and counsel on birth spacing if immediate postpartum LARC not used

1.1.3 CHECKLIST CHART TEMPLATE

The following checklist was developed by the NNEPQIN Perinatal SUD learning collaborative as a clinician prompt/handoff tool for the ambulatory setting.

Federal consent to share information with treatment provider HIV status HBsAg, HBcAb, HBsAb Hepatitis C antibody HCV viral load and genotype (if indicated) Hepatic Function Panel Serum Creatinine Institutional drug testing policy reviewed Plan of Safe Care introduced Behavioral Health Needs assessment / Care Management referral Risks of non-prescribed drugs and alcohol discussed Marijuana counseling Tobacco counseling/treatment Narcan discussed /offered Offer Hepatitis A or A/B vaccine THIRD TRIMESTER Repeat HIV, HBsAg, HCVAb, GC/CT Ultrasound (growth/fluid) Urine toxicology with confirmation, (consent required) Ethyl glucuronide/ethyl sulfate (alcohol metabolites) THIRD TRIMESTER EDUCATION Review Plan of Safe Care Review institutional drug testing policy NAS/newborn care Breastfeeding Pain management Family Planning	
HIV status HBsAg, HBcAb, HBsAb Hepatitis C antibody HCV viral load and genotype (if indicated) Hepatic Function Panel Serum Creatinine Institutional drug testing policy reviewed Plan of Safe Care introduced Behavioral Health Needs assessment / Care Management referral Risks of non-prescribed drugs and alcohol discussed Marijuana counseling Tobacco counseling/treatment Narcan discussed / offered Offer Hepatitis A or A/B vaccine THIRD TRIMESTER Repeat HIV, HBsAg, HCVAb, GC/CT Ultrasound (growth/fluid) Urine toxicology with confirmation, (consent required) Ethyl glucuronide/ethyl sulfate (alcohol metabolites) THIRD TRIMESTER EDUCATION Review Plan of Safe Care Review institutional drug testing policy NAS/newborn care Breastfeeding Pain management Family Planning	
HBsAg, HBcAb, HBsAb Hepatitis C antibody HCV viral load and genotype (if indicated) Hepatic Function Panel Serum Creatinine Institutional drug testing policy reviewed Plan of Safe Care introduced Behavioral Health Needs assessment / Care Management referral Risks of non-prescribed drugs and alcohol discussed Marijuana counseling Tobacco counseling/treatment Narcan discussed /offered Offer Hepatitis A or A/B vaccine THIRD TRIMESTER Repeat HIV, HBsAg, HCVAb, GC/CT Ultrasound (growth/fluid) Urine toxicology with confirmation, (consent required) Ethyl glucuronide/ethyl sulfate (alcohol metabolites) THIRD TRIMESTER EDUCATION Review Plan of Safe Care Review institutional drug testing policy NAS/newborn care Breastfeeding Pain management Family Planning	
Hepatitis C antibody HCV viral load and genotype (if indicated) Hepatic Function Panel Serum Creatinine Institutional drug testing policy reviewed Plan of Safe Care introduced Behavioral Health Needs assessment / Care Management referral Risks of non-prescribed drugs and alcohol discussed Marijuana counseling Tobacco counseling/treatment Narcan discussed / offered Offer Hepatitis A or A/B vaccine THIRD TRIMESTER Repeat HIV, HBsAg, HCVAb, GC/CT Ultrasound (growth/fluid) Urine toxicology with confirmation, (consent required) Ethyl glucuronide/ethyl sulfate (alcohol metabolites) THIRD TRIMESTER EDUCATION Review Plan of Safe Care Review institutional drug testing policy NAS/newborn care Breastfeeding Pain management Family Planning	
HCV viral load and genotype (if indicated) Hepatic Function Panel Serum Creatinine Institutional drug testing policy reviewed Plan of Safe Care introduced Behavioral Health Needs assessment / Care Management referral Risks of non-prescribed drugs and alcohol discussed Marijuana counseling Tobacco counseling/treatment Narcan discussed /offered Offer Hepatitis A or A/B vaccine THIRD TRIMESTER Repeat HIV, HBsAg, HCVAb, GC/CT Ultrasound (growth/fluid) Urine toxicology with confirmation, (consent required) Ethyl glucuronide/ethyl sulfate (alcohol metabolites) THIRD TRIMESTER EDUCATION Review Plan of Safe Care Review institutional drug testing policy NAS/newborn care Breastfeeding Pain management Family Planning	
Hepatic Function Panel Serum Creatinine Institutional drug testing policy reviewed Plan of Safe Care introduced Behavioral Health Needs assessment / Care Management referral Risks of non-prescribed drugs and alcohol discussed Marijuana counseling Tobacco counseling/treatment Narcan discussed / Offered Offer Hepatitis A or A/B vaccine THIRD TRIMESTER Repeat HIV, HBsAg, HCVAb, GC/CT Ultrasound (growth/fluid) Urine toxicology with confirmation, (consent required) Ethyl glucuronide/ethyl sulfate (alcohol metabolites) THIRD TRIMESTER EDUCATION Review Plan of Safe Care Review institutional drug testing policy NAS/newborn care Breastfeeding Pain management Family Planning	
Hepatic Function Panel Serum Creatinine Institutional drug testing policy reviewed Plan of Safe Care introduced Behavioral Health Needs assessment / Care Management referral Risks of non-prescribed drugs and alcohol discussed Marijuana counseling Tobacco counseling/treatment Narcan discussed /offered Offer Hepatitis A or A/B vaccine THIRD TRIMESTER Repeat HIV, HBsAg, HCVAb, GC/CT Ultrasound (growth/fluid) Urine toxicology with confirmation, (consent required) Ethyl glucuronide/ethyl sulfate (alcohol metabolites) THIRD TRIMESTER EDUCATION Review Plan of Safe Care Review institutional drug testing policy NAS/newborn care Breastfeeding Pain management Family Planning	
Serum Creatinine Institutional drug testing policy reviewed Plan of Safe Care introduced Behavioral Health Needs assessment / Care Management referral Risks of non-prescribed drugs and alcohol discussed Marijuana counseling Tobacco counseling/treatment Narcan discussed /offered Offer Hepatitis A or A/B vaccine THIRD TRIMESTER Repeat HIV, HBsAg, HCVAb, GC/CT Ultrasound (growth/fluid) Urine toxicology with confirmation, (consent required) Ethyl glucuronide/ethyl sulfate (alcohol metabolites) THIRD TRIMESTER EDUCATION Review Plan of Safe Care Review institutional drug testing policy NAS/newborn care Breastfeeding Pain management Family Planning	
Institutional drug testing policy reviewed Plan of Safe Care introduced Behavioral Health Needs assessment / Care Management referral Risks of non-prescribed drugs and alcohol discussed Marijuana counseling Tobacco counseling/treatment Narcan discussed / offered Offer Hepatitis A or A/B vaccine THIRD TRIMESTER Repeat HIV, HBsAg, HCVAb, GC/CT Ultrasound (growth/fluid) Urine toxicology with confirmation, (consent required) Ethyl glucuronide/ethyl sulfate (alcohol metabolites) THIRD TRIMESTER EDUCATION Review Plan of Safe Care Review institutional drug testing policy NAS/newborn care Breastfeeding Pain management Family Planning	
Plan of Safe Care introduced Behavioral Health Needs assessment / Care Management referral Risks of non-prescribed drugs and alcohol discussed Marijuana counseling Tobacco counseling/treatment Narcan discussed /offered Offer Hepatitis A or A/B vaccine THIRD TRIMESTER Repeat HIV, HBsAg, HCVAb, GC/CT Ultrasound (growth/fluid) Urine toxicology with confirmation, (consent required) Ethyl glucuronide/ethyl sulfate (alcohol metabolites) THIRD TRIMESTER EDUCATION Review Plan of Safe Care Review institutional drug testing policy NAS/newborn care Breastfeeding Pain management Family Planning	
Behavioral Health Needs assessment / Care Management referral Risks of non-prescribed drugs and alcohol discussed Marijuana counseling Tobacco counseling/treatment Narcan discussed /offered Offer Hepatitis A or A/B vaccine THIRD TRIMESTER Repeat HIV, HBsAg, HCVAb, GC/CT Ultrasound (growth/fluid) Urine toxicology with confirmation, (consent required) Ethyl glucuronide/ethyl sulfate (alcohol metabolites) THIRD TRIMESTER EDUCATION Review Plan of Safe Care Review institutional drug testing policy NAS/newborn care Breastfeeding Pain management Family Planning	
Needs assessment / Care Management referral Risks of non-prescribed drugs and alcohol discussed Marijuana counseling Tobacco counseling/treatment Narcan discussed /offered Offer Hepatitis A or A/B vaccine THIRD TRIMESTER Repeat HIV, HBsAg, HCVAb, GC/CT Ultrasound (growth/fluid) Urine toxicology with confirmation, (consent required) Ethyl glucuronide/ethyl sulfate (alcohol metabolites) THIRD TRIMESTER EDUCATION Review Plan of Safe Care Review institutional drug testing policy NAS/newborn care Breastfeeding Pain management Family Planning	
referral Risks of non-prescribed drugs and alcohol discussed Marijuana counseling Tobacco counseling/treatment Narcan discussed /offered Offer Hepatitis A or A/B vaccine THIRD TRIMESTER Repeat HIV, HBsAg, HCVAb, GC/CT Ultrasound (growth/fluid) Urine toxicology with confirmation, (consent required) Ethyl glucuronide/ethyl sulfate (alcohol metabolites) THIRD TRIMESTER EDUCATION Review Plan of Safe Care Review institutional drug testing policy NAS/newborn care Breastfeeding Pain management Family Planning	
Risks of non-prescribed drugs and alcohol discussed Marijuana counseling Tobacco counseling/treatment Narcan discussed /offered Offer Hepatitis A or A/B vaccine THIRD TRIMESTER Repeat HIV, HBsAg, HCVAb, GC/CT Ultrasound (growth/fluid) Urine toxicology with confirmation, (consent required) Ethyl glucuronide/ethyl sulfate (alcohol metabolites) THIRD TRIMESTER EDUCATION Review Plan of Safe Care Review institutional drug testing policy NAS/newborn care Breastfeeding Pain management Family Planning	
discussed Marijuana counseling Tobacco counseling/treatment Narcan discussed /offered Offer Hepatitis A or A/B vaccine THIRD TRIMESTER Repeat HIV, HBsAg, HCVAb, GC/CT Ultrasound (growth/fluid) Urine toxicology with confirmation, (consent required) Ethyl glucuronide/ethyl sulfate (alcohol metabolites) THIRD TRIMESTER EDUCATION Review Plan of Safe Care Review institutional drug testing policy NAS/newborn care Breastfeeding Pain management Family Planning	
Tobacco counseling/treatment Narcan discussed /offered Offer Hepatitis A or A/B vaccine THIRD TRIMESTER Repeat HIV, HBsAg, HCVAb, GC/CT Ultrasound (growth/fluid) Urine toxicology with confirmation, (consent required) Ethyl glucuronide/ethyl sulfate (alcohol metabolites) THIRD TRIMESTER EDUCATION Review Plan of Safe Care Review institutional drug testing policy NAS/newborn care Breastfeeding Pain management Family Planning	
Narcan discussed /offered Offer Hepatitis A or A/B vaccine THIRD TRIMESTER Repeat HIV, HBsAg, HCVAb, GC/CT Ultrasound (growth/fluid) Urine toxicology with confirmation, (consent required) Ethyl glucuronide/ethyl sulfate (alcohol metabolites) THIRD TRIMESTER EDUCATION Review Plan of Safe Care Review institutional drug testing policy NAS/newborn care Breastfeeding Pain management Family Planning	
Offer Hepatitis A or A/B vaccine THIRD TRIMESTER Repeat HIV, HBsAg, HCVAb, GC/CT Ultrasound (growth/fluid) Urine toxicology with confirmation, (consent required) Ethyl glucuronide/ethyl sulfate (alcohol metabolites) THIRD TRIMESTER EDUCATION Review Plan of Safe Care Review institutional drug testing policy NAS/newborn care Breastfeeding Pain management Family Planning	
THIRD TRIMESTER Repeat HIV, HBsAg, HCVAb, GC/CT Ultrasound (growth/fluid) Urine toxicology with confirmation, (consent required) Ethyl glucuronide/ethyl sulfate (alcohol metabolites) THIRD TRIMESTER EDUCATION Review Plan of Safe Care Review institutional drug testing policy NAS/newborn care Breastfeeding Pain management Family Planning	
Repeat HIV, HBsAg, HCVAb, GC/CT Ultrasound (growth/fluid) Urine toxicology with confirmation, (consent required) Ethyl glucuronide/ethyl sulfate (alcohol metabolites) THIRD TRIMESTER EDUCATION Review Plan of Safe Care Review institutional drug testing policy NAS/newborn care Breastfeeding Pain management Family Planning	
Ultrasound (growth/fluid) Urine toxicology with confirmation, (consent required) Ethyl glucuronide/ethyl sulfate (alcohol metabolites) THIRD TRIMESTER EDUCATION Review Plan of Safe Care Review institutional drug testing policy NAS/newborn care Breastfeeding Pain management Family Planning	
Urine toxicology with confirmation, (consent required) Ethyl glucuronide/ethyl sulfate (alcohol metabolites) THIRD TRIMESTER EDUCATION Review Plan of Safe Care Review institutional drug testing policy NAS/newborn care Breastfeeding Pain management Family Planning	
(consent required) Ethyl glucuronide/ethyl sulfate (alcohol metabolites) THIRD TRIMESTER EDUCATION Review Plan of Safe Care Review institutional drug testing policy NAS/newborn care Breastfeeding Pain management Family Planning	
metabolites) THIRD TRIMESTER EDUCATION Review Plan of Safe Care Review institutional drug testing policy NAS/newborn care Breastfeeding Pain management Family Planning	
Review Plan of Safe Care Review institutional drug testing policy NAS/newborn care Breastfeeding Pain management Family Planning	
Review institutional drug testing policy NAS/newborn care Breastfeeding Pain management Family Planning	
NAS/newborn care Breastfeeding Pain management Family Planning	
Breastfeeding Pain management Family Planning	
Pain management Family Planning	
Family Planning	
Pediatrician identified	
Repeat Hepatitis A or A/B vaccine	
OTHER	

1.1.4 FACILITATING ACCESS TO NALOXONE AND SAMPLE PRESCRIPTION

Naloxone is a short acting opioid antagonist which is used to reverse life-threatening central respiratory depression caused by opioid poisoning. Specifically, naloxone is used in opioid overdoses to counteract life-threatening depression of the central nervous systems, reversing associated respiratory depression, Intranasal Naloxone is easy to administer intransally, and can be used legally by bystanders or healthcare providers. Patients who are at risk of overdose, or whose family or community members are at risk, should have access to and carry Naloxone for the reversal of opioid overdose.

Provider Materials:

General information about Naloxone: http://www.getnaloxonenow.org/

Health Professionals Toolkit for expanding access to Naloxone- available from the Substance Abuse and Mental Health Services Administration (SAMHSA): https://store.samhsa.gov/sites/default/files/d7/priv/sma18-4742.pdf

Sample Naloxone prescription:



The Providers' Clinical Support System is a national training and mentoring project for the education of medical professionals about opioid use disorders and pharmacotherapies to address them, developed in "Through a variety of trainings and a clinical mentoring program, PCSS's mission is to increase healthcare providers' knowledge and skills in the prevention, identification, and treatment of substance use disorders with a focus on opioid use disorders." (https://pcssnow.org/)

Resources and trainings are free of charge, and available through the PCSS website https://pcssnow.org/education-training/

How to use Naloxone

- How to use a Naloxone overdose kit- short video from Maine General Medical Center: https://www.youtube.com/watch?v=NLo25AQNyeM&feature=youtu.be
- Frequently asked questions about opioid addiction and naloxone https://harmreduction.org/issues/overdose-prevention/overview/overdose-basics/understanding-naloxone/
- What to do in the event of an overdose (in English and Spanish)
 https://www.healthvermont.gov/sites/default/files/documents/pdf/RESP_Narcan_HowToGiveBrochure2016.pdf

State supported access to Naloxone in New Hampshire

- General information about Naloxone in NH, including access: https://thedoorway.nh.gov/avoid-overdose
- NH Pharmacies with standing orders in place for Naloxone: https://thedoorway.nh.gov/pharmacies

State supported access to Naloxone in Vermont

Access to Naloxone in VT:

- http://www.healthvermont.gov/response/alcohol-drugs/narcan-naloxone-overdose-rescue
- http://healthvermont.gov/adap/treatment/naloxone/#pilots

1.1.5 NEONATAL ABSTINENCE SYNDROME

Women with opioid use disorders, whether receiving medication assisted treatment with methadone or buprenorphine, or using illicitly, should receive prenatal education about neonatal abstinence syndrome in preparation for birth and newborn care.

Key points

- Neonatal Abstinence Syndrome (NAS), also known as Neonatal Opioid Withdrawal Syndrome (NOWS), refers to a cluster of symptoms due to neonatal withdrawal after chronic prenatal exposure to opioids, whether prescribed or non-prescribed.
- NAS symptoms mirror symptoms experienced by adults in withdrawal: neurologic symptoms including anxiety/irritability, and seizures; rhinorrhea/sneezing; gastrointestinal symptoms.
- More severe NAS symptoms are associated with polysubstance use and/or the use of illicit opioids.
- Buprenorphine is associated with similar rates but later onset, shorter duration, and less severe NAS symptoms than methadone in most studies (Jones, Kaltenbach, Heil, et al, 2010).
- There appears to be no significant difference in NAS symptoms for infants exposed to buprenorphine monoproduct compared to buprenorphine-naloxone (Jumah, Edwards, Balfour- Boehm, et al, 2016; Debelak, Morrone, O'Grady, et al, 2013) although research is limited.
- There is no clear association between methadone or buprenorphine dose and severity of NAS symptoms (Jones, Kaltenbach, Heil, et al, 2010; Jones, Deppen, Hudak, et al 2014).
- With appropriate treatment, NAS is a time-limited condition. Research about long term neurodevelopmental effects is ongoing, but results so far are reassuring (Kocherlakota, 2014).
- Nonpharmacologic care is the first line of treatment for NAS, and includes maximizing skinto-skin contact, rooming-in with mother, a quiet environment, and breastfeeding unless contraindicated (Kocherlakota, 2014; Patrick, Schumacher, Horbar, et al 2016).
- Pharmacologic treatment is required if symptoms escalate and cause functional difficulty for the infant (see discussion of Eating, Sleeping, and Consoling Care Tool, below). Morphine is the most commonly used medication, although some programs use methadone, and the use of buprenorphine is being investigated (Kocherlakota, 2014; Kraft, Adeniyi-Jones, Chervoneva et al, 2017).
- Breastfeeding is beneficial unless contraindicated by maternal drug use or HTLV or HIV positive status (Jones, Deppen, Hudak, et al 2014).
- Tobacco use during pregnancy and subsequent nicotine withdrawal is linked to greater intensity and earlier onset of NAS symptoms. (Choo, Huestis, Schroeder, et al 2004)

Other medication linked to neonatal symptoms

Other classes of medications are also linked to transient discontinuation syndromes in newborns after prenatal exposure. These include sedative-hypnotics (ex: barbiturates), anxiolytics (ex: benzodiazepines), anticonvulsants (ex: gabapentin), selective serotonin reuptake inhibitors (ex: fluoxetine, sertraline), and selective norepinephrine reuptake inhibitors (ex: venlafaxine). These medications do not cause the same neonatal abstinence symptoms seen following prenatal opioid exposure, but when they are used in combination with opioids during pregnancy, NAS symptoms can be prolonged or more intense (Seligman, Salva, Hayes, et al 2008) (Kaltenbach, Holbrook, Coyle, et al 2012) (Desai, Huybrechts, Hernandez-Diaz, et al 2015). Typically these medications are associated with central nervous symptoms such as jitteriness, increased tone, and fussiness, but not gastrointestinal or metabolic symptoms.

However, experts caution not to discontinue medications such as antidepressants which are essential to maintaining women's mental health (MGH Center for Women's Mental Health https://womensmentalhealth.org/specialtv-clinics/psychiatric-disorders-during-pregnancy/)

Assessing and Treating Neonatal Abstinence Syndrome

Symptoms of NAS usually start within 1-2 days after birth, but onset can be delayed for 4-5 days in the case of exposure to long acting opioids such as buprenorphine. Since the 1970s, assessment of the need for pharmacologic treatment for NAS has relied on the Finnegan Scoring System, named for one of its developers, Dr. Loretta Finnegan (Finnegan, 1975; Kocherlakota, 2014). This 21 item scoring system focuses on the three physiologic systems most impacted by withdrawal in newborns, the central and autonomic nervous systems, and the gastrointestinal system. The Finnegan Scoring System is used to guide decisions by pediatric providers regarding need for pharmacologic treatment of NAS. This scoring system remains the most commonly used internationally.

More recently, researchers at Yale-New Haven Children's Hospital, Boston Medical Center, and Children's Hospital at Dartmouth-Hitchcock have developed an alternative scoring system and care approach (the ESC Care Tool) which focuses specifically on three essential functions for newborns: the ability to eat, sleep, and console (Grossman, et al, 2017) and ensuring maximization of non-pharmacologic care first (e.g., rooming-(Holmes et al Pediatrics, MacMillan et al (MacMillan, et al, 2018) and parental presence (Howard et al, 2017) prior to considering pharmacologic treatment.

The ESC Care Tool was designed to help care for opioid-exposed babies in a more baby-friendly and more specific manner. Eating, sleeping and consoling are the things that are most important to a baby functioning as a baby, and the scoring method focuses on these as main determinants of the baby's need for pharmacotherapy. Definitions are provided for when to consider that a baby's difficulties with eating, sleeping, or consoling are due to opioid withdrawal versus related to other factors instead.

Although a baby will likely still show other signs of withdrawal such as jitteriness, increased tone, sneezing, yawning, and loose stools, the baby is not started on a medicine unless she is having significant problems eating, sleeping, or consoling, and only after all possible non-pharmacologic care measures are optimized first. Rarely, more serious difficulties such as seizures or apnea would necessitate treatment for opioid withdrawal, but other more common etiologies (e.g., infection) should be considered and managed appropriately as per routine standard care.

The ESC Care Tool also encourages staff to provide parents with education about ways they can help their baby do best with opioid withdrawal by encouraging rooming-in, parental presence, skinto-skin contact, holding by a caregiver or cuddler, swaddling, breastfeeding and feeding the baby when she is hungry and until she is content, providing a quiet room, and limiting visitors if the baby is having difficulties with withdrawal.

The 3 centers mentioned have all noticed significant improvements in care related to NAS including decreased need for pharmacologic treatment, decreased length of stay, and lower hospital costs when using this ESC care method. Additionally, significant reductions in proportion of infants pharmacologically treated and hospital length of stay have also been demonstrated in 2 Northern New England regional improvement collaborations (manuscripts in preparation). Most importantly, this care approach helps mothers and their families learn best ways to care for their own baby, helping them for their transition home. *Please see Additional References section for literature*.

1.1.6 MEDICATION ASSISTED TREATMENT FOR OPIOID USE DISORDER POCKET GUIDE

From the SAMHSA Website: This guide is for physicians using medication-assisted treatment for patients with opioid use disorder. It discusses various types of approved medications, screening and assessment tools, and best practices for patient care.



https://store.samhsa.gov/product/Medication-Assisted-Treatment-of-Opioid-Use-Disorder-Pocket-Guide/SMA16-4892PG

1.2 Patient Materials

1.2.1 SAMPLE LETTER #1 TO PATIENT ABOUT NAS

Dear Parent(s),

Congratulations on your pregnancy and/or the birth of your new baby! As you may know, your new baby may experience signs of withdrawal because of the medicines or drugs that you are taking. Our team at the [hospital x] is committed to providing you and your baby with the best care possible. The information in this letter will help you learn how to best care for your baby after birth.

When a baby shows symptoms of withdrawal from an opiate medicine, like methadone or buprenorphine, it is called Neonatal Abstinence Syndrome (NAS). Symptoms of NAS usually start within 1 to 2 days of a baby's birth, but can sometimes take 4 to 5 days. Some babies will need medicine to treat the symptoms of withdrawal. However, most babies can get through the withdrawal with their parent's touch, holding, and care as their only treatment.

Babies do best when their parents are close by to provide a feeling of comfort and safety. Babies also do best when they are cared for in a calm, quiet space without lots of noises or people around. When you care for your baby in your own room, it is called "rooming in." When babies "room in" with their parents, they are able to eat and sleep better. They are also easier to console or calm down. Babies are much less likely to need medicine to treat their withdrawal if their parent is close by. If a baby does need medicine, they will likely need less medicine and be able to go home faster if their parent is there taking care of them all of the time. You are your baby's best treatment for NAS!

We will take the following steps to make sure your baby is as healthy as he or she can be:

- 1. After birth, your baby will stay with you in the Birthing Unit (or hospitals can inset their own detail) if he or she is born at 35 weeks or more and does not require intensive care for any reason.
- 2. Nurses and doctors will check your baby for symptoms of NAS after feedings every few hours.
- **4.** We will monitor your baby in the hospital for at least 4 days. We will let your baby go home when we know that your baby has gone through the peak of withdrawal symptoms.
- 5. If your baby has problems eating, sleeping, or consoling, we will teach you ways to help your baby through the withdrawal problems such as with skin-to-skin contact and quietly rooming-in together.
- **6.** If there are still problems with eating, sleeping, or consoling despite all comfort care measures, your baby may be moved to the Pediatrics Unit to start medicine unless intensive care is needed for another reason.

7. While on the Pediatrics Unit, you will be able to room in with your baby 24 hours a day. On average, babies being treated with medicine need to stay in the hospital for one to two weeks. However, it sometimes takes longer. It is important that you room in with your baby this whole time. Once your baby is off medicine and showing no symptoms of NAS for at least a day, your baby is ready to go home!

During your baby's time in the hospital, you will be your baby's primary caregiver. We will be here to help you, but *your baby will do best if you are the one providing all of his or her care.*

Care for your baby in a calm, quiet room with the lights down low

- Keep your baby close to you "skin-to-skin" when you are awake and not sleepy.
- Talk to and sing to your baby.
- Gently sway your baby.
- Feed your baby when he/she shows you hunger or feeding cues (licking lips, bringing hands to mouth, opening mouth to something touching lips or cheek) and until content (at least every 3 hours).
- Breastfeed your baby (unless told not to by a provider for medical reasons).
- Wrap ("swaddle") your baby in a thin blanket keeping the top of the blanket away from his or her face.

Be with your baby 24/7

Babies with NAS do not do as well when they are in bright, loud settings such as at the Nurse's station.

- Stay with your baby in your private room as much as possible. If you need to leave the unit for some reason (such as for an appointment or a walk) and someone else cannot stay with your baby, please let your nurse know so we can make a plan ahead of time. We will work to find a "cuddler" to help hold your baby in your own room if you need to be away. The sooner you can tell us about these needs, the better we can work together to help you and your baby.
- Help us watch your baby for symptoms of NAS. Let us know if your baby has any problems with eating, sleeping, or consoling. These are the symptoms that are most important to your baby. You can also keep track of these symptoms, and other symptoms of NAS, in your baby's "Newborn Care Diary."
- We will be nearby to help you if you have any questions or concerns.

Make a plan to stay with your baby for as long as he or she needs to be in the hospital

It is very important that you are able to stay with your baby the whole time he/she is in the hospital. Your baby will be much less likely to need medicine, or will need medicine for a shorter period of time, if you are here to care for your baby all of the time. Here are a few tips to help prepare you for your baby's hospital stay:

- Bring enough clothes and personal items with you to last for 2 weeks or more.
- Plan to have someone watch your other children and/or pets while you are away.
- Tell your family and your employer that you might need to be in the hospital for a couple of weeks.
- Plan to have a home visiting nurse come to your home and to follow up with your baby's primary care provider the first 2 days after your baby's discharge.

We look forward to working with you to help you and your baby have the best experience possible. If you have any questions about any of the information in this letter, please contact Dr. [name of contact], a social worker, or a nurse manager in the Birthing Pavilion at 603.555.5555.

Thank you and congratulations again!

The Newborn Care Staff at [insert name of your hospital here]

1.2.2 SAMPLE LETTER #2 TO PATIENT ABOUT NAS

Neonatal Abstinence Syndrome (NAS): Caring for your Newborn

Congratulations on your pregnancy and/or the birth of your new baby!

Our team is committed to providing you and your baby with the best care possible. The information in this pamphlet will help you learn how to best care for your baby after birth.

What is NAS/NOWS?

Neonatal Abstinence Syndrome, or NAS, occurs when a baby withdraws from opioids after birth. It is also sometimes called Neonatal Opioid Withdrawal Syndrome (NOWS). Most babies show signs of withdrawal 2 to 3 days after birth, but some may not show signs until day 4 or 5.

Your baby should stay in the hospital until most of the symptoms of NAS are over.

What are the most common signs of NAS?

- Tremors, jitteriness, or shaking of arms and legs
- Tight muscles in arms and legs
- Fussiness or hard to console (calm down)
- Problems eating or sleeping
- Need to suck when not hungry
- Frequent spitting up or vomiting
- Loose or watery stools (poops)
- Trouble losing too much or not gaining enough weight (after day 4)

Serious symptoms like stopping breathing or seizures are possible but very rare.

NAS/NOWS Assessments

We will watch your baby closely for signs of withdrawal every few hours. Let your nurse know when your baby is done feeding as this is a good time to check your baby. You can also help us watch your baby by keeping track of:

- How well your baby eats
- How well your baby sleeps
- How well your baby consoles (calms)
- What kinds of things help your baby console/calm (your presence, skin-to-skin contact, holding, swaddling, sucking, a calm/quiet room, rhythmic movement)
- Very loose or watery stools (poops)

We will give you a Newborn Care Diary to keep track of all of these things!

What will my care team do to make sure my baby is healthy?

During your baby's time in the hospital, you will be your baby's primary caregiver. We will be here to help you, but your baby will do best if you are the one providing his or her care.

- We will monitor your baby in the hospital for at least 4 to 5 days.
- If your baby has problems with eating, sleeping, or consoling we will teach you ways to help your baby.
- If there are still problems with eating, sleeping, or consoling after all you and we have done to help your baby, we will talk with you about whether medicine may help your baby.
- Medicine may also be needed if other significant problems are present such as problems with breathing or losing too much weight.

How can I best help my baby?

 ROOMING-IN & PARENT/CAREGIVER PRESENCE: One of the best things you can do for your baby is to keep him/her with you in your own room. This is called "Rooming-in". This helps you provide a space that is quiet and calm. It also helps you respond quickly to your baby's needs. Your baby will feel safest and most comfortable when close to you. It will also help you feel most comfortable in caring for your baby on your own at home. If you are not able to "room-in" with your baby for any reason, be present as much as possible to help hold, cuddle, feed, and talk to your baby. Remember, you are your baby's best medicine!

- **SKIN-TO-SKIN:** Spend as much time "skin-to-skin" with your baby when you are awake. This helps your baby eat and sleep better, and will help calm your baby. It can also help with other symptoms of withdrawal. It also helps your milk supply when breastfeeding and can help your baby grow better.
- HOLDING/SWADDLING/CUDDLING: Hold your baby in your arms, either skin-to-skin, in their clothes, or swaddled in a light blanket. Just being close to someone, or "tucked" in a swaddle, helps your baby feel safe and comfortable. This can help your baby sleep better. Ask your nurse to show you how to swaddle your baby safely.
- **FEEDING:** Feed your baby whenever s/he is showing hunger cues and until content, at least every 3 hours. It is best to breastfeed your baby unless you are unable to do so for medical reasons. Do not let your baby go more than one 4 hour stretch between feedings each day until your baby is back to birthweight. If your baby is having feeding problems, we will ask for a feeding specialist to help your baby feed better.
- **SUCKING:** If your baby still wants to suck after a good feeding, offer a clean finger or pacifier to suck on. This can be very comforting for your baby. Always make sure your baby is not hungry and is well fed first!
- A CALM ROOM & SOOTHING NOISES: Keep your baby's room/space calm and quiet with the lights down low. Use a quiet voice when talking or singing to your baby, or when softly "shushing" your baby. Try a "white noise" machine or app on your phone. Remember, loud noises and bright lights may upset your baby.
- RHYTHMIC MOVEMENT: Use slow, gentle "up and down", rocking, or swaying movements when holding your baby. Pause or stop the movement if your baby becomes upset.
- EXTRA HELP & SUPPORT: It iis also very important for you to be well rested so you can best take care of your baby. Ask for another parent, friend, or family member to help with your baby. Take as many naps/breaks as possible. Remember, your baby will do best by staying in your own room so having an extra helper is key! Let us know if you need help finding someone to help hold/care for your baby while you rest.
- LIMITING VISITORS: Try to have only one or two visitors in your room at a time as more may make your baby fussy or not feed or sleep as well. Encourage your visitors to use quiet voices.
- UNDISTURBED SLEEP/CLUSTERING CARE/: Allow your baby to rest/sleep undisturbed between feedings. Ask for your baby's nurse and provider to assess your baby when s/he is awake and has fed first.
- SAFE SLEEP/FALL PREVENTION: Always make sure you are wide awake when you are holding your baby. If you feel sleepy, ask for someone else to hold your baby. If you are on your own, call out to ask a staff member to help put your baby in the bassinet or to hold your baby.

What happens if my baby does need medicine to treat NAS?

- Some babies may need just 1 or 2 doses of medicine while others may need to be treated for 10 to 14 days. Some babies may need even longer. It is very important that you are able to stay with your baby this whole time as you are still the most important treatment for your baby. Please plan ahead in case this happens.
- Plan to have at least one family member or friend here with you to help care for your baby in your room.
- Bring enough clothes and personal items with you to last at least one week.
- Plan to have someone watch your other children and/or pets while you are away.
- Sometimes it is hard to talk to your family about why your baby might need to stay in the hospital. If this is true for you, ask your OB or Pediatric provider to help. We also have a social worker who can help you with this or any other difficult conversations.

When can I take my baby home?

Your baby's care team will help decide when it is safe for your baby to go home. We will need to watch your baby for **at least** 4 to 5 days in the hospital to make sure all of the medicine or drug is out of your baby's body. It is best to have your baby stay in the hospital until most of the symptoms of NAS are over.

Your baby is ready to go home when he or she:

- Is feeding and sleeping well.
- Is easy to console (calm down).
- Has not lost too much or is gaining weight.
- Is able to maintain a healthy temperature, heart rate, and breathing.
- Has received the hepatitis B vaccine and all newborn screening is done and normal.
- No longer needs medicine, if it was started.
- Has an appointment made with a home visiting nurse and primary care provider (PCP) for the
 first few days after discharge. These visits are needed to help watch your baby's weight and
 NAS symptoms.
- Has a referral made to Early Intervention Services to help monitor your baby's development.
- Has a plan of Safe/Supportive Care completed with referrals made to community supports and services. You will receive a copy of this Plan at the time of your baby's discharge.

For CHaD: We look forward to working with you to help you and your baby have the best care possible. If you have any questions about any of the information in this pamphlet, please contact Dr. Bonny Whalen, a social worker or a nurse in the Birthing Pavilion at 603.650.7281.

For NNEPQIN/other hospitals: Original content developed by Dr. Bonny Whalen and the staff at the Children's Hospital at Dartmouth-Hitchcock. We thank other hospitals using this pamphlet for their additional suggestions for improvement

1.2.3 NAS PAMPHLET-CARING FOR YOUR NEWBORN

Gives patients an overview of NAS and how they can best care for their infant. *Please* contact NNEPQIN for a Spanish Language version.



http://www.nnepqin.org/wpcontent/uploads/2018/08/09b.-NNEPQIN-NAS-Pamphlet-REV-03.15.18.pdf

1.2.4 OPIOID USE AND PREGNANCY

One pager for patients that includes information on safety and dosage around medication assisted treatment.



http://pcssmat.org/wpcontent/uploads/2013/10/WAGBrochure-Opioid-Pregnancy Final.pdf

1.2.5 OPIOID USE, LABOR, AND CHILDBIRTH

One pager for patients that includes information on preparing for delivery, pain relief and NAS.



http://pcssmat.org/wpcontent/uploads/2013/10/ASAM-WAGBrochure-Opioid-Labor Final.pdf

1.2.6 NEONATAL ABSTINENCE LINK FOR PARENTS FROM MARCH OF DIMES

Provides information for patients about NAS including signs, complications, screening, and treatment.



http://www.marchofdimes.org/complications/neonatal -abstinence-syndrome-(nas).aspx

2. Marijuana

1. Cannabis exposure during pregnancy

- The primary psychoactive constituent of cannabis is delta 9-tetrahydrocannabinol (6 -THC). Early THC exposure may affect fetal and newborn brain development due to its interaction with the brain's endocannabinoid system (Trezza, et al 2008)
- Children prenatally exposed to cannabis are at increased risk for memory, problem solving, and attention deficits (Goldschmidt, et al 2000; Richardson, et al, 2002)
- It is difficult to attribute causation due to potential impact of environmental factors including maternal nutrition and other substance exposure (Shempf, et al 2008)

Adapted from: https://www.drugabuse.gov/publications/research-reports/marijuana/can-marijuana-use-during-pregnancy-harm-baby

In Clinical Guidance for the Treatment of Pregnant and Parenting Women with Opioid Use Disorder and their Infants, SAMHSA endorses abstinence from cannabis for either recreational or medicinal purposes during pregnancy and the postpartum period (SAMHSA, 2018).

2. Cannabis exposure during breastfeeding

- Cannabis use while parenting can result in impaired ability to safely care for an infant
- Although more research is needed, potential risks of marijuana exposure through breastmilk are related to its ready bioavailability and known psychoactive properties
- THC accumulates in breastmilk due to its long half-life (25-57 hours) and its affinity to fat in the mother's milk. THC can be present in human milk up to 8 times the level in the mother's blood and up to one week in some mothers.
- THC is absorbed and metabolized by an infant, rapidly distributed to the infant's brain, and
- can be stored in an infant's fat tissue for weeks to months
- Breastfeeding is NOT recommended with daily or frequent use of cannabis

The NNEPQIN <u>Breastfeeding Guidelines for Women with a Substance Use Disorder</u> further addresses breastfeeding with cannabis use.

2.1 Provider Materials

2.1.1 CURRENT RESEARCH FROM THE NATIONAL INSTITUTE ON DRUG ABUSE

Provides the latest statistics, trends, and research around marijuana and cannabinoid use.



https://www.drugabuse.gov/drugs-abuse/marijuana

2.2 Patient Materials

2.2.1 RISKS OF MARIJUANA USE DURING PREGNANCY AND BREASTFEEDING

Patient brochure that can be customized with your organization's logo. *Please contact NNEPIN for version in Spanish.*



http://www.nnepqin.org/wpcontent/uploads/2018/08/06a.-Cannabisbrochure MODIFIED-for-website v01.23.18.pdf

2.2.2 TODAY IS FOR ME

Public health campaign from the NH Charitable Foundation and the Perinatal Substance Exposure Task Force to increase awareness of the dangers of consuming alcohol and marijuana during pregnancy. Includes both print and online resources.



https://todayisfor.me/pregnant-or-planning/marijuanafacts/

2.2.3 CANNABIS/MARIJUANA AND PREGNANCY

Provides information for patients about marijuana including types and risks for both pregnant persons and their infants.



http://www.marchofdimes.org/pregnancy/marijuana.aspx

3. Alcohol

Alcohol use during pregnancy is the leading cause of preventable birth defects in the United States. Despite this, more than 10% of pregnant women ages 18-44 report alcohol use, and at least 3% report binge drinking (defined as more than 3 drinks at one time) during the past month (Substance Abuse and Mental Health Services Administration [SAMHSA], 2013; SAMHSA, 2014). Because alcohol metabolites are not included in most standard urine toxicology tests, alcohol is sometimes also used without being detected by women who are in treatment for other substance use.

Alcohol is a teratogen, and its use during pregnancy is associated with fetal alcohol spectrum disorders (FASD), a term which includes a range of alcohol related effects on the brain, heart, and central nervous system, resulting in characteristic facial features, cardiac anomalies, and impaired growth, through more subtle learning, communication, and behavior problems. The most severe form of FASD, Fetal Alcohol Syndrome (FAS), is associated with higher doses of prenatal alcohol exposure, and includes the presence of congenital anomalies and lifelong neurodevelopmental impairment (Popova, et al 2017). As many as 5% of children in the United States may be affected by FASD (March of Dimes, 2017). The prevalence of the more severe manifestation of prenatal alcohol exposure, FAS, is thought to impact between 30-39 per 10,000 individuals in the United States (Popova, et al, 2017).

There is no safe amount of alcohol use during pregnancy, and no safe period for exposure. However, the effects of alcohol on the fetus are dependent on the timing, frequency and amount of exposure (Association of Reproductive Health Professionals [AHRP], 2015). Therefore, although the goal of prenatal intervention for alcohol use must be complete abstinence, reducing use is preferable to continuing at the same level (ARHP, 2015). Because alcohol use is so harmful to fetal growth and development, screening, early identification and intervention is critical. Women who cannot stop drinking alcohol should be referred for specialty care for substance use.

In <u>Clinical Guidance for the Treatment of Pregnant and Parenting Women with Opioid Use Disorder and their Infants</u>, SAMHSA endorses parallel management of alcohol withdrawal during pregnancy with that of the non-pregnant patient. Behavioral health interventions and peer support are the most widely used approaches for nonpregnant patients but must be used in conjunction with pharmacologic management of withdrawal when that is indicated (SAMHSA, 2018). Evidence is extremely limited regarding the safety of pharmacologic agents (disulfiram, naltrexone, acamprosate, or gabapentin) for the long term treatment of alcohol use disorder during pregnancy (SAMHSA, 2018).

Many women discontinue alcohol use during pregnancy, but resume postpartum, often with similar harmful use patterns. Therefore, a history of moderate to heavy pre-pregnancy use requires brief intervention and education even when women are not drinking during pregnancy. Alcohol also transfers readily into breastmilk. Levels in breastmilk parallel maternal serum levels, with peak levels at 30-60 minutes, or longer if taken with food (Academy for Breastfeeding Medicine, 2015; LactMed, 2017). Alcohol suppresses milk ejection, and nursing after use can decrease the quantity of milk the infant receives. Although occasional use is not considered harmful, the impact of daily alcohol use, especially at moderate to heavy levels (>1 drink/day) is not well understood, but may impact sleep and early psychomotor development. Based on the pharmacokinetics of alcohol, women who wish to avoid alcohol exposure for their infants should delay breastfeeding until 2-2.5 hours after drinking 1 standard drink, increasing the time before resuming breastfeeding by the same amount for each additional drink (LactMed, 2017).

Screening and Diagnosis of Alcohol Use and Use Disorder

1. Screening for alcohol use in pregnancy

All pregnant women should be screened for drug and alcohol use at the first prenatal visit and subsequently (WHO, 2014). Screening should utilize a validated screening instrument (ACOG, 2012) and positive screens followed by brief interventions to determine a woman's use pattern, motivation, and level of need for alcohol treatment services.

All healthcare professionals should feel empowered to respond to disclosure of prenatal drug or alcohol use with concern and assist women to obtain further evaluation and/or treatment. Providers should be sensitive to the prevalence of trauma history, particularly childhood sexual and physical abuse among women with alcohol use disorders.

Screening using a validated screening instrument (examples below), followed by a respectful conversation is the optimal approach to identify harmful alcohol use prior to and during pregnancy. Alcohol use is rarely

detected in standard urine toxicology tests. The AUDIT-C, TWEAK and T-ACE are brief alcohol screening tools validated for use with pregnant women, and the ASSIST, 4Ps Plus and Substance Use Screening Tool are valid screening tools for both alcohol and drug use during pregnancy (WHO, 2014).

2. Criteria for a presumed diagnosis of alcohol use disorder

- DSM-V Definition of Alcohol Use Disorder: "A problematic pattern of alcohol use leading to clinically significant impairment or distress, as manifested by at least two of the following, occurring within a 12-month period." (American Psychiatric Association, 2013)
- The following checklist can be used to determine whether diagnostic criteria are present for Alcohol Use Disorder:

DSM-V Diagnostic Criteria	Present/date	Comments
Alcohol is often taken in larger amounts or over a longer period than was intended.		
2. There is a persistent desire or unsuccessful efforts to cut down or control alcohol use.		
3. A great deal of time is spent in activities necessary to obtain alcohol, use alcohol, or recover from its effects.		
4. Craving, or a strong desire or urge to use alcohol.		
5. Recurrent alcohol use resulting in a failure to fulfill major role obligations at work, school, or home.		
6. Continued alcohol use despite having persistent or recurrent social or interpersonal problems caused or exacerbated by the effects of alcohol.		
7. Important social, occupational, or recreational activities are given up or reduced because of alcohol use.		
8. Recurrent alcohol use in situations in which it is physically hazardous. [For example: this criterion would be fulfilled if a woman regularly operated a motor vehicle while intoxicated]		
9. Continued alcohol use despite knowledge of having a persistent or recurrent physical or psychological problem that is likely to have been caused or exacerbated by the substance. [For example: this criterion would be fulfilled if a woman is aware of the teratogenic effects of alcohol and continues to drink]		
10. Tolerance, as defined by either of the following: a. A need for markedly increased amounts of alcohol to achieve intoxication or desired effect.		

b. A markedly diminished effect with continued use of the same amount. [Note that a person can have an alcohol use disorder even in the absence of tolerance or withdrawal symptoms]		
11. Withdrawal, as manifested by either of the following:a. The characteristic alcohol withdrawal syndrome.b. Alcohol (or a closely related substance such as benzodiazepines) is taken to relieve or avoid withdrawal symptoms.		

- The severity of Alcohol Use Disorder can be estimated from this table, using the levels described below:
 - o Mild (ICD-10 CM code F10.10): Presence of 2-3 symptoms
 - o Moderate (ICD-10 CM code F10.20): Presence of 4-5 symptoms
 - o Severe (ICD-10 CM code F10.20): Presence of 6 or more symptoms

3. Toxicology tests for alcohol

The standard rapid test for alcohol intoxication is the breathalyzer, which detects the presence of ethanol. Most health care settings do not utilize this technology. Urine can be tested for the presence of two alcohol metabolites, ethyl glucuronide and ethyl sulfate, which can detect alcohol use for several days after its complete elimination from the body (detection window from 30-110 hours, based on quantity of use (Helander, et al, 2009; Wurst, et al, 2003).

Gamma-glutamyl transferase is often used as a screening serum test for heavy alcohol use although it can be elevated with other forms of liver damage ((https://www.mayomedicallaboratories.com/test-catalog/Clinical+and+Interpretive/8677).

4. Alcohol Withdrawal

The majority of pregnant women who use alcohol are not physiologically dependent, meaning that they may not experience tolerance or withdrawal. However, physiologic dependence and subsequent withdrawal from alcohol can result from heavy and prolonged alcohol use. Withdrawal symptoms usually occur within several hours to a few days after cessation or significant reduction of alcohol use (American Psychiatric Association,2013). **Unlike opioid withdrawal, alcohol withdrawal can be fatal if untreated.** SAMHSA's Clinical Guidance for the Treatment of Pregnant and Parenting Women with Opioid Use Disorder and their Infants endorses use of the same management approach for alcohol withdrawal during pregnancy as for the non-pregnant patient (SAMHSA, 2018)

Characteristic symptoms of alcohol withdrawal* include:

- Autonomic hyperactivity (sweating, pulse < 100 bpm)
- Hand tremor
- Insomnia
- Nausea/vomiting
- Transient visual, tactile, or auditory hallucinations or illusions
- Psychomotor agitation
- Anxiety
- Generalized tonic-clonic seizures
- May include confusion or delirium (Delirium Tremens or "DTs")

^{*}symptoms of benzodiazepine withdrawal may be very similar to alcohol withdrawal

The <u>Clinical Institute Withdrawal Assessment for Alcohol Scale</u> (CIWA-Ar) or other similar standardized assessments are used to assess the severity of alcohol withdrawal. Scores <10 on the CIWA do not generally require medication to prevent escalation. If alcohol withdrawal is suspected in a pregnant or postpartum patient, immediate consultation and stabilization is required. The CIWA-Ar can be accessed from: https://www.merckmanuals.com/medical-calculators/CIWA.htm

Benzodiazepines can and should be used for the treatment of alcohol withdrawal during pregnancy, as the risks of untreated alcohol withdrawal exceed the risks of short-term use of benzodiazepines.

5. Levels of Care for the Treatment of Alcohol Use Disorders (AUD)

The National Institute for Alcohol Abuse and Alcoholism maintains a treatment navigator to assist patients in finding the right level of treatment near their home communities: https://alcoholtreatment.niaaa.nih.gov/

Detoxification

Treatment for alcohol use disorders during pregnancy may require varying levels of intensity and duration. If physiologic dependence and risk for withdrawal is suspected in a pregnant patient, acute hospitalization for detoxification and management through consultation with addiction medicine, psychiatric, and/or maternal-fetal medicine is necessary. For non-pregnant patients, outpatient detoxification may be safe for some patients, while others will need to be admitted. Consultation should be sought with addiction medicine, psychiatric, internal medicine or family medicine to determine appropriate level of care.

Medications for AUD

Three medications are approved by the FDA for the treatment of AUD. **Naltrexone** is an opioid agonist, which also has effectiveness for the treatment of alcohol use disorder **in patients not being treated with opioid agonists**. Naltrexone reduces cravings for alcohol through blockade of opioid receptors, and is available in oral and injectable forms. Although there is little evidence to support the safety of naltrexone during pregnancy for the treatment of AUD, a few studies exist of its use for treating OUD have been reassuring. Based on this, some treatment providers feel that the well-established risk of alcohol use during pregnancy outweighs possible risks of using naltrexone for AUD (Towers CV, Katz E, Weitz B, et al. Use of naltrexone in treating opioid use disorder in pregnancy. Am J Obstet Gynecol 2020;222:83.e1-8).

Disulfiram and Acamprosate, both medications for alcohol use disorder, are not recommended during pregnancy or lactation.

Residential Services

Onsite full-time programs for individuals who are unable to achieve their goals in their current environment. Services may involve structured individual, group, and family counseling, education, case management, and psychiatric services. The length of the program is based on the needs of the individual.

Intensive outpatient programs (IOP)

This service may involve structured individual, group, and family counseling, education, case management, and psychiatric services. Services for adults are provided at least nine hours per week and services for adolescents are provided at least six hours per week

Mutual Aid Groups

Alcoholics Anonymous (AA) and other 12-step programs provide peer support for people who wish to decrease or stop alcohol use. Twelve step programs, in combination with treatment by health professionals, are very effective in helping to maintain day to day sobriety. Many people utilize mutual aid groups as their main recovery support for alcohol use disorders.

Medication Assisted Treatment for Alcohol Use Disorders

Medication assisted treatment for alcohol use disorders includes three medications approved by the

U.S. Food and Drug Administration: acamprosate, disulfiram, and naltrexone. <u>None of these medications are currently recommended for use in pregnancy</u>: however, there is emerging evidence supporting the safety of naltrexone for the treatment of *opioid* use disorder during pregnancy, which may support its use for perinatal alcohol use in the future (see Jones, et al, 2013). The use of benzodiazepines as "maintenance treatment" for alcohol use disorders is not supported by evidence and is not recommended.

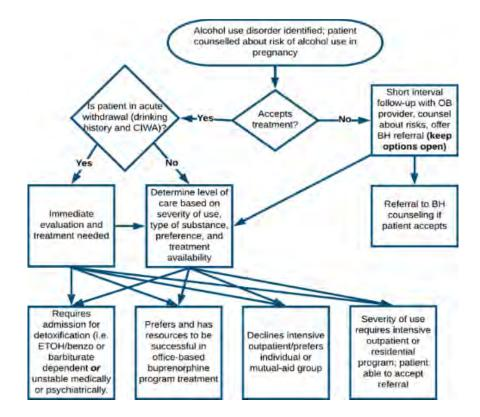
Additional information about levels of treatment for alcohol use disorders may be obtained from:

https://pubs.niaaa.nih.gov/publications/Treatment/treatment.htm#chapter04

6. Choosing the right level of care

Severity of use, presence or absence of physiologic dependence, availability of treatment, financial resources, health insurance status, conflicting responsibilities and personal preference are all factors which will inform the level of care chosen by a pregnant woman in need of treatment for alcohol use disorder. Most women are highly motivated to seek treatment during pregnancy, and a shared decision making approach is appropriate to facilitate engagement. The following simple algorithm outlines several key steps in this discussion.

Algorithm for discussing levels of care during pregnancy (BH = Behavioral Health Clinician)



3.1 Provider Materials

3.1.1 ADDRESSING FETAL ALCOHOL SPECTRUM DISORDERS (FASD)

From SAMHSA: "This guide reviews screening tools for alcohol use and interventions for pregnant women and women of childbearing age to prevent fetal alcohol spectrum disorders (FASD). It also outlines methods for identifying people living with FASD and modifying treatment accordingly."



https://store.samhsa.gov/product/TIP-58-Addressing-Fetal-Alcohol-Spectrum-Disorders-FASD-/SMA13-4803

3.1.2 NATIONAL ORGANIZATION ON FETAL ALCOHOL SYNDROME

Prevention organization focused on raising awareness as well as supporting families with FAS.



https://www.nofas.org/

3.1.3 PUBLIC AWARENESS FACT SHEET ON FAS FROM NOFAS



http://www.nofas.org/wpcontent/uploads/2012/10/NOFAS-FASD-What-Everyone-Should-Know-2012.pdf

3.1.4 THE ARC: FETAL ALCOHOL SPECTRUM DISORDERS PREVENTION PROJECT



- Provider training opportunities on FASD
- Summary of current knowledge about the impact of alcohol use during pregnancy
- Association of Reproductive Health
 Professionals: Fetal Alcohol Spectrum Disorders
 Consensus Meeting, Meeting Report 2015

3.1.5 SUBSTANCE ABUSE AND MENTAL HEALTH SERVICES ADMINISTRATION: TREATMENT IMPROVEMENT PROTOCOLS



https://store.samhsa.gov/series/tip-series-treatmentimprovement-protocols-tips

3.1.6 EVIDENCE-BASED "CHOICES" CURRICULUM FOR FASD PREVENTION



https://www.cdc.gov/ncbddd/fasd/documents/facilitatorguide.pdf

3.2 Patient Materials

3.2.1 TODAY IS FOR ME

Public health campaign from the NH Charitable Foundation and the Perinatal Substance Exposure Task Force to increase awareness of the dangers of consuming alcohol and marijuana during pregnancy. Includes both print and online resources.



https://todayisfor.me/pregnant-or-planning/alcohol-facts/

3.2.2 CENTERS FOR DISEASE CONTROL INFORMATION AND INFOGRAPHICS

https://www.cdc.gov/ncbddd/fasd/alcohol-use.html
https://www.cdc.gov/vitalsigns/fasd/index.html
https://www.cdc.gov/vitalsigns/fasd/infographic.html/#graphic1

"Think Before You Drink" (Brochure)
https://www.cdc.gov/ncbddd/fasd/documents/
ThinkBeforeYouDrinkbrochure.pdf

"An Alcohol-Free Pregnancy is the Best Choice for your Baby" https://www.cdc.gov/ncbddd/fasd/documents/FASDBrochure_final.pdf

"Alcohol use in pregnancy" (fact sheet)
https://www.cdc.gov/ncbddd/fasd/documents/
fasd_alcoholuse.pdf

Order free fact sheets for patients from CDC: https://www.cdc.gov/ncbddd/fasd/factsheets.html

3.2.3 MARCH OF DIMES




https://www.marchofdimes.org/pregnancy/ alcohol-during-pregnancy.aspx



https://www.marchofdimes.org/complications/fetalalcohol-spectrum-disorders.aspx

3.2.4 NATIONAL ORGANIZATION ON FETAL ALCOHOL SYNDROME

Prevention factsheet



https://www.nofas.org/wpcontent/uploads/2014/05/Facts-prevention.pdf

3.2.5 THE ARC: FETAL ALCOHOL SPECTRUM DISORDERS PREVENTION PROJECT



http://www.thearc.org/learn-about/fasd

4. Tobacco

- Nicotine readily crosses the placenta, and concentrates in fetal blood, amniotic fluid, and breast milk. Concentrations in the fetus can be as much as 15 percent higher than maternal levels (NIDA, 2012)
- Growth restriction seen in infants of mothers who smoke reflect a dose-dependent relationship—the
 more the woman smokes during pregnancy, the greater the reduction of infant birth weight (NIDA,
 2012)
- Tobacco use is associated with greater impact on birthweight than illicit drug use (Bailey, et al 2012)
- Among women with opioid use disorders, over 90% smoke (Winklbauer, 2008)
- Concurrent tobacco and opioid use is associated with earlier onset and increased severity of neonatal abstinence symptoms
- Research shows that treating tobacco use does not have a negative impact on recovery (Reid, et al, 2008)
- When smoking cessation interventions are provided during addiction treatment, the likelihood of long term recovery is increased by 25% (Prochaska, 2004)

Strategies for Providers

Pregnant women who smoke should be asked about their tobacco use at each prenatal visit and assisted to quit by providers. Women who are considering quitting should be referred to the tobacco helpline in their home state.

A simple approach may be used to address smoking during pregnancy:

- ASK every patient at each encounter about tobacco use and document status
- ASSIST every tobacco user to quit with a clear, strong personalized message about the benefits of quitting
- REFER patients who are ready to quit tobacco within the next 30 days to the appropriate Tobacco Helpline

4.1.1 QUICK REFERENCE FOR TOBACCO COUNSELING FROM CENTERS FOR DISEASE CONTROL



https://www.cdc.gov/tobacco/campaign/tips/partners/health/materials/twyd-5a-2a-tobacco-intervention-pocket-card.pdf

4.1.2 NEW HAMPSHIRE QUITWORKS

Services provided include phone counseling and nicotine replacement during pregnancy if prescribed



https://quitworksnh.org/

4.1.3 VERMONT 802QUITS

Includes incentives for each counseling all attended, phone counseling; nicotine replacement with Rx during pregnancy



http://802quits.org/providers/

4.1.4 STRATEGIES FOR TREATING TOBACCO USE FOR PATIENTS WITH OTHER ADDICTIVE DISORDERS

Mary Brunette, MD, Medical Director, Bureau of Behavioral Health, NH Department of Health & Human Services speaks about common myths about treating tobacco in the context of other addictive disorders



https://youtu.be/kOqwF4JkXK4

4.1.5 INFORMATION ON PRENATAL TOBACCO RISK

From the Centers for Disease Control (CDC):

https://www.cdc.gov/tobacco/basic_information/health_effects/pregnancy/

From the National Institute on Drug Abuse (NIDA): https://www.drugabuse.gov/publications/tobacco-nicotine-e-cigarettes/what-are-risks- smoking-during-pregnancy

From the American College of Nurse Midwives (ACNM): https://ourmomentoftruth.com/tag/smoking-cessation/

American College of Obstetricians and Gynecologists Committee Opinion on Tobacco Use and Women's Health: https://www.acog.org/clinical/clinical-guidance/committee-opinion/articles/2011/09/tobacco-use-and-womens-health

4.1.6 NO-COST VIRTUAL PROVIDER TRAINING ON BEST PRACTICE FOR SMOKING CESSATION

"Smoking Cessation for Pregnancy and Beyond: A Virtual Clinic" Sponsored by the CDC's Division of Reproductive Health, this continuing education offering allows providers to learn and practice evidence-based interventions for smoking cessation during and after pregnancy. Included is a free, online training module on e-cigarettes and pregnancy. Additional learning tools include interactive case simulations, minilectures from leading experts, interviews with real patients who have quit, and a variety of online office resources. This training is eligible for continuing medical education credit, AMCB CEUs for Nurse-Midwives, and for Maintenance of Certification credit for OB/GYN physicians.

4.2 Patient Materials

4.2.1 INFORMATION ON PRENATAL TOBACCO RISK

- Impact of tobacco on women and babies: https://quitnownh.org/pregnancy/
- Mobile text message support for quitting smoking during pregnancy: https://women.smokefree.gov/tools-tips-women/text-programs/smokefreemom
- General mobile text message pregnancy education and support: https://text4baby.org/
- Patient fact sheet from American College of Nurse Midwives (ACNM):
 http://ourmomentoftruth.com/your-health/smoking-womens-health-learn-the-facts/
- Smoking during pregnancy fact sheet from March of Dimes: http://www.marchofdimes.org/pregnancy/smoking-during-pregnancy.aspx

4.2.2 NEW HAMPSHIRE QUITNOW

Services provided include phone counseling and nicotine replacement during pregnancy if prescribed



https://quitnownh.org/category/i-want-to-quit/

4.2.3 VERMONT 802QUITS

Includes incentives for each counseling all attended, phone counseling; nicotine replacement with Rx during pregnancy



https://802quits.org/home/i-want-to-quit/free-quit-help-for-you-and-your-baby/

4.2.4 EPA SMOKE-FREE HOMES COMMUNITY ACTION TOOLKIT



https://www.epa.gov/sites/production/files/2014-08/documents/community action kit.pdf

4.2.5 EPA "SMOKE FREE HOME PLEDGE" FOR FAMILIES



https://www.epa.gov/sites/production/files/2015-09/documents/certificate_en.pdf

4.2.6 PATIENT EDUCATION FACT SHEET FROM AMERICAN COLLEGE OF NURSE MIDWIVES (ACNM)



https://ourmomentoftruth.com/your-health/smoking-womens-health-learn-the-facts/

4.2.7 SMOKING DURING PREGNANCY FACT SHEET FROM MARCH OF DIMES



http://www.marchofdimes.org/pregnancy/smoking-duringpregnancy.aspx

5. Methamphetamine and Other Stimulant Use

Optimal pregnancy outcomes for women with stimulant use disorders are associated with **abstinence**. Recognizing that complete abstinence is sometimes not attainable, a harm reduction approach based on maximizing information and support for the pregnant woman is essential.

Prenatal stimulant use is not associated with an increased rates of congenital anomalies, but is associated with lower birth weight and small for gestational age infants. The impact of stimulant use on pregnancy outcomes such as abruption, hypertension, and hemorrhage is poorly understood (ACOG, 2019).

Maternal impacts

- Weight loss
- Anxiety
- Tachycardia
- Hypertension
- Permanent cardiac injury with long term use
- Physiologic dependence

Neonatal impacts

- Low birthweight
- Reduced head circumference
- Small for gestational age

Child development

- Attention deficits
- Problems with memory

In contrast to OUD, evidence-based treatment for stimulant substance use disorders during pregnancy consists primarily of behavioral interventions, especially cognitive behavioral therapy. Heavy use of stimulants can result in severe psychiatric symptoms resembling psychosis, and in physiologic dependence. Withdrawal symptoms include significant irritability, anxiety, and depression, decreasing in severity over several weeks. An individualized plan of care is essential taking into account each patients' drug/alcohol use history, the presence of medical and co- occurring mental health conditions, social needs, family responsibilities, and preferences.

5.1 Patient Materials

5.1.1 MARCH OF DIMES RESOURCES



Amphetamines and club drug use:

 $\frac{https://www.marchofdimes.org/pregnancy/street-drugs-}{and-pregnancy.aspx}$

Cocaine use:

http://www.marchofdimes.org/pregnancy/cocaine.aspx

5.1.2 AMERICAN COLLEGE OF OBSTETRICIANS AND GYNECOLOGISTS

Committee Opinion: Methamphetamine Abuse in Women of Reproductive Age



https://www.acog.org/clinical/clinical-guidance/committeeopinion/articles/2011/03/methamphetamine-abuse-inwomen-of-reproductive-age

6. Counseling Women about Polysubstance Use

Optimal pregnancy outcomes for women with opioid use disorders are associated with **treatment** with methadone or buprenorphine and **abstinence** from other substances, including tobacco, alcohol, marijuana, and other substances of abuse. However, recognizing that complete abstinence is sometimes not attainable, a harm reduction approach based on maximizing information and support for the pregnant woman is essential.

Pregnancy risks associated with polysubstance use

- Placental insufficiency
- <u>Preterm labor</u>
- <u>Miscarriage</u>
- <u>Stillbirth</u>

Neonatal impacts

- Premature birth
- · Low birthweight
- Reduced head circumference
- Birth defects (alcohol, benzodiazepines)
- Perinatal infection, including Hepatitis B, C, and HIV
- Increased duration and severity of <u>Neonatal abstinence syndrome (NAS/NOWS)</u>

Child development

- Delayed growth
- <u>Sudden infant death syndrome (SIDS)</u>
- Learning and behavior problems

In contrast to OUD, evidence-based treatment for other substance use disorders during pregnancy consists primarily of behavioral interventions, especially cognitive behavioral therapy. Heavy use of some substances, specifically alcohol or benzodiazepines, can result in physiologic dependence requiring medically managed detoxification (alcohol) or tapering (benzodiazepines). Factsheet 6 of SAMHSA's Clinical Guidance for the Treatment of Pregnant and Parenting Women with Opioid Use Disorder and their Infants includes a summary table describing recommended treatment approaches for perinatal substance use disorders other than OUD (SAMHSA, 2018, p. 48). An individualized plan of care is essential taking into account each patients' drug/alcohol use history, the presence of medical and co- occurring mental health conditions, social needs, family responsibilities, and preferences.

6.1.1 MARCH OF DIMES



Cocaine:

http://www.marchofdimes.org/pregnancy/cocaine.aspx Street drugs:

https://www.marchofdimes.org/pregnancy/street-drugsand-pregnancy.aspx

Marijuana:

http://www.marchofdimes.org/pregnancy/marijuana.aspx

Prescription opioid abuse:

 $\frac{http://www.marchofdimes.org/pregnancy/prescription-}{opioids-during-pregnancy.aspx}$

Tobacco:

http://www.marchofdimes.org/pregnancy/smoking-duringpregnancy.aspx

Alcohol: http://www.marchofdimes.org/pregnancy/alcohol-during-pregnancy.aspx

7. Counseling Women about Risks of Synthetic Cathinones ("Bath Salts")

In Europe, Canada, and the northeastern and central U.S, the use of a group of stimulant-like chemicals commonly known as "bath salts" or "salts" is increasing. These compounds are described generally as synthetic cathinones, but what is sold often varies in chemical makeup due to manufacturing in unregulated labs. The most common chemical constituent of "bath salts" is methylenedioxypyrovalerone (MDPV), which is difficult to detect through standard testing approaches. These compounds are highly toxic with potentially life-long effects.

Key points:

- Bath salts are available via the internet as a powder which can be swallowed, snorted, or injected
- This group of compounds is highly toxic, impacting the central and autonomic nervous systems, the cardiovascular system, and renal and hepatic function (White et al, 2016; Imam, et al, 2013; Banks, et al, 2014; Winder, et al 2011)
- Immediate symptoms following bath salts ingestion can include
 - o Euphoria and sexual excitement
 - o Paranoia
 - Confusion
 - o Hallucinations and blurred vision
 - o Hyperthermia
 - o Profuse sweating
 - Muscle twitching or seizure
 - o Tachycardia and chest pain
 - o Hypertension
 - o Decreased peripheral circulation
- Long term effects may include
 - o Depression and suicidality
 - o Psychosis
 - o Kidney damage or failure
 - o Skin breakdown at injection site, rash, cellulitis
 - o Muscle injury
 - o Tolerance and withdrawal
- Risks of bath salts ingestion during pregnancy are unknown but given the physiological effects of the chemical, highly concerning given the autonomic and cardiovascular symptoms which can develop (see Gray and Holland, 2014)
- Treatment is supportive, and patients should be linked to intensive outpatient or residential treatment programs
- Routine toxicology tests are unable to reliably detect cathinones, and tests sent out to specialty laboratories have high false negative rates.

7.1 Provider Materials

7.1.1 NATIONAL INSTITUTE ON DRUG ABUSE



From the National Institute on Drug Abuse:

https://www.drugabuse.gov/publications/drugfacts/synthetic-cathinones-bath-salts

https://teens.drugabuse.gov/drug-facts/bath-salts

7.2 Patient Materials

7.2.1 A DRUG CALLED "BATH SALTS" BROCHURE (ENGLISH)

Please contact NNEPQIN for Spanish version.



http://www.nnepqin.org/wpcontent/uploads/2018/08/BathSalts_bifold4x9_press4.pdf



SECTION 3:

Tools to Support Patient Needs

Section 3: Tools to Support Patient Needs

Treatment of a pregnant patient with a substance use disorder goes beyond standard medication assisted treatment and recovery supports. This section provides an overview of the necessary tools to support the patient, including planning for the future beyond birth as well as addressing any underlying comorbidities and risk factors.

1. Breastfeeding

- 1.1. Provider Materials
 - 1.1.1. <u>AAP Committee on Drugs. The Transfer of Drugs and Therapeutics Into Human Milk:</u>
 An Update on Selected Topics
 - 1.1.2. LactMed. Drug and Lactation Database
- 1.2. Patient Materials
 - 1.2.1. <u>ASAM Brochure: Childbirth, Breastfeeding and Infant Care: Methadone and Buprenorphine</u>

2. Infectious Diseases

- 2.1. Hepatitis
 - 2.1.1. Hepatitis A
 - 2.1.2. Hepatitis B
 - 2.1.3. Hepatitis C
 - 2.1.4. Provider Materials
 - 2.1.4.1. The ABCs of Hepatitis
 - 2.1.4.2. Hepatitis A Questions and Answers for Health Professionals
 - 2.1.4.3. Recommendations for Screening and Follow Up of Patients at Risk for Hepatitis B
 - 2.1.4.4. Interpretation of Hepatitis B Serologic Test Results
 - 2.1.4.5. Information on Pregnancy and HCV Infection
 - 2.1.4.6. Interpretation of HCV Test Results
 - 2.1.5. Patient Materials
 - 2.1.5.1. <u>Hepatitis A Factsheet</u>
 - 2.1.5.2. FAQ-Hepatitis B and Hepatitis C
 - 2.1.5.3. Prenatal Exposure to Hepatitis B (Educational Slide Show)
 - 2.1.5.4. Hepatitis C Factsheet
 - 2.1.5.5. Hepatitis C-Q&A for the Public
 - 2.1.5.6. Hepatitis C in Pregnancy Video

2.2. <u>HIV</u>

- 2.2.1. Provider Materials
 - 2.2.1.1. <u>AIDSInfo</u>
 - 2.2.1.2. <u>UCSF HIVE</u>
 - 2.2.1.3. NIH Perinatal Treatment Guidelines
 - 2.2.1.4. CDC Information About PrEP
 - 2.2.1.5. CDC Information on HIV and Pregnancy (Provider)
- 2.2.2. Patient Materials
 - 2.2.2.1. CDC Information on HIV
 - 2.2.2.2. FAQs About HIV and Pregnancy
 - 2.2.2.3. What Women Need to Know about Pregnancy and HIV Treatment
 - 2.2.2.4. CDC Information About PrEP

3. Plans of Safe Care (POSC)

- 3.1. Federal Legislation
- 3.2. Provider Materials
 - 3.2.1. <u>Template</u>
 - 3.2.2. <u>Guidance document</u>
 - 3.2.3. <u>Implementation checklist</u>
 - 3.2.4. <u>Fact sheet</u>
 - 3.2.5. <u>Services list and Map</u>
 - 3.2.6. <u>Provider Letter</u>
 - 3.2.7. Webinar
- 3.3. Patient Materials
 - 3.3.1. POSC Patient Brochure (English and Spanish)

4. Postpartum Care

- 4.1. 10 Best Practices in Contraceptive Counseling
- 4.2. Provider Materials
 - 4.2.1. ACOG Committee Opinion #736, Optimizing Postpartum Care
 - 4.2.2. Bedsider Birth Control Support Network
- 4.3. Patient Materials
 - 4.3.1. Bedsider Method Explorer

1. Breastfeeding

Breastfeeding should be encouraged for women on medication assisted treatment with either buprenorphine or methadone, in the absence of maternal or infant medical contraindications (World Health Organization, 2014; Kocherlakota, 2014).

- Breastfeeding is associated with decreased length and severity of neonatal abstinence syndrome (Abdel-Latif, 2006)
- Women who have experienced sexual trauma may be reluctant to breastfeed and their wishes must be respected. The option to feed pumped breast milk may be more acceptable
- Breastfeeding may be complicated by NAS symptoms; therefore, support of a certified lactation consultant or other experienced provider is highly recommended
- Continued alcohol and non-prescribed drug use carry potential risk to both the mother and
 the breastfeeding infant. However, substance use is not necessarily a contraindication to
 breastfeeding (WHO 2014). Therefore, a recommendation to abstain from breastfeeding
 should be made only if a woman expresses intent to continue substance use and declines
 appropriate treatment (see NNEPQIN Breastfeeding Guidelines for Women with a Substance
 Use Disorder for discussion of risks associated with specific substances)
- Rapid urine drug screening is associated with a significant rate of false positives and confirmatory testing should be performed if results are inconsistent with what woman reports

SUBSTANCES FOR WHICH ADVERSE EFFECTS ON THE BREASTFEEDING INFANT HAVE BEEN REPORTED

Adapted from: AAP COMMITTEE ON DRUGS. The Transfer of Drugs and Therapeutics into Human Milk: An Update on Selected Topics. *Pediatrics*. 2013. **Consult source for substance specific references.**

Drug	Reported Effect or Reason for Concern*	
Alcohol	Impaired motor development or postnatal growth, decreased milk consumption, sleep disturbances. Occasional, limited ingestion (0.5 g alcohol/kg/d; equivalent to 8 oz wine or 2 cans of beer per day) may be acceptable	
Amphetamines	pertension, tachycardia, seizures. In animal studies of postnatal exposure, ag term behavioral effects, including learning and memory deficits and ered locomotor activity, were observed	
Benzodiazepines	Accumulation of metabolite, prolonged half-life; chronic use not recommended	
Cocaine	Intoxication, seizures, irritability, vomiting, diarrhea, tremulousness	
Heroin	Withdrawal symptoms, tremors, restlessness, vomiting, poor feeding	
LSD	Potent hallucinogen, passes through blood/brain barrier easily; research limited	
Methamphetamine	Potentially fatal, persists in breast milk for 48 h	
Methylene dioxy- methamphetamine (ecstasy)	Closely related products (amphetamines) concentrated in human milk	
Marijuana (cannabis)	urodevelopmental effects, delayed motor development, lethargy, less quent and shorter feedings, high milk-plasma ratio in heavy users	
Phencyclidine (PCP)	Potent hallucinogen, intoxication	
Tobacco	Nicotine exposure, reduction in milk supply, second and third hand smoke exposure	

^{*}In addition to effect of substance, alteration in maternal judgment or mood may impact ability to care for infant.

1.1 Provider Materials

1.1.1 AAP COMMITTEE ON DRUGS. THE TRANSFER OF DRUGS AND THERAPEUTICS INTO HUMAN MILK: AN UPDATE ON SELECTED TOPICS.

Pediatrics. 2013;132:3:e796-e809.



http://pediatrics.aappublications.org/content/132/3/e796.

1.1.2 LACTMED. DRUG AND LACTATION DATABASE



https://www.ncbi.nlm.nih.gov/books/ NBK501922/?report=classic

1.2 Patient Materials

1.2.1 ASAM BROCHURE: CHILDBIRTH, BREASTFEEDING AND INFANT CARE: METHADONE AND BUPRENORPHINE



http://pcssmat.org/wp-content/uploads/2013/10/ASAM-WAGBrochure-Opioid-Labor_Final.pdf

2. Infectious Diseases

2.1 Hepatitis

2.1.1 HEPATITIS A

Hepatitis A is an acute viral infection of the liver. In 2019, an outbreak of hepatitis A in New Hampshire occurred initially among people who were homeless or using drugs. In order to prevent the development of an epidemic, immunization was therefore widely promoted in these two communities. Unlike hepatitis B and C, which are primarily blood born, hepatitis A is spread through fecal-oral or other close physical contact. It can persist for months outside the body and can be destroyed by washing surfaces with chlorine solution.

Hepatitis A has an average incubation period of 28 days and can last from weeks to months. Severe morbidity and rarely mortality are most likely to occur in those with co-occurring liver disease (hepatitis C or immune compromise. Unlike hepatitis C, infection is typically symptomatic, including the following:

- Fever
- Fatigue
- Loss of appetite
- Nausea
- Vomiting
- Abdominal pain
- Dark urine
- Diarrhea
- Clay-colored bowel movements
- Joint pain
- Jaundice

Immunization

The U.S. Centers for Disease Control (CDC) recommends immunization of members of high risk groups, including people who use drugs (whether by injection or not). Testing for immunity to hepatitis A is not required prior to vaccination, and vaccine may be after probable exposure to Hepatitis A. Both the hepatitis A vaccine and combination hepatitis A/B vaccine may be given during pregnancy when indicated. Please see the CDC adult vaccination recommendations and schedule for more information about indications, precautions and contraindications: https://www.cdc.gov/vaccines/schedules/hcp/imz/adult -shell.html

2.1.2 HEPATITIS B SCREENING & DIAGNOSIS

Patients with opioid use disorders, a history of injection drug use or inhalation ("snorting"), non-professional tattoos or piercings, or sexual or household contact with people with hepatitis B or injection drug history should be screened for hepatitis B virus (HBV).

Increased injection drug use has led to a rise in the prevalence of Hepatitis B due to injection drug use in some regions of the United States (see

https://www.cdc.gov/hepatitis/statistics/2015surveillance/pdfs/2015HepSurveillanceRpt.pdf)

Standard prenatal labs include screening for HBsAg (hepatitis B surface antigen, indicating the presence of active infection). Persons at risk for HBV infection should also be tested for anti-HBc (hepatitis B core antibody, indicating previous or current infection) and anti-HBs (hepatitis B surface antibody, indicating immunity from either disease or vaccination). This additional testing determines whether the person is vulnerable to infection and should be offered vaccination (CDC, 2017). Additional information about hepatitis B serologic testing, including clinical guidelines for perinatal management, see: https://www.cdc.gov/hepatitis/hbv/pdfs/SerologicChartv8.pdf

Patients testing negative for HBsAb (Hepatitis B surface antibody) are not immune, and should be offered immunization. The combination Hepatitis-B/Hepatitis A vaccine has the advantage that it provides immunization against both, however, 3 doses are required to be fully effective.

Immunization is recommended during pregnancy because the benefits in terms of averting infection outweigh hypothetical risks, see adult immunization schedule:

https://www.cdc.gov/vaccines/schedules/hcp/imz/adult -shell.html

Patients who test positive for HBsAg should be referred for further evaluation and management to an infectious disease specialist, gastroenterologist, or hepatologist.

Patients who test positive should receive the following information:

- Hepatitis B is a chronic disease of the liver which can cause permanent liver damage.
- Hepatitis B is highly contagious, and precautions are necessary to prevent transmission to partners and household members. All household members should be screened and offered immunization if non-immune.
- HBV is spread through contact with semen or vaginal secretions (CDC, 2016). Condoms should be used for sexual activity involving exposure risk.
- Avoid sharing razors, toothbrushes, etc. Hepatitis B is not spread through kissing an infected person, eating or preparing food, or via the respiratory route.
- Infants exposed to hepatitis B prenatally should receive hepatitis B immunoglobulin (HBIG) and HBV immunization immediately after birth. Without prophylaxis, an estimated 40% of exposed newborns will develop chronic hepatitis B. The need for treatment should be discussed prenatally and the delivery hospital notified in preparation (see algorithm: https://www.cdc.gov/hepatitis/hbv/pdfs/PrenatalCareProviderPoliciesAndProcedures.pdf).
- Breastfeeding is not contraindicated in the context of hepatitis B infection (CDC, 2016); however, breastfeeding is not recommended if nipples are bleeding, or open lesions present.

2.1.3 HEPATITIS C DIAGNOSIS & TREATMENT

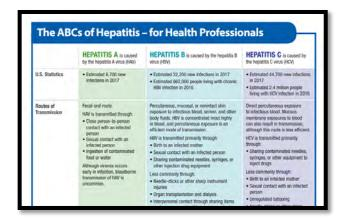
KEY POINTS

- 1) All patients with opioid use disorders, history of injection drug use or inhalation ("snorting"), or non-professional tattoos or piercings should be screened for the hepatitis C virus (HCV). People who are HCV antibody positive should have follow-up viral load testing to determine whether chronic active disease is present. Testing for HCV *genotype* is optional during pregnancy, as it will not change perinatal management, but is useful to guide treatment after delivery.
- 2) Patients who are viral load positive should receive the following information:
 - a. Hepatitis C is a chronic disease of the liver which should be treated to avoid liver damage. New medications for HCV are highly effective and have minimal side effects. They are not currently recommended for use during pregnancy or lactation
 - b. A positive viral load indicates that Hepatitis C is contagious, and precautions are necessary to prevent transmission to partners and household members
 - c. The rate of sexual transmission of HCV is estimated to be about 15% (CDC, 2016). Condom use is recommended unless a partner is already infected with the same HCV genotype
 - d. Avoid contact with the blood of an infected person, including sharing razors, toothbrushes, etc.
- 3) The rate of vertical transmission from mother to fetus is around 6% (CDC, 2016), higher if the mother is also HIV positive. This rate is similar for vaginal and cesarean birth
- 4) There is no known case of transmission through breast milk (CDC, 2016). However, breastfeeding is not recommended if nipples are cracked or bleeding, or open lesions are present on the breast. CDC guidance is available at: https://www.cdc.gov/breastfeeding/disease/hepatitis.htm
- 5) Infants exposed to Hepatitis C prenatally should have follow up testing by their pediatric provider at 18 months of age (CDC, 2016)
- 6) People who have active Hepatitis C should be referred to a specialist or primary care provider with experience in hepatitis management

2.1.4 PROVIDER MATERIALS

2.1.4.1 The ABCs of Hepatitis


Centers for Disease Control (CDC)



https://www.cdc.gov/hepatitis/resources/professionals/pdfs/abctable.pdf

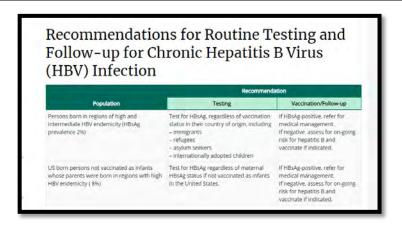
2.1.4.2 Hepatitis A Questions and Answers for Health Professionals

Centers for Disease Control (CDC)



https://www.cdc.gov/hepatitis/HAV/HAVfag.htm#general


2.1.4.3 Recommendations for Screening and Follow Up of Patients at Risk for Hepatitis B Centers for Disease Control (CDC)



https://www.cdc.gov/hepatitis/hbv/ HBV-RoutineTesting-Followup.htm

2.1.4.4 Interpretation of Hepatitis B Serologic Test Results


Centers for Disease Control (CDC)



https://www.cdc.gov/hepatitis/hbv/pdfs/ SerologicChartv8.pdf

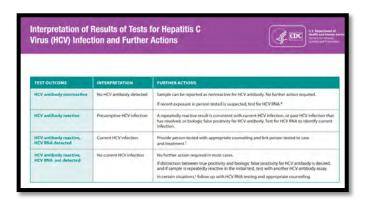
2.1.4.5 Information on Pregnancy and HCV Infection

Centers for Disease Control (CDC)



https://www.cdc.gov/hepatitis/hcv/hcvfaq.htm#g1

2.1.4.6 Interpretation of HCV Test Results Centers for Disease Control (CDC)




https://www.cdc.gov/hepatitis/hcv/pdfs/hcv_graph.pdf

2.1.5 PATIENT MATERIALS

2.1.5.1 Hepatitis A Factsheet


Centers for Disease Control (CDC)



https://www.cdc.gov/hepatitis/HAV/HAVfaq.htm#general

2.1.5.2. FAQ Hepatitis B and Hepatitis C

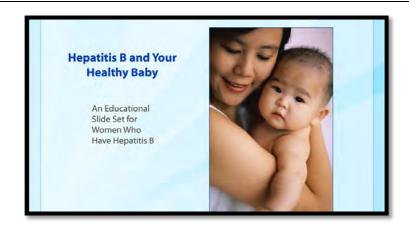
From the American College of Obstetricians and Gynecologists



https://www.acog.org/Patients/FAQs/Hepatitis-B-and-**Hepatitis-C-in-Pregnancy**

2.1.5.3 Prenatal Exposure to Hepatitis B (Educational Slide Show)


Centers for Disease Control (CDC)



https://www.cdc.gov/hepatitis/Partners/Perinatal/Presentati ons/HealthyBaby/HepB And YourHealthyBaby-eng.pdf

2.1.5.4 Hepatitis C Factsheet

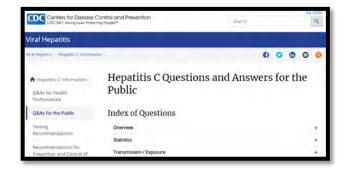
American College of Nurse Midwives



https://onlinelibrary.wilev.com/doi/epdf/10.1111/jmwh.12623

2.1.5.5 Hepatitis C-Q&A for the Public

Centers for Disease Control (CDC)



https://www.cdc.gov/hepatitis/hcv/cfaq.htm

2.1.5.6 Hepatitis C in Pregnancy Video

A conversation with Dr. Tim Lahey, Infectious Disease



https://dhmc.wistia.com/medias/dhsikydhv1

2.2 HIV Resources for Providers & Patients

All pregnant women should be screened for HIV at the onset of prenatal care. Women with risk factors for infection, including recent injection drug history, a partner who uses injection drugs, or are incarcerated, should also be screened in the third trimester. Because it is difficult to be sure who has ongoing risk, NNEPQIN recommends that all women with opioid use disorder should be rescreened for HIV towards the end of pregnancy. Screening at the time of delivery is acceptable if expedited results are obtainable within one hour at the delivery hospital, although earlier screening is preferred as it allows time to confirm results, initiate antiretroviral therapy during pregnancy, and develop a follow up plan for the newborn (https://aidsinfo.nih.gov/guidelines/html/3/perinatal-guidelines/0).

Women testing positive for HIV should be referred to an infectious disease specialist experienced in the treatment of HIV during pregnancy, and consent to disclose information to their infants' pediatric providers should be incorporated in the care plan to ensure appropriate follow up. Maternal Fetal Medicine consultation should be obtained and/or care transferred.

Pre-exposure prophylaxis (PrEP)

Pre-exposure prophylaxis helps people avoid infection with HIV and should be offered to anyone at risk, including people who use injection drugs or exposed through sexual contact with an HIV positive partner. PrEP consists of HIV medication taken daily to proactively lower risk of infection. When taken daily, PrEP reduces the risk of HIV transmission through sexual contact by greater than 90%, and from injection drug use by greater than 70% (https://www.hiv.gov/hiv-basics/hiv-prevention/using-hiv-medication-to-reduce-risk/pre-exposure-prophylaxis).

PrEP must be prescribed, and is covered by many insurance plans. A medication assistance program is available if PrEP is not covered by a specific insurance plan: https://www.gilead.com/purpose/medication-access/us-patient-access

2.2.1 PROVIDER MATERIALS

2.2.1.1 AIDSInfo

The U.S. Department of Health and Human Services site, a comprehensive resource for clinical guidelines, factsheets, and infographics to facilitate evidence-based care for people living with HIV



https://aidsinfo.nih.gov/

2.2.1.2 UCSF HIVE

University of California-San Francisco



https://www.hiveonline.org/

2.2.1.3 NIH Perinatal Treatment Guidelines



https://aidsinfo.nih.gov/guidelines/html/3/perinatalguidelines/0

2.2.1.4 CDC Information About PrEP

Available in Spanish as well



https://www.cdc.gov/hiv/basics/prep.html

2.2.1.5 CDC Information on HIV and Pregnancy (Provider)



https://www.cdc.gov/hiv/group/gender/pregnantwomen/

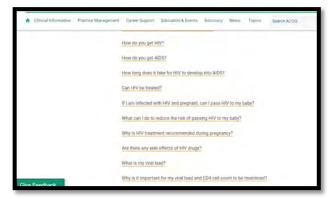
2.2.2 PATIENT MATERIALS

2.2.2.1 CDC Information on HIV



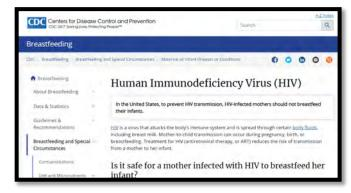
https://www.cdc.gov/hiv/basics/index.html

2.2.2.2 FAQs About HIV and Pregnancy American College of Obstetricians and Gynrcologists



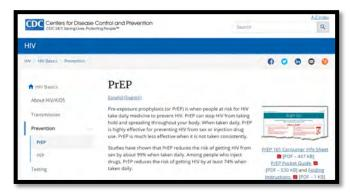
https://www.acog.org/Patients/FAQs/HIV-and-Pregnancy

2.2.2.3. What Women Need to Know about Pregnancy and HIV Treatment



https://www.cdc.gov/breastfeeding/breastfeeding-specialcircumstances/maternal-or-infant-illnesses/hiv.html

2.2.2.4. CDC Information About PrEP



https://www.cdc.gov/hiv/basics/prep.html

3. Plans of Safe Care (POSC)

3.1 Federal Legislation

Federal law requires that all infants determined to be affected by prenatal substance use must have a Plan of Safe Care in place at the time of discharge from the birth hospital. As amended in 2010, the Child Abuse Prevention and Treatment Act (CAPTA) requires states to include in their state plans an assurance that the State has in effect and is enforcing a State law, or has in effect and is operating a statewide program relating to child abuse and neglect that includes the development of a plan of safe care for the infant born and identified as being affected by illegal substance abuse or withdrawal symptoms, or a Fetal Alcohol Spectrum Disorder.

Title V, Section 503, "Infant Plan of Safe Care," of S. 524, "Comprehensive Addiction and Recovery Act of 2016" was signed into law on July 22, 2016. The bill amends CAPTA to address the health and substance use disorder treatment needs of the infant and affected family or caregiver; and to ensure the development and implementation by the State of monitoring systems regarding the implementation of plans to determine whether and in what manner local entities are providing, in accordance with State requirements, referrals to and delivery of appropriate services for the infant and affected family or caregiver.

The Comprehensive Addiction and Recovery Act of 2016 (CARA):

https://www.congress.gov/bill/114th-congress/senate-bill/524

Key points

- The required elements of the Plan of Safe Care (POSC) vary from state to state
- This requirement applies to exposure to substances that are both prescribed and not prescribed
- Includes neonatal withdrawal from buprenorphine or methadone prescribed for treatment of opioid use disorder
- Some states (NH, VT) have developed a template for the POSC which can be shared with women

The goal of the POSC is to list existing supports and coordinate referrals to new services to help infants and their families after hospital discharge. The POSC is developed by a woman and her family's care team. How the POSC is intended to be used subsequent to discharge varies by state and institution.

Federal legislation requires notification by states regarding the number of infants born with prenatal substance exposure (aggregated) and the proportion of these for whom a POSC was created. This is not equivalent to making a mandated report about any individual to child protective services, and the fact that an infant is born with prenatal exposure to drugs or alcohol does not itself require a mandated report per federal law, although state laws differ in this regard.

Both Vermont and New Hampshire have developed a dual pathway by which a hospital-based care team determines for any infant whether (1) a POSC is required due to prenatal substance exposure, and (2) whether a mandated report is also required. Details about these requirements and how to determine need can be found on the relevant state websites:

Vermont

- Information about the VT POSC process (patient-facing): https://dcf.vermont.gov/sites/dcf/files/FSD/Docs/Safe-Care-Mothers.pdf
- Flowchart describing the VT POSC process:
 https://dcf.vermont.gov/sites/dcf/files/FSD/Docs/CAPTA- Flowcharts.pdf
- VT POSC template: https://dcf.vermont.gov/sites/dcf/files/FSD/Docs/Hospital-Plan-Safe-Care.pdf

New Hampshire

- State Law: https://legiscan.com/NH/text/SB549/id/1728560
- Guidance Document: http://lviuw040k2mx3a7mwz1lwva5-wpengine.netdna-ssl.com/wp-content/uploads/2019/12/POSC GuidanceDocument 8-15-19.pdf
- Information about the NH POSC process: https://nhcenterforexcellence.org/governors-commission/perinatal-substance-exposure-task-force/plans-of-safe-care-posc/
- Frequently Asked Questions about the NH POSC: http://lviuw040k2mx3a7mwz1lwva5-wpengine.netdna-ssl.com/wp-content/uploads/2019/01/POSC_FAQ_v.6-1.pdf
- NH POSC template: http://lviuw040k2mx3a7mwz1lwva5-wpengine.netdna-ssl.com/wp-content/uploads/2019/01/POSC Template v.14 FillableForm-2.pdf


Maine

- Maine has not passed legislation regarding the care of substance affected infants since 2013. This law, LD 257, includes the following language:
- For each infant whom the department determines to be affected by illegal substance abuse or, to be suffering from demonstrating withdrawal symptoms resulting from prenatal drug exposure or to have fetal alcohol spectrum disorders, develop, with the assistance of any health care provider involved in the mother's or the child's medical or mental health care, a plan for the safe care of the infant and, in appropriate cases, refer the child or mother or both to a social service agency or voluntary substance abuse prevention service (HP 194-LD257, June 4, 2013)
- This is currently accomplished through notifying the Maine Office of Child and Family Services about the birth of an infant meeting the criteria described above.

3.2 Provider Materials

3.2.1 POSC TEMPLATE


The POSC includes private health information. For an electronic version of this form, visit: https://nhcenterforexcellence.org/governors-commission/perinatal-substance-exposure-task-force/plans-of-safe-care-posc/.



http://lviuw040k2mx3a7mwz1lwva5-wpengine.netdnassl.com/wpcontent/uploads/2019/07/FINAL_POSC_TemplateForm_7-12-19-1.pdf

3.2.2 GUIDANCE DOCUMENT


This document provides general guidance about Plans of Safe Care (POSCs) as well as answers to questions received from professionals related to Plans of Safe Care.



http://lviuw040k2mx3a7mwz1lwva5-wpengine.netdnassl.com/wpcontent/uploads/2019/08/POSC GuidanceDocument 8-15-19.pdf

3.2.3 IMPLEMENTATION CHECKLIST


Implementing a new process requires quality planning to systematically design a process that will work for your specific practice or site. Use the following checklist to identify and monitor activities to plan and implement Plans of Safe Care.



http://lviuw040k2mx3a7mwz1lwva5-wpengine.netdnassl.com/wpcontent/uploads/2019/01/FINAL_Implementation_Checklist-PRINTED-380.docx

3.2.4 FACT SHEET

Key Facts about Perinatal Substance Exposure

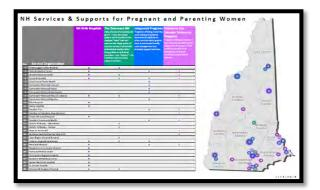


http://lviuw040k2mx3a7mwz1lwva5-wpengine.netdnassl.com/wp-content/uploads/2019/01/FINAL-POSC_FactSheet.pdf

3.2.5 POSC SERVICES LIST AND MAP



 $\frac{\text{https://lviuw040k2mx3a7mwz1lwva5-wpengine.netdna-}}{\text{ssl.com/wp-}} \\ \\ \text{content/uploads/2019/06/PregnantParentingServicesList} \\ \text{ 6-} \\ \underline{\text{20-19.pdf}}$



http://lviuw040k2mx3a7mwz1lwva5-wpengine.netdnassl.com/wp-

<u>content/uploads/2019/02/FINAL_MAP_ServicesSupports_Pr</u> egnantParenting_11x17.pdf

3.2.6 PROVIDER LETTER



http://lviuw040k2mx3a7mwz1lwva5-wpengine.netdnassl.com/wpcontent/uploads/2019/08/FINAL_POSC_ProviderLetter_7-15-19.pdf

3.2.7 WEBINAR

POSC 101



Recording: https://jsi.zoom.us/rec/play/7Jlkdr-rqDM3GdWU4wSDAPd4W9W_Lq6s0SNL86UOmkm0ACMDNAWkM-RBZfuhwYg-if33-m_iWiX2TgM?continueMode=true

Slides: http://lviuw040k2mx3a7mwz1lwva5-wpengine.netdna-ssl.com/wp-content/uploads/2020/01/POSC101Webinar.pdf

3.3 Patient Materials

3.3.1 POSC PATIENT BROCHURE (ENGLISH AND SPANISH)





English

Word format: http://lviuw040k2mx3a7mwz1lwva5-wpengine.netdna-ssl.com/wp-content/uploads/2020/02/FINAL POSC PatientBrochure English Word-2.docx

PDF Format: http://lviuw040k2mx3a7mwz1lwva5wpengine.netdna-ssl.com/wpcontent/uploads/2020/01/POSC PatientMaterial 1-10-20.docx.pdf

Spanish

Word format: $\frac{http://1viuw040k2mx3a7mwz1lwva5-wpengine.netdna-ssl.com/wp-}{}$

content/uploads/2020/02/FINAL POSC PatientBrochure Spanish Word-3.docx

PDF Format: $\frac{http://lviuw040k2mx3a7mwz1lwva5-wpengine.netdna-ssl.com/wp-}{ssl.com/wp-}$

content/uploads/2020/01/SPANISH POSC PatientBrochure 1-14-20.pdf

4. Postpartum Care

The postpartum period is a particularly vulnerable time for women who have substance use disorders due to rapid physiological changes, sleep deprivation, and family stress. Anxiety related to both internal and external factors is often high, and frequent visits for emotional support and problem solving are strongly recommended. The American College of Obstetricians and Gynecologists recommends a revised approach to postpartum care, including a postpartum visit within the first three weeks postpartum and a comprehensive exam at or before 12 weeks after delivery (ACOG, 2018). However, women with substance use disorders may benefit from additional support. Providers should consider scheduling an initial postpartum visit within 1-2 weeks after delivery, and biweekly until at least 6 weeks (SAMHSA, 2018; Alliance for Innovation in Maternal Health, 2018). A warm handoff to primary care should be made at the conclusion of postpartum care, whenever that occurs.

Postnatal visits may include usual obstetrical assessments, including healing from delivery itself and support for breastfeeding; as well as sequential screening for postpartum depression; intimate partner violence; assessment of material needs; and counseling for <u>tobacco cessation</u> if indicated.

Pregnancy intention and need for contraception should be assessed at each visit unless a woman received immediate postpartum long acting reversible contraception (LARC). The traditional 6-week postpartum period should be extended for women with OUD/SUD as continuity of relationships is critically important and this is a vulnerable time (ACOG, 2018).

NNEPQIN/AIM Checklist for Post-Discharge Care

- Close postpartum follow-up with frequent visits
 - o Review relevant portions of the Plan of Safe Care made at hospital discharge
 - o Rescreen and brief intervention for return to substance use
 - o Postpartum depression screening
 - Monitor for relapse
 - o Screen for intimate partner violence at 6 weeks and when indicated
 - Smoking cessation reinforcement or continued cessation counseling when indicated
 - Rescreen for social determinants of health and assess resource needs at each visit,
 - o coordinate with case worker/social service providers
 - Assist patient in scheduling appointments for infectious disease management when indicated
 - Facilitate transition for recovery-friendly primary care provider if not established
 - Breast-feeding support
 - Provide contraception and counsel on birth spacing (10 Best Contraceptive Practices;
 Postpartum Contraceptive Access Initiative (PCAI)
 - Consider providing support and services for longer than the traditional 6 week postpartum
 - o period (ACOG Committee Opinion #236)

Postpartum screening

We recommend the use of validated screening instruments for <u>depression</u>, <u>intimate partner</u> <u>violence</u>, and <u>social determinants of health</u> at each postpartum visit, as described elsewhere in this toolkit.

Supporting breastfeeding

Methadone, buprenorphine, and naloxone are all compatible with breastfeeding, and breastfeeding is highly recommended for infants at risk for neonatal opioid withdrawal (NAS/NOWS). Please refer to the <u>section on breastfeeding in this toolkit</u>

Family Planning

Immediate post-placental long acting reversible contraception (LARC) is a convenient option for women desiring long-term contraception that is compatible with breastfeeding. Placement under epidural anesthesia or trans-cesarean is particularly attractive for women who have a history of sexual trauma or/and experience anxiety related to pelvic examination. Clinicians providing care for women with substance use disorders should work to ensure that this option is available at the anticipated birth hospital, and offer it prenatally.

Whether prenatally or postpartum, conversation about pregnancy intention should always be conducted with respect and a shared decision-making approach which honors women's right to choose whether or not to use contraception. Using an approach which inquires about pregnancy intention, such as "One Key Question" https://powertodecide.org/one-key-question), rather than implying that a woman should use contraception, is respectful and aligned with the 10 best contraceptive practices included in this toolkit.

Transitions of care

Maternity care providers should ensure that women have access to medication assisted treatment for OUD and continuing SUD counseling as relapse risk is high and increases with time. If a woman leaves the SUD treatment program she had attended during pregnancy, it is important to help her find an alternate. Every effort should also be made to link women to a recovery-friendly primary care provider as well. Maternity care providers should continue to support women's health needs at least until this transition has occurred. Finally, maternity care providers can play an important role both prenatally and postnatally in ensuring that women establish pediatric care for their infants.

Working with treatment providers

Maternity care providers should request written consent from mothers with SUD/OUD to communicate with their treatment providers prenatally, and to confirm this consent postnatally. Treatment providers may need reassurance that both methadone and buprenorphine/naloxone are compatible with breastfeeding (SAMHSA, 2018). Most antidepressant medications are also compatible with breastfeeding, but if started in the maternity care context, the SUD treatment provider should be advised as there are potential interactions with psychiatric medications and methadone.

Referral to specialty care

Women diagnosed with chronic Hepatitis C during pregnancy should be referred to Infectious Disease or Gastroenterology/Hepatology specialists after delivery, as treatment is indicated as soon as breastfeeding is concluded. Women receiving antiretroviral therapy for HIV should be supported in continuing treatment, and should <u>not</u> breastfeed. Women who do not respond as expected to antidepressants should be referred to a psychiatric provider if possible for assessment and management recommendations.

Referral for home visiting and other services

At each postpartum visit, providers should ask about and assist women to follow up on referrals to public health nursing and other child and family services available in the community. *Please see additional references sections for literature.*





10 Best Practices in Contraceptive Counseling

Background

Origin

The 10 Best Practices in Contraceptive Counseling were developed to improve contraceptive use and help families prevent unintended pregnancies through a partnership between the Center for Latino Adolescent and Family Health at the NYU Silver School of Social Work and Planned Parenthood Federation of America.

In 2011, almost half of pregnancies nationwide were unintended, and 41% of those unintended pregnancies were due to inaccurate or inconsistent use of a birth control method. An additional 54% of unintended pregnancies were due to nonuse of any contraceptive method. The 10 Best Practices in Contraceptive Counseling provides an evidence-based framework for healthcare providers to use in discussing birth control options with patients, supporting them to use the method of their choice consistently and correctly so their reproductive life plans can be achieved.

Application for Women with SUDs

This framework is especially needed for women who use substances.. Among women with opioid use disorders, nearly 9 out of 10 pregnancies (86%) are unintended. For providers who are supporting women with substance use disorders (SUDs) through an existing pregnancy and birth, both the prenatal and post-partum periods are a crucial window to implement these practices and discuss future reproductive intentions and birth control options.

This protocol was created through a lens of reproductive justice, and is designed to maximize patient choice and autonomy. It is especially important to maintain this lens in counseling women with SUDs, who represent a marginalized population that has faced a history of contraceptive coercion.

Framework Design

The 10 Best Practices in Contraceptive Counseling were designed to be implemented in a healthcare setting that offers the full range of contraceptive options, including IUDs and implants, and can be delivered by a variety of staff, including healthcare assistants, nurses, doctors, etc. In cases in which the medical practice does not offer certain methods of contraception, the 10 Best Practices can still be delivered, along with a referral to someone who can provide the patient's chosen method.

Further Training

The following summary was adapted by Planned Parenthood of Northern New England (PPNNE) from an extensive full-day training protocol, and is not intended to replace the more in depth program. To inquire about receiving training on the 10 Best Practices in Contraceptive Counseling, please contact Whitney Parsons at PPNNE (whitney parsons@ppnne.org).

¹ Guttmacher Institute. (2016, September). Fact Sheet: Unintended Pregnancy in the United States. Retrieved from https://www.guttmacher.org/sites/default/files/factsheet/fb-unintended-pregnancy-us_0.pdf

² Heil SH, Jones HE, Arria A, et al. Unintended Pregnancy in Opioid-abusing Women. *Journal of substance abuse treatment*. 2011;40(2):199-202. doi:10.1016/j.jsat.2010.08.011.

Summary

The 10 Best Practices in Contraceptive Counseling:

#1	Demonstrate the "key three" attributes of an effective counseld -trustworthiness, expertise, and accessibility (TEA)	
#2	Use active as opposed to passive learning strategies to engage the patient in learning and remembering important points	
#3	Ask about pregnancy plans and offer resources	
#4	Simplify choice process	
#5	Make a plan for accurate use	
#6	Make a plan for side effects	
#7	Address lifestyle and broader context (POISE)	
#8	Make a plan for method switching	
#9	Talk about condoms for STI protection	
#10	Mention use of quick start	

Key Points:

- Through contraceptive counseling, providers can help patients prevent unintended pregnancy by helping them:
 - Choose a method that is best for them and their lifestyle,
 - o Be consistent and correct in the use of their chosen method, and
 - Make a plan for switching methods if they choose to in the future.
- A year-long study of over 1,300 women at three Planned Parenthood Health Centers evaluated the
 effectiveness of the 10 Best Practices in Contraceptive Counseling. Compared to those patients who did
 not receive the new counseling protocol, those who did receive the 10 Best Practices were:
 - o More likely to use birth control,
 - o More likely to use condoms plus another method of birth control,
 - More likely to choose an IUD or implant because they decided it was the best method for them,
 and
 - More positive about the person who provided the counseling, the process, and the health center itself.
- Providers must be cognizant of potential for reproductive coercion, and respect and support patient autonomy and decision-making.
 - Minority and low-income women are more likely to report being pressured to use a birth control
 method and limit their family size.
 - Providers are more likely to recommend IUDs to low-SES black and Latina women than to low-SES white women.⁴
- Patients will remember information and instructions better when they talk more and the provider talks less.

Dehlendorf, C., Rodriguez, M. I., Levy, K., Borrero, S., & Steinauer, J. (2010). Disparities in Family Planning. American Journal of Obstetrics and Gynecology, 202(3), 214–220. http://doi.org/10.1016/j.ajog.2009.08.022

⁴ Dehlendorf, C., Ruskin, R., Grumbach, K., Vittinghoff, E., Bibbins-Domingo, K., Schillinger, D., & Steinauer, J. (2010). Recommendations for intrauterine Contraception: A Randomized Trial of the Effects of Patients' Race/Ethnicity and Socioeconomic Status. *American Journal of Obstetrics and Gynecology*, 203(4), 319.e1–319.e8, http://doi.org/10.1016/j.ajog.2010.05.009

How and Why to Implement 10 Best Practices in Contraceptive Counseling:

 ${f 1}$ – Demonstrate the "key three" attributes of an effective counselor – trustworthiness, expertise, and accessibility (TEA)

esearch says

Patients who see their provider as accessible are more likely to contact that provider and are less likely to experience gaps in protection when switching methods.

Research also shows that patients do not automatically think that counselors have expertise or are looking out for their patient's best interests. Counselors are more effective if they are seen as trustworthy, expert, and accessible.

What to say & do

- "We want to help you find the birth control method that's best for you." (trustworthiness)
- . "I have dealt with this before." (expertise)
- "We are here for you. Call us anytime and I
 or one of my co-workers will get back to
 you. Here's a card with my name on it and
 the health center's contact info," [Write
 your name on the card in front of the
 patient and give to patient.]
 (accessibility)

2 – Use active as opposed to passive learning strategies to engage the patient in learning and remembering important points

esearch says

People are more likely to remember important information when they actively process it as opposed to passively listen to it. For example, remembering how to accurately use a method is critical. Active processing of such information will help them recall it later,

What to say & do

- · Ask open-ended questions:
 - What questions do you have about this chart?
 - o How will you make sure that you...?
 - a Tell me more about that ...
 - So am I understanding you correctly that you want...?
- Ask patient to repeat important information back to you in their own words.

3 - Ask about pregnancy plans and offer resources

Pregnancy ambivalence-including among women who want to leave the prospect of having a baby to "chance"-is associated with gaps in protection, less accurate and consistent use of birth control, more method switching, and extended periods without using contraception.

What to say & do Ask the One Key Question": "Would you like to become pregnant in the next year?"

- If "no," discuss preventing pregnancy
- If "yes," discuss preconception care
- If patient is unsure, here are key points to communicate:
 - i. Pregnancy is healthiest when planned.
 - Being unsure can lead to gaps in protection.
 - iii. Making a Reproductive Life Plan is a great way to reflect on goals of having or not having children and to identify steps to take to reach those
 - iv. Continue counseling as usual

Additional Resources:

- One Key Question*- https://powertodecide.org/select360-consulting.
- Main, M. (2016). One Key Question: Would You Like to Become Pregnant in the Next Year? Northwest Bulletin: Family and Child Health, 30. Center of Excellence in Maternal and Child Public. Retrieved from https://depts.washington.edu/nwbfch/archives/one-key-question-would-you-become-pregnant-next-year.
- Delaware Health and Social Services- Division of Public Health. Adult Life Plan Brochure. Retrieved from http://dhss.delaware.gov/dhss/dph/chca/dphfpservices1c.html.
- U.S. Department of Health and Human Services: Office of Population Health. Preconception Health and Reproductive Life Plan. https://www.hhs.gov/opa/title-x-family-planning/preventive-services/preconceptionhealth-and-reproductive-life-plan/index.html.

4 - Simplify choice process

There are about a dozen methods of birth control and each method differs on about a dozen different dimensions. Patients must therefore wade through about 150 pieces of information to make a choice-an overwhelming task. Research shows that in situations where people are faced with information overload, they "jump around" from one piece of information to another and make decisions based on what is salient (what happens to come to mind at that particular moment), not what is important.

& do What to say

- SHOW: Star Chart of birth control options "This is a chart of all the birth control options. They are organized into three groups:
- . Group A methods are the best at preventing pregnancy and most convenient. They are inserted here at the health center by a clinician.
- Group B methods require some sort of action to work, like taking a pill every day, but are also very good at preventing pregnancy when used accurately.
- Group C methods still work to prevent pregnancy as long as you use them every time you have sex."
- "Are there any methods you would like to learn more about?"

Additional Resources

See Appendix 1: Star Chart

5 - Make a plan for accurate use

Using a method inaccurately or inconsistently undermines the efficacy of many methods. For example, the perfect use effectiveness rate of the pill is greater than 99% but the typical use effectiveness rate is 91%. This disparity is because of inaccurate and inconsistent use of the pill and translates into thousands of unintended pregnancies. Issues of use accuracy and consistency are critical to address

S do "How will you remember to take your method as described?" What to say

"What will you do if you make an error using your method?"

"How will you remember to pick up your refills?"

→ Discuss common errors made when using method the patient is considering.

6 - Make a plan for side effects

Switching methods is often associated with gaps in protection or switches to less effective methods. Side effects are one of the most common reasons patients give for switching methods.

What to say & do

- "Most side effects are temporary, usually lasting 2-3 months.
- I'm going to share a few common side effects. Tell me which, if any, might be hard for you and I'll help you make a plan to deal with them."
- → Discuss common side effects for the method the patient is considering

7 - Address lifestyle and broader context (POISE)

In addition to the attributes of a given contraceptive method, you need to make sure that the chosen method fits with the lifestyle and life circumstances of the patient, more generally. It is not enough to just talk about effectiveness, side effects, and other method characteristics. A good choice considers broader considerations as well.

What to say & do

- Pros and Cons: "What are the positives and negatives for you using this method?"
- Others' Views: "How would people important to you feel about you using this method?"
- Image: "How does this method fit with how you see yourself?"
- Self-Efficacy: "If you decided to use this method, how easy or hard do you think it would be for you to use it correctly?"
- Emotions: "What positive and/or negative feelings do you have about this method?

8 - Make a plan for method switching

Switching to a less effective method increases the risk of an unplanned pregnancy, sometimes substantially so. Research shows that if people have "action plans" ahead of time for what to do when encountering unanticipated difficult situations, they are more likely to cope with and resolve those situations effectively - in this case, by avoiding a gap in protection.

What to say & do "If you decided you wanted to switch, how would you switch to another method?"

[Call the health center and continue taking a method of birth control.]

9 - Talk about condoms for STI protection

STIs are widespread, far more than most people realize. There are over 8,000 new, serious infections in the United States every day. Some STIs, like herpes, are incurable and others, like HIV, are deadly. Some STIS do not show symptoms, but left untreated, can have serious health consequences. The methods most effective at preventing pregnancy offer no protection against STIs.

"This method doesn't prevent STIs so if you are concerned about that it's a good idea to use condoms."

10 - If possible, begin patient on chosen method that same day

What to say & do

What to say & do

For some birth control methods, women who start a method on the day of the clinic visit, instead of waiting for the next menstrual cycle or for another appointment, are more likely to start the method, use it correctly, and continue to use the method.

"We can start you on this method today so that you don't have any gaps in protection."

Appendix 1: Star Chart

Choosing a Method of Birth Control

Group A (Low-maintenance; health center sets it and you forget it)	Implant	****
	IUD (Hormonal)	***
	IUD (Non-hormonal)	****
	Sterilization (Vasectomy, Tubal Ligation, Essure)	***
Group B (Once every 3 months, monthly, weekly, daily)	Shot (Depo)	***
	Vaginal Ring	***
	Patch	***
	Pill	***
Group C (Must use every single time)	Male Condom	**
	Female Condom	**
	Diaphragm	**
	Sponge	**
	Cervical Cap	**
	Fertility Awareness Method	*
	Withdrawal	*
	Spermicides	*


Approximate effectiveness: \star \star \star = 99% \star \star = 91% \star = 85% \star = 75%

Remember, most of these methods do not protect against STDs. Use a condom to lower your chances of getting an STD.

Planned Parenthood®

4.2 Provider Materials

4.2.1 ACOG COMMITTEE OPINION #736, OPTIMIZING POSTPARTUM CARE



https://www.acog.org/clinical/clinical-guidance/committeeopinion/articles/2018/05/optimizing-postpartum-care

4.2.2 BEDSIDER BIRTH CONTROL SUPPORT NETWORK

Resources and educational materials for contraceptive practice



https://providers.bedsider.org/

4.3 Patient Materials

4.3.1 BEDSIDER METHOD EXPLORER

Interactive site with digital patient education materials



https://www.bedsider.org/methods

NNEPQIN

SECTION 4:

BEST PRACTICE IMPLEMENTATION AND QUALITY IMPROVEMENT

Section 4: Quality Improvement and Implementation Resources

Whether you're implementing new practices or reinforcing or updating existing practices, it is important to continuously evaluate the care you and your team provide patients. This section provides tools to assist practices who would like to assess the care they provide patients with substance use disorders.

- 1. Assessing the Quality of Care
 - 1.1 Provider Survey
 - 1.2 Care Improvement Questionnaire
- 2. Implementation Support for Perinatal SUD Care Management
 - 2.1 Best Practice Checklist for use in EMR
 - 2.2 <u>Buprenorphine Induction Algorithm</u>
- 3. Perinatal Substance Use Disorder Projects and Programs
- 4. Perinatal Opioid Use Learning Collaborative-Data Collection Materials
 - 4.1 Process Map
 - 4.2 Sample Demographics Form
 - 4.3 <u>Sample Outcomes Summary Form</u>
 - 4.4 Patient Tracking List

1. Assessing the Quality of Care

The following tools may be used by practices to assess the quality of care provided to pregnant patients. One tool assesses providers' attitudes towards patients' substance use. The second tool assesses a patient's experience receiving care from a practice. Results from these brief surveys may inform educational opportunities for providers, or adjustments to practice policies or protocols.

1.1 Provider Survey

This survey was developed by the National Centre for Education and Training on Addiction, Adelaide, South Australia.

Health Professional Attitudes Towards Licit and Illicit Drug Users: A Training Resource

Please answer the following questions as accurately as possible. All responses are completely anonymous. Thank you!

	Not at all	Moderately	Very
 To what extent are adverse life circumstances likely to be responsible for a person's problematic drug use? 			
2. To what extent in an individual personally responsible for their problematic drug use?			
3. To what extent do you feel angry towards people using drugs?			
4. To what extent do you feel disappointed towards people using drugs?			
5. To what extent do you feel sympathetic towards people using drugs?			
6. To what extent do you feel concerned towards people using drugs?			
7. To what extent do people who use drugs deserve the same level of medical care as people who don't use drugs?			
8. To what extent are people who use drugs entitled to the same level of medical care of people who don't use drugs?			
9. Which of the following best describes your role?			

1.2 Care Improvement Questionnaire

Developed by Dartmouth-Hitchcock Medical Center Team but heavily influenced by PROMIS questionnaires

Please answer the questions below as openly as possible. This is a completely anonymous survey and your honest feedback is really important to us.

Thank you for taking the time to let us know how we're doing!

This is a completely anonymous survey and your honest feedback is really important to us. Thank you for taking the time to let us know how we're doing!

In thinking about the care you received during your pregnancy, please answer the following questions as openly as possible:

1.	My prenatal care helped me feel ready to care for my baby	Not at all
		Slightly
		Somewhat
		Moderately
		Extremely
2.	I felt treated with dignity and respect	Never
		Almost never
		Occasionally/Sometimes
		Most of the time
		All the time
3. My care team explained things in a way that was easy to	Strongly disagree	
	understand	Disagree
		Neither agree or disagree
		Agree
		Strongly agree
4.	My care team was interested in what I had to say	Strongly disagree
		Disagree
		Neither agree or disagree
		Agree
		Strongly agree
5.	Was there anything you experienced during your hospital stay that you didn't feel adequately prepared for? If so, please describe.	
6.	What was the most helpful part of the care you received during your pregnancy?	
7.	What would you change about the care you received during your pregnancy?	

2. Implementation support for perinatal SUD care management

2.1 Best Practice Checklist for use in EMR

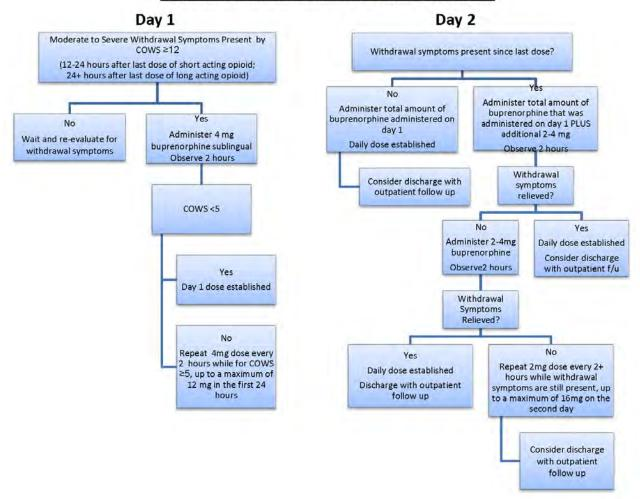
This checklist was developed as a tool used in a data collection learning collaborative facilitated by Dartmouth-Hitchcock.

Element	Date	Comments
Federal consent to share information with treatment provider		
HIV status		
HBsAg, HBcAb, HBsAb		
Hepatitis C antibody		
HCV viral load and genotype (if indicated)		
Hepatic Function Panel		
Serum Creatinine		
Institutional drug testing policy reviewed		
Plan of Safe Care introduced		
Behavioral Health		
Needs assessment / Care Management referral		
Risks of non-prescribed drugs and alcohol discussed		
Marijuana counseling		
Tobacco counseling/treatment		
Narcan discussed /offered		
Offer Hepatitis A or A/B vaccine		
Third Trimester		
Repeat HIV, HBsAg, HCVAb, GC/CT		
Ultrasound (growth/fluid)		
Urine toxicology with confirmation,		
(consent required)		
Ethyl glucuronide/ethyl sulfate (alcohol metabolites)		

Third trimester education	
Review Plan of Safe Care	
Review institutional drug testing policy	
NAS/newborn care	
Breastfeeding	
Pain management	
Family Planning	
Pediatrician identified	
Repeat Hepatitis A or A/B vaccine	
OTHER	

Source: Dartmouth-Hitchcock Medical Center

Buprenorphine Induction Algorithm (inpatient)



3. Perinatal Substance Use Disorder Project and Programs

		PERINATAL SU	BSTANCE USE DISORDE	R PROJECTS/PROGRA	MS (see below for des	cription of each)
Participating NH Hospitals and Other Providers	Community Served	Neonatal Abstinence Syndrome (NAS) Collaborative	Perinatal Opioid Use Disorder (OUD) Learning Collaborative	NH Pediatric Recovery Friendly Practices	21st C Cures Act - Integrated MAT for Pregnant & Postpartum Women	Patient Centered Outcomes Research Institute (PCORI)
Androscoggin Valley Hospital	Berlin	Х				
Coos County Family Health Center	Berlin	^	X		X	
			X X		^	X ^I
Valley Regional Pediatrics	Claremont			Х		
Concord Hospital	Concord	Х	X			X
Dartmouth-Hitchcock	Concord		X			X
Memorial Hospital Parkland Hospital	Conway	X	Х			Х
	Derry	X	14			
Garrison Women's Health	Dover	X	Х			Х
Wentworth Douglass Hospital	Dover /Somersworth	X			v	. v
Goodwin Community Health Center	-	X			Х	Х
Exeter Hospital	Exeter	X	v			V
Lamprey Health Care	Exeter Keene	X	X		X	X
Cheshire Medical Center (D-H Keene)		X X II				, A
Lakes Region General Healthcare	Laconia					
Alice Peck Day Memorial Hospital	Lebanon	x"	X ¹	Х		x ⁱ
Dartmouth-Hitchcock	Lebanon	Х	Х	Х	Х	Х
Littleton Hospital	Littleton	Х				
North Country Women's Health	Littleton		Х			
Catholic Medical Center	Manchester	Х	Х			
Elliot Hospital	Manchester	Х				
Manchester Community Health Center	Manchester		Х			X
Dartmouth-Hitchcock	Manchester/Bedford		Х		Х	X
Dartmouth-Hitchcock	Nashua		Х		Х	Х
Southern NH Medical Center	Nashua	X				
St. Joseph Hospital	Nashua	Х				
Newport Primary Care (affiliated w/New London Hospital)	Newport		X ⁱ	х		
Monadnock Community Hospital	Peterborough	х				
Speare Memorial Hospital	Plymouth	х				х
Portsmouth Hospital	Portsmouth	х				
Frisbee Memorial Hospital	Rochester	X				

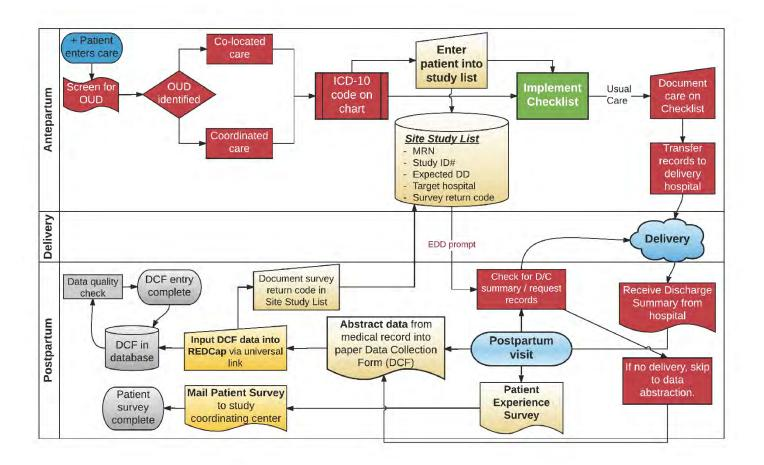
¹ Prenatal Care is provided by Dartmouth-Hitchcock at this site ⁸ Practice sites participated in NAS collaborative until Spring 2018 (birthing centers now closed)

Project / Program Collaborative focused Collaborative focused Integration of MAT Initiative focused on Observational research study to on improving prenatal building recovery-Description on optimizing including group and postpartum care friendly pediatric explore the impact of newborn outcomes therapy, care through simplified for women with OUDs practices to support coordination, peer integrated vs. referral-NAS Eat, Sleep, and optimizing healthy development recovery coaching, & based models of MAT Console (ESC) outcomes for their baby of children 0-3 whose other supports. on maternal & assessments, optimal and their family. caregiver(s) are neonatal outcomes. baby- and familyimpacted by addiction. centered nonpharmacologic care, and Plans of Safe/Supportive Care. Target Audience NNEPQIN providers Selected teams Selected NH pediatric Selected NH OB sites and community involved in practices NH, VT and ME; professionals implementing NNEPQIN currently under interested in Toolkit. recruitment. optimizing newborn care. Open/Closed Initiative Open Closed (Will be open to others after trial period) Contact Information Dr. Bonny Whalen Daisy Goodman Dr. Steven Chapman Dr. Julia Frew Daisy Goodman Daisy.J.Goodman@hitc Steven.H.Chapman Julia.R.Frew Daisy.J.Goodman@hit Bonny.L.Whalen @hitchcock.org @hitchcock.org @hitchcock.org chcock.org hcock.org Holly Gaspar holly.gaspar@hitchcoc k.org

4. Perinatal Opioid Use Learning Collaborative-Data Collection Materials

The following set of materials were developed by Dartmouth-Hitchcock and provided to participants of a data collection learning collaborative aimed at improving care for pregnant patients at-risk for, or experiencing substance use disorder.

4.1 Process Map



www.nnepqin.org/clinical-guidelines/

Universal Demographics Form	
Please complete this form for every OB patient	with OUD.
Care Site:	
Patient Study ID: Please assign each patient a unique Study ID. The Study ID should consist of <u>y our site 's two-letter</u> <u>identifier.</u>	
Estimated Date of Delivery:	(mm/dd/yy)
iMAT patient?	☐ Yes →☐ No →
→ If <u>iMAT patient</u> , did patient enter iMAT prenatally or postpartum.	☐ Prenatal ☐ Postpartum
→ If NOT iMAT patient , please indicate reason:	 □ Prefers no treatment □ Prefers external MAT provider □ Requires higher level of care □ iMAT not yet started, referred to external MAT prov. □ iMAT not yet started, seeing external MAT prov. □ Does not want ANY treatment or assistant at this time □ Unknown □ Other:
Date of first OB visit at your site:	(mm/dd/yy)
Mother's age at first OB visit:	years
Gestational age at first OB visit at your site:	weeks
Number of living children, not including this pregnancy:	
Race:	 □ White □ Black or African American □ Asian □ American Indian/Alaska Native □ Native Hawaiian or Other Pacific Islander □ Other: □ Unknown

Extend of a large	Hispanic or Latino origin
	□ Not Hispanic or Latino origin□ Other/Unknown
	- Other, officiown
	Private insurance
	☐ Medicaid only
	Medicare only
	☐ Medicare & Medicaid (dual eligible) ☐ Uninsured
	☐ Other
	Li Other
4.3 Sample Outcomes Summary Form	
Outcomes Summary	
Please complete for all OUD patients at 12 weeks	postpartum.
Did patient transfer care or become lost to follow	w ☐ Yes
up prior to delivery?	□ No
Date of delivery:	
	(mm/dd/yy)
Social/Behavioral Demographics	
Tobacco/nicotine use during pregnancy:	☐ Non-smoker
	☐ Former smoker
	☐ Smoked during pregnancy
	☐ Quit during pregnancy
	☐ Vaped during pregnancy
	☐ Used Smokeless tobacco
	\square Nicotine replacement therapy (NRT) \rightarrow
	☐ Unknown
	(check all that apply)
If <u>NRT</u> prescribed, please specify type:	Patch
	Gum
	☐ Lozenges
	Other
	(check all that apply)
Transportation status:	☐ Has own transportation (driver's license and car
	\square Receives ride from family member, friend, or
	partner
	Medicaid ride service
	Public transportation
	Unknown
	(check all that apply)

	Rents/owns (includes staying with partner) Staying with family member Staying with friend At risk for losing housing Incarcerated
	☐ Staying in shelter ☐ Unknown ☐ Other: heck all that apply)
Integrated MAT-OB Program Treatment History (skip	this section if not integrated)
Did patient continue iMAT program participation through at least 12 weeks postpartum?	☐ Yes ☐ No →
If <u>no</u> , please indicate reason for discontinuation:	
Number of iMAT program visits <u>prior to</u> delivery:	visits
Number of iMAT program visits <u>after</u> delivery (from delivery to 12 weeks postpartum):	visits
Additional comments on iMAT participation (optional):	
Prenatal Treatment History	
Did patient <u>transfer</u> care from another prenatal practice?	☐ Yes → ☐ No
<u>If transferred</u> , how many visits did patient have at previous provider?	☐ 1 visit ☐ More than 1 visit ☐ Unknown
If transferred, what was the gestational age at first OB visit at previous provider?	weeks
Was MAT treatment for OUD co-located?	☐ Yes ☐ No ☐ Not receiving MAT

L	☐ Methadone
Treatment for opioid use disorder during pregnancy:	☐ Buprenorphine (Subutex)
	☐ Buprenorphine/Naloxone (Suboxone)
	☐ Naltrexone, oral
	☐ Naltrexone, injectable
	☐ No MAT
	☐ Other/Unknown
	(check all that apply)
Is psychiatric diagnosis other than OUD included on	☐ Yes →
the problem list?	□ No
·	Unknown
lf <u>yes,</u> please specify psychiatric diagnosis:	Depression
	Anxiety
	☐ PTSD
	☐ Bipolar
	☐ ADHD/ADD
	☐ Eating disorder
	Other:
	(check all that apply)
Is patient being treated with a psychiatric	☐ Yes
medication?	□ No
	☐ Unknown
Did patient receive behavioral health counseling?	Yes
	□ No
	Yes
yes, was behavioral meanin counseling to rocated.	□ No
	L NO
Number of prenatal care visits at your site:	
	visits
Gestational age at first prenatal visit at your site:	
bestational age at mot prematal visit at your site.	weeks
Treatment history comments (optional):	
Treatment history comments (optional).	
Care Process Measures	
Is a substance use diagnosis included on the problem	☐ Yes
list?	□ No
Is the checklist present in the record?	☐ Yes →
	□ No

If yes, was checklist used?	☐ Yes ☐ No
Was information about the risk of non-prescribed drugs and alcohol given?	☐ Yes ☐ No
Was smoking cessation education and/or treatment given?	☐ Yes ☐ No
Was marijuana use discussed?	☐ Yes ☐ No
Was breastfeeding education given?	☐ Yes ☐ No
Was Naloxone (Narcan) discussed and Rx offered?	☐ Yes ☐ No
Was Plan of Safe Care discussed?	☐ Yes →☐ No
If <u>yes</u> , was a plan of safe care initiated?	☐ Yes ☐ No
Did domestic violence screening take place using a validated screener?	☐ Yes ☐ No
Checklist process comments (optional):	
Prenatal Screening	
Hepatitis C antibody screen:	□ Positive →□ Negative□ Not tested or results not available
Hepatitis C <u>viral load</u> screen (if Ab positive):	☐ Positive ☐ Negative ☐ Not tested or results not available
HIV screen:	☐ Positive ☐ Negative ☐ Not tested or results not available
Drug screening in Third Trimester for non-prescribed substances:	☐ Positive →☐ Negative☐ Not tested or results not available

If positive , please indicate substance(s):	 □ Alcohol □ Opioids (Heroin, Fentanyl, Buprenorphine, Other pain medications, Methadone) → □ Cannabis □ Spice (synthetic Cannabis) □ Cocaine □ Sedatives/Tranquilizers (Ambien, Benzodiazepines, Barbiturates) □ Amphetamines/Methamphetamines □ Bath Salts □ Ecstasy/MDMA □ GHB □ Ketamine □ Inhalants □ Over the counter medications □ Other: (check all that apply)
If <u>opioids</u> , please indicate opioid(s):	☐ Heroin ☐ Fentanyl ☐ Buprenorphine (non-prescribed) ☐ Methadone ☐ Other pain medications (e.g. oxycodone) (check all that apply)
Was patient screened (or re-screened) for hepatitis C in the third trimester?	☐ Yes ☐ No ☐ N/A already known
Was patient screened (or re-screened) for HIV in the third trimester?	☐ Yes ☐ No ☐ N/A already known
Was patient screened for sexually transmitted infections (gonorrhea, chlamydia, or syphilis)?	☐ Yes → ☐ No
Gonorrhea:	First trimester: Positive Negative Not tested Third trimester: Positive Negative Negative Not tested

Chlamydia:	First trimester: Positive Negative Not tested Third trimester: Positive Negative Not tested
Syphilis:	First trimester: Positive Negative Not tested Third trimester: Positive Negative Not tested
Prenatal Complications	
Was patient admitted during pregnancy for any	☐ Yes →
reason other than for delivery?	□ No
If <u>yes</u> , please specify reason for admission:	
Delivery Outcomes	
Was discharge summary received?	☐ Yes ☐ No
Mother's age in years at time of delivery:	years
Gestational age at delivery (weeks and days):	weeksdays
If <u><38 weeks</u> , please specify reason:	
Birthweight in grams:	grams
Was this a multiple or twin birth?	☐ Yes ☐ No
Mode of delivery:	 □ NSVD (nonsurgical vaginal delivery) □ Operative vaginal delivery (vacuum assisted/forceps) □ Cesarean section

Did patient experience severe maternal morbidity during hospitalization?	☐ Yes → ☐ No						
lf <u>yes</u> , please indicate type of maternal morbidity:							
Maternal length of stay during delivery hospitalization (elapsed time from delivery to discharge):	days						
If <u>>3 days</u> , please specify reason for prolonged stay:	□ Normal OB management□ Complications →						
If <u>complications</u> , please specify type:	☐ Prenatal ☐ Delivery-related ☐ Postpartum ☐ Other						
Drug screening for non-prescribed substances at time of delivery hospital admission:	☐ Positive → ☐ Negative ☐ Not tested or results not available						
If positive , please indicate substance type(s):	 □ Alcohol □ Opioids (Heroin, Fentanyl, Buprenorphine, Other pain medications, Methadone) → □ Cannabis □ Spice (synthetic Cannabis) □ Cocaine □ Sedatives/Tranquilizers (Ambien, Benzodiazepines, Barbiturates) □ Amphetamines/Methamphetamines □ Bath Salts □ Ecstasy/MDMA □ GHB □ Ketamine □ Inhalants □ Over the counter medications □ Other: (check all that apply) 						
If <u>opioids</u> used, please specify type of opioid(s):	☐ Heroin ☐ Fentanyl ☐ Buprenorphine ☐ Methadone ☐ Other pain medications (e.g. oxycodone) (check all that apply)						
What type of feeding was infant receiving at discharge?	☐ Breast milk ☐ Formula ☐ Unknown (check all that apply)						

Are APGAR Scores available?	☐ Yes → ☐ No
APGAR Scores (1, 5, and 10-minute):	1-minute:5-minute:10-minute:
Neonatal Outcomes	
Infant length of stay in hospital (days):	days
Did baby require NICU care?	☐ Yes → ☐ No ☐ Unknown
If <u>yes</u> , how many days were spent in NICU?	days
Did baby require medication to treat symptoms of neonatal abstinence syndrome (NAS)?	☐ Yes ☐ No
Did umbilical cord or meconium test positive for <u>non-</u> prescribed substances?	☐ Yes → ☐ No
If <u>positive</u> , please specify:	 □ Alcohol □ Opioids (Heroin, Fentanyl, Buprenorphine, Other pain medications, Methadone) → □ Cannabis □ Spice (synthetic Cannabis) □ Cocaine □ Sedatives/Tranquilizers (Ambien, Benzodiazepines, Barbiturates) □ Amphetamines/Methamphetamines □ Bath Salts □ Ecstasy/MDMA □ GHB □ Ketamine □ Inhalants □ Over the counter medications □ Other: (check all that apply)
If <u>opioids</u> used, please specify:	☐ Heroin ☐ Fentanyl ☐ Buprenorphine ☐ Methadone ☐ Other pain medications (e.g. oxycodone) (check all that apply)
Was infant referred to DCYF?	☐ Yes ☐ No

Was infant discharged home with mother?	☐ Yes ☐ No →If no, please indicate reason:
Postpartum Care	
Did postpartum visit occur within 8 weeks after delivery?	☐ Yes →☐ No →
<u>If yes</u> , please check all that apply:	☐ Visit within 2 weeks ☐ Visit within 4 weeks ☐ Visit within 6 weeks ☐ Visit within 8 weeks (check all that apply)
<u>If no</u> postpartum visit, please specify reason:	
What type of feeding was infant receiving at postpartum visit?	☐ Breast milk ☐ Formula ☐ Unknown (check all that apply)
Did patient receive contraception at hospital discharge?	☐ Yes ☐ No
If <u>yes</u> , please indicate type of contraception:	☐ IUD ☐ Nexplanon ☐ Depo ☐ Prescription
Tobacco/nicotine use at postpartum visit:	 Non-smoker Former smoker Smoking at the time of postpartum visit Quit during pregnancy Vaped Used smokeless tobacco Nicotine replacement therapy (NRT) → Unknown (check all that apply)
If <u>NRT</u> prescribed, please specify type:	☐ Patch ☐ Gum ☐ Lozenges ☐ Other (check all that apply)
Was patient continuing substance use treatment at time of postpartum visit?	☐ Yes ☐ No ☐ Unknown

4.4 Patient Tracking List

iMAT OB Patient Tracking List

Instructions: Please use this document to keep track of all eligible patients. Enter data into REDCap after each timepoint,

REDCap Data Collection Link:

www.redcap.hitchcock.org

								Data Collecti	on Timepoints			_		
						Ti			T3			T4		
				Intak	Intake Visit		38-39 Weeks Patient Demographics	Delivery Delivery	Newborn Data Infant Outcomes					
					Patient Demographics					Patient Demographics	Patient Demographics	Outcomes		
	MRN	EDC	Delivery HOSPITAL	Site-specific Patient ID	The same of	Gestational		Expected Date	ACTUAL Date	Expected Date			REDCap Data entry status:	REDCap Return Code
ex:	827374-6	09/09/18	DHMC	DH007	DZ/02/1B		UE/03/28	09/02/18	09/09/38	09/16/18	12/01/18	12/02/18	laitreg	-
1.														
7														
3						2	3							
ä														1
5.														
.0				1										
17														
8														*
-0														
10														
11														
12														
13:														
14														+

NNEPQIN

SECTION 5:

OTHER LEARNING OPPORTUNITIES FOR PROVIDERS

Section 5: Other Learning Opportunities

This section provides information on New Hampshire-based resources for providers looking to further develop their expertise around the perinatal care of pregnant patients with substance use disorders. This includes a task force from the Governor's Commission on Alcohol and Other Drugs, peer support, and various collaborative efforts.

- 1. Perinatal Substance Exposure Task Force of the Governor's Commission on Alcohol and Other Drugs
- 2. Center for Addiction Recovery in Pregnancy and Parenting and Provider to Provider Q&A service

Perinatal Substance Exposure Task Force of the NH Governor's Commission on Alcohol and Other Drugs



The mission of the Perinatal Substance Exposure Task Force is to identify, clarify, and inform the Governor's Commission about issues related to perinatal substance exposure: including ways to lessen barriers pregnant women face when seeking quality healthcare; aligning state policy and activities with best medical practices for pregnant and newly parenting women and their children; and increasing public awareness about the dangers of exposure to prescription and illicit drugs, alcohol and other substances during pregnancy.

For more information about the Task Force and how you can become involved, visit https://nhcenterforexcellence.org/governors-commission/perinatal-substance-exposure-task-force/

2. Center for Addiction Recovery in Pregnancy and Parenting and Provider to Provider Q&A service



Managed by Dartmouth-Hitchcock Medical Center, the Center for Addiction Recovery in Pregnancy and Parenting (CARPP) is a multidisciplinary network of experienced clinicians and researchers working together to support recovery from addiction for women who are pregnant and parenting, and to promote healthy growth and development in their children.

CARPP's work informs clinical services, research, education, and advocacy in the treatment of pregnant and parenting women and their young children who are impacted by substance use disorders. We support

providers who care for these families with resources and guidance for program implementation, with a particular focus on the impact of opioid use disorders.

In addition to curating and providing links to important resources, CARPP providers are available to answer questions from providers about the care of pregnant and parenting women with substance use disorders on its **provider to provider Q&A service**. This provider-to-provider service offers education and guidance by phone or email with the goal of increasing our collective capacity to care for this population in the community.

For more information about CARPP and its available supports, visit https://med.dartmouth-hitchcock.org/carpp.html



SECTION 6: ADDITIONAL REFERENCES

Section 6: Additional References

Opioids

- ACOG District II. Opioid Use Disorder in Pregnancy Bundle. Available at https://www.acog.org/-/media/Districts/District-ll/Public/PDFs/ACOGOpioidUseReadinessRecognitionPreventionFINAL.pdf?dmc=1
 &ts=20180412T2013551033. Accessed April 29, 2018.
- American College of Obstetricians and Gynecologists. Immediate postpartum long- acting reversible contraception. Committee Opinion no. 670. Obstet Gynecol 2016;128:e32-7.
- American College of Obstetricians and Gynecologists. Opioid use and opioid use disorder in pregnancy. Committee Opinion no. 711. Obstet Gynecol 2017;130:e81-94.
- American Society of Addiction Medicine. The ASAM Buprenorphine Course Slides. Accessed October 20, 2017.
- Caritis, SN, Bastian, JR, Hongfei, Z et al. An evidence-based recommendation to increase the dosing frequency of buprenorphine during pregnancy. Am J Obstet Gynecol. 2017; 217: 459e1-6.
- Klaman SL, Isaacs K, et al. Treating women who are pregnant and parenting for opioid use disorder and the concurrent care of their infants and children: Literature review to support national guidance. J Addict Med 2017;11(3);178-190. doi: 10.1097/ADM.000000000000308
- Krans EE, Patrick SW. Opioid use disorder in pregnancy. Obstet Gynecol 2016;128:4-10d
- NNEPQIN. Toolkit for the perinatal care of women with opioid use disorders. Available at: http://www.nnepqin.org/wp-content/uploads/2017/08/ToolkitOUD_Complete_Toolkit.pdf. Accessed January 13, 2018.
- Jones EJ, Deppen K, Leopold A, et al. Clinical care for opioid-using pregnant and postpartum women: the role of obstetric providers. Am J Obstet Gynecol 2014;301-310.
- McCance-Katz E, Sullivan L. Drug interactions of clinical importance among the opioids, methadone and buprenorphine, and other frequently prescribe medication: A review. Am J Addict.2010;19(1):4-16. Doi: 10.1111/j.1521-0391.2009.00005.x
- Maternal Opiate Medical Support. Decision trees for care of opiate dependent-women. Available at: http://momsohio.org/sites/momsohio/files/2018-12/MOMS%20Decision%20Tree F4 6-27-16.pdf. Accessed April 8, 2018.
- Reddy UM, Davis JM, Ren Z, et al. Opioid use in pregnancy, neonatal abstinence syndrome, and Childhood Outcomes. Obstet Gynecol 2017;130:10-28. doi: 10.1097/AOG.000000000002054
- Substance Abuse and Mental Health Services Administration. Clinical Guidance for Treating Pregnant and Parenting Women With Opioid Use Disorder and Their Infants. HHS Publication No. (SMA) 18-5054. Rockville, MD: Substance Abuse and Mental Health Services Administration, 2018. Available at: https://store.samhsa.gov/product/Clinical-Guidance-for-Treating-Pregnant-and-Parenting-Women-With-Opioid-Use-Disorder-and-Their-Infants/SMA18-5054. Accessed February 7, 2018
- Substance Abuse and Mental Health Services Administration. Opioid overdose toolkit. Available at: https://store.samhsa.gov/sites/default/files/d7/priv/sma18-4742.pdf. Accessed April 29, 2018.
- The Snuggle ME Guidelines: Tools for caring for women with addiction and their babies, Embracing drug affected babies and their families in the first year of life to improve medical care and outcomes Maine. Maine for Disease Control, Department of Health and Human Services. Available at: http://www.maine.gov/dhhs/SnuggleME/documents/SnuggleME-2018-GuidelinesFINAL.pdf. Accessed April 6, 2018.
- The Texas Department of State Health Services. The mommies toolkit: Improving outcomes for families impacted by neonatal abstinence syndrome. Available at: www.dshs.texas.gov/sa/NAS/Mommies_Toolkit.pdf. Accessed April 29, 2018.
- Washington State Department of Health. Substance use disorders during pregnancy: Guidelines for screening & management rev 2016. Available at: https://here.doh.wa.gov/portals/14/materials/950-135-PregSubs-en-L.pdf. Accessed April 18, 2017.
- Wright TE, Terplan M, Ondersma SJ, et al. The role of screening, brief intervention, and referral to treatment in the perinatal period. Am J Obstet Gynecol 2016;215:539-47.
- Zhou L. Postpartum Pain Management. Lecture presented: Ohio Opiate Project Echo; April 13, 2018.

- Neonatal Abstinence Syndrome
- Choo RE, Huestis MA, Schroeder JR, Shin AS, Jones HE. Neonatal abstinence syndrome in methadone-exposed infants is altered by level of prenatal tobacco exposure. Drug and alcohol dependence. 2004 Sep 6;75(3):253-60.
- Desai RJ, Huybrechts KF, Hernandez-Diaz S, Mogun H, Patorno E, Kaltenbach K, Kerzner LS, Bateman BT. Exposure to prescription opioid analgesics in utero and risk of neonatal abstinence syndrome: population based cohort study. bmj. 2015 May 14;350:h2102.
- Finnegan, L, Connaughton, J, Kron, R, Emich, J. Neonatal abstinence syndrome: assessment and management. Addct. Disorders 1975; 2; 1-2: 141-58.
- Grossman, M, Berkwitt, A, Osborn, R, Xu, Y, Esserman, D, Shapiro, E, Bizzarro, M. An initiative to improve the quality of care of infants with Neonatal Abstinence Syndrome. J Pediatrics 2017 139; 6: e1-8
- Holmes AV, Atwood EC, Whalen B, et al. Rooming-In to Treat Neonatal Abstinence Syndrome: Improved Family-Centered Care at Lower Cost. Pediatrics, 2016; 137(6).
- Howard MB, Schiff MD, Penwill N, et al. Impact of Parental Presence at Infants' Bedside on
- Kaltenbach K, Holbrook AM, Coyle MG, Heil SH, Salisbury AL, Stine SM, Martin PR, Jones HE. Predicting treatment for neonatal abstinence syndrome in infants born to women maintained on opioid agonist medication. Addiction. 2012 Nov;107:45-52.
- Kocherlakota, P. Neonatal Abstinence Syndrome. Pediatrics 2014; 134; 2. Accessed from http://pediatrics.aappublications.org/content/134/2/e547
- MacMacMillan KDL, Rendon CP, Verma K, Riblet N, Washer DB, Volpe Holmes A. Association of rooming-in with outcomes for neonatal abstinence syndrome: a systematic review and metaanalysis. JAMA Pediatr 2018; 172: 345-351.
- Neonatal Abstinence Syndrome. Hosp Pediatr, 2017; 7(2): 63-69.
- Patrick, S, Schumacher, R, Horbar, J et al. Improving care for Neonatal Abstinence Syndrome.
 Pediatrics 2016; 137; 5. Accessed from http://pediatrics.aappublications.org/content/early/2016/04/13/peds.2015-3835
- Seligman NS, Salva N, Hayes EJ, Dysart KC, Pequignot EC, Baxter JK. Predicting length of treatment for neonatal abstinence syndrome in methadone-exposed neonates. American journal of obstetrics and gynecology. 2008 Oct 1;199(4):396-e1.

<u>Postpartum</u>

- American College of Obstetricians and Gynecologists. Opioid use and opioid use disorder in pregnancy. Committee Opinion no. 711. Obstet Gynecol 2017;130:e81-94.
- American College of Obstetricians and Gynecologists. Optimizing postpartum care. Committee Opinion no. 736. Obstet Gynecol 2018.
- Klaman SL, Isaacs K, et al. Treating women who are pregnant and parenting for opioid use disorder and the concurrent care of their infants and children: Literature review to support national guidance. J Addict Med 2017;11(3);178-190. doi: 10.1097/ADM.000000000000308
- Reddy UM, Davis JM, Ren Z, et al. Opioid use in pregnancy, neonatal abstinence syndrome, and Childhood Outcomes. Obstet Gynecol 2017;130:10-28. doi: 10.1097/AOG.000000000002054
- Substance Abuse and Mental Health Services Administration. Clinical Guidance for Treating Pregnant and Parenting Women With Opioid Use Disorder and Their Infants. HHS Publication No. (SMA) 18-5054. Rockville, MD: Substance Abuse and Mental Health Services Administration, 2018. Available at: https://store.samhsa.gov/shin/content/SMA18-5054/SMA18-5054.pdf. Accessed February 7, 2018
- The Snuggle ME Guidelines: Tools for caring for women with addiction and their babies, Embracing drug affected babies and their families in the first year of life to improve medical care and outcomes Maine. Maine for Disease Control, Department of Health and Human Services. Available at: http://www.maine.gov/dhhs/SnuggleME/documents/SnuggleME-2018-GuidelinesFINAL.pdf. Accessed April 6, 2018.

Planned Parenthood

• One Key Question®- https://store.samhsa.gov/product/Clinical-Guidance-for-Treating-Pregnant-and-Parenting-Women-With-Opioid-Use-Disorder-and-Their-Infants/SMA18-5054.

- Main, M. (2016). One Key Question: Would You Like to Become Pregnant in the Next Year?
 Northwest Bulletin: Family and Child Health, 30. Center of Excellence in Maternal and Child Public.
 Retrieved from https://depts.washington.edu/nwbfch/archives/one-key-question-would-you-become-pregnant-next-year.
- Delaware Health and Social Services- Division of Public Health. Adult Life Plan Brochure. Retrieved from http://dhss.delaware.gov/dhss/dph/chca/dphfpservices1c.html.
- U.S. Department of Health and Human Services: Office of Population Health. Preconception Health and Reproductive Life Plan. https://www.hhs.gov/opa/title-x-family-planning/preventive-services/preconception-health-and-reproductive-life-plan/index.html.